International Astronomical Union

Standards of Fundamental Astronomy

SOFA Tools for Earth Attitude

Software version 18 Document revision 1.7

Version for C programming language

http://www.iausofa.org

 $2023 {\rm \ May\ } 31$

MEMBERS OF THE IAU SOFA BOARD (2023)

John Bangert	United States Naval Observatory (retired)
Steven Bell	His Majesty's Nautical Almanac Office
Nicole Capitaine	Paris Observatory
Maria Davis	United States Naval Observatory (IERS)
Mickaël Gastineau	Paris Observatory, IMCCE
Catherine Hohenkerk	His Majesty's Nautical Almanac Office (chair, retired)
Li Jinling	Shanghai Astronomical Observatory
Zinovy Malkin	Pulkovo Observatory, St Petersburg
Jeffrey Percival	University of Wisconsin
Wendy Puatua	United States Naval Observatory
Scott Ransom	National Radio Astronomy Observatory
Nick Stamatakos	United States Naval Observatory
Patrick Wallace	RAL Space (retired)
Toni Wilmot	His Majesty's Nautical Almanac Office

Past Members

Wim Brouw	1
Mark Calabretta	1
William Folkner	e
Anne-Marie Gontier]
George Hobbs	
George Kaplan	1
Brian Luzum	1
Dennis McCarthy	1
Skip Newhall	•
Jin Wen-Jing	S

University of Groningen Australia Telescope National Facility Jet Propulsion Laboratory Paris Observatory Australia Telescope National Facility United States Naval Observatory United States Naval Observatory United States Naval Observatory Jet Propulsion Laboratory Shanghai Observatory

© Copyright 2013-23 International Astronomical Union. All Rights Reserved. Reproduction, adaptation, or translation without prior written permission is prohibited, except as allowed under the copyright laws.

Contents

1	INT	FRODUCTION	1
	1.1	The SOFA software	1
	1.2	Quick start	1
	1.3	Abbreviations	1
2	CE	LESTIAL COORDINATES	3
	2.1	Stellar directions	3
	2.2	Precession-nutation	3
	2.3	Evolution of celestial reference systems	4
	2.4	The IAU 2000 changes	7
	2.5	Frame bias	7
	2.6	CIO and TIO	8
	2.7	Equation of the origins	8
	2.8	Equinox versus CIO	8
	2.9	The celestial to terrestrial transformation	9
3	SO	FA EARTH ATTITUDE MODELS	10
	3.1	Classical precession	10
	3.2	Classical nutation	11
	3.3	The CIP X, Y	11
	3.4	The CIO locator, s	12
	3.5	Polar motion	12
	3.6	Earth rotation	12
	3.7	Fundamental arguments	14
	3.8	Supporting functions	14
4	CU	RRENT MODELS	15
	4.1	Canonical basis	15
	4.2	SOFA functions	16
5	EX.	AMPLES	17
	5.1	Preliminaries	18
	5.2	IAU 1976/1980/1982/1994, equinox based	19
	5.3	IAU 2000A, CIO based, using classical angles	21
	5.4	IAU 2000A, equinox based, using classical angles	22
	5.5	IAU 2006/2000A, CIO based, using classical angles	24
	5.6	IAU 2006/2000A, CIO based, using X, Y series $\ldots \ldots \ldots \ldots \ldots \ldots \ldots$	25
6	FU	RTHER READING	27
7	LO	NG TERM PRECESSION	29
8	FU	NCTION SPECIFICATIONS	30
	iauA	Anp	30
	iauE	-	31
	iauE	Зр00	32
	iauE	3p06	33

iauBpn2xy .			 																			 34
iauC2i00a .																						35
iauC2i00b .			 																			 37
iauC2ibpn .																						39
iauC2t00a .																						41
iauC2t00b .																						43
iauC2t06a .																						44
iauC2tcio .																						46
iauC2teqx .																						47
*																						48
iauC2tyce .																						50
iauCal2jd .																						52
iauCr																						53
iauDat																						54
iauEe00																						56
																						57
																						58
	• • •																					$50 \\ 59$
iauEect00 .																						- 59 - 60
																						60 62
																						63
iauEqeq94 .																						64
iauEra00																						65
																						66
iauFae03																						67
iauFaf03																						68
iauFaju03 .																						69
iauFal03																						70
-																						71
																						72
iauFame03.																						73
																					•	 74
																					•	 75
iauFapa03 .		• •	 •••	 •	•••	•	• •		• •	•	 •	• •	•	• •	•	•	 •	•	•	 •	•	 76
iauFasa03 .			 	 -		-		-		-			-		-	-		-			-	 77
iauFaur03 .			 							•	 •				•	•	 •		•			 78
iauFave03 .			 							•	 •				•	•			•			 79
iauFw2m .			 							•	 •				•	•			•			 80
iauFw2xy .			 							•												 82
iauGmst00			 							•												 83
iauGmst06			 							•												 84
iauGmst82			 							•												 85
iauGst 00a $% = 100000000000000000000000000000000000$			 																			 86
$\rm iauGst00b$.			 																			 87
$\mathrm{iauGst06}$			 																			 89
iauGst06a .			 																			 90
iauGst94.			 																			 91
iauIr			 																			 92

CONTENTS

iauLteceq		 			 				 					. 93
iauLtecm		 		 	 				 		 			. 94
iauLteqec		 			 				 					. 95
iauLtp		 		 	 				 		 			. 96
iauLtpb		 			 				 					. 97
iauLtpecl		 		 	 				 		 			. 98
iauLtpequ		 		 	 				 		 			. 99
iauNum00a .		 		 	 				 		 			. 100
iauNum00b .		 		 	 				 		 			. 101
iauNum06a .		 		 	 				 		 			. 102
iauNumat		 		 	 				 		 			. 103
iauNut00a		 		 	 				 		 			. 104
iauNut00b		 		 	 				 		 			. 107
iauNut06a		 		 	 				 		 			. 109
iauNutm80 .														
iauObl06		 			 				 		 			. 113
														. 122
iauPn00														
iauPn06														
iauPnm80 iauPom00														
	••••													
iauPrec76														
$auRx \dots$														
auRxp														
auRxr														
iauRy														
iauRz														
iauS00														
iauS06														
	• • •													
*														
iauTr		 		 	 				 		 			. 155

APPENDIX	161
iauXys06a	
iauXys00b	
iauXys00a	
iauXy06	

9 APPENDIX

1 INTRODUCTION

1.1 The SOFA software

SOFA stands for *Standards of Fundamental Astronomy*. The SOFA software is a collection of Fortran 77 and ANSI C subprograms that implement official IAU algorithms for fundamental-astronomy computations. At the present time the SOFA software comprises 192 astronomy functions supported by 55 utility (mainly vector/matrix) functions.

The basic documentation for the SOFA collection is terse, consisting of (i) detailed preamble comments in the individual functions and (ii) classified and alphabetic lists of the function calls. For an important subset of the SOFA functions, namely those concerned with the Earth's orientation and rotation, the present document supplements the basic documentation with descriptive material and cookbook examples.

1.2 Quick start

Expert readers may wish to start with *Examples*, Section 5. Anyone already familiar with the elementary concepts can safely omit the introductory material in Section 2. Those interested in only the latest models can also omit Section 3, which has a large historical component, and start with *Current Models*, Section 4.

1.3 Abbreviations

BCRS	Barycentric Celestial Reference System
CIO	Celestial Intermediate Origin
CIP	Celestial Intermediate Pole
CIRS	Celestial Intermediate Reference System
\mathbf{EE}	equation of the equinoxes
EMB	Earth-Moon barycenter
EO	equation of the origins
FK4	fourth fundamental catalog
FK5	fifth fundamental catalog
GCRS	Geocentric Celestial Reference System
GMST	Greenwich mean sidereal time
GST	Greenwich (apparent) sidereal time
IAU	International Astronomical Union
ICRS	International Celestial Reference System
IERS	International Earth rotation and reference systems service
ITRS	International Terrestrial Reference System
J2000.0	2000 January 1.5 (in some specified time scale)
NPB	nutation, precession and frame bias
SOFA	Standards of Fundamental Astronomy
ST	sidereal time

1 INTRODUCTION

TIO	Terrestrial Intermediate Origin
TIRS	Terrestrial Intermediate Reference System
TT	Terrestrial Time
UT	Universal Time UT1
UTC	Coordinated Universal Time
VLBI	very long baseline interferometry

2 CELESTIAL COORDINATES

2.1 Stellar directions

Specifying the geometric or apparent direction to a star (or some other body) involves a number of factors: what type of coordinates, the reference triad (the choice of pole and longitude zero), what sort of direction, where the observer is located. Key parts of the SOFA software concentrate on the first and second of these, providing definitive implementations of IAU models for precession-nutation and Earth rotation, supported by tools for manipulating spherical and vector coordinates. SOFA additionally provides a practical level of support for gravitational deflection, aberration, diurnal parallax, refraction and so on – see the *SOFA Astrometry Tools* cookbook.

SOFA's transformation capabilities include not only the latest and most accurate methods but also a selection of former standards. Figures 1 and 2 show how some of the systems of celestial coordinates are related, to one another and to the direction in which a celestial source actually appears in the sky. Figure 1 is for the classical system of *mean places*, found in star catalogs and papers prior to the introduction of the International Celestial Reference System (ICRS); Figure 2 begins with ICRS coordinates and represents modern practices. At the bottom of each Figure is the *observed* [Az, El], where a perfect theodolite would be pointed to see the source; and in the bodies of the two diagrams are the intermediate processing steps and coordinate systems.

To help understand these diagrams, and the supporting SOFA functions, we will review the coordinate systems involved, the astronomical phenomena that affect them and the different ways in which celestial coordinates can be managed.

2.2 Precession-nutation

We recall that the familiar right ascension and declination, $[\alpha, \delta]$, are the names of the longitude and latitude coordinates in a spherical polar system based on the Earth's axis of rotation. The (classical) zero point of α is the intersection of the celestial equator and the ecliptic (the apparent path of the Sun through the year) where the Sun moves into the northern hemisphere. This point is called the *first point of Aries*, or the equinox. This simple picture is complicated by the influence on the Earth's orbit and orientation of the gravitational fields of the solar-system bodies: as a result of these influences neither the equator nor the ecliptic is fixed with respect to the distant background, and consequently a star's $[\alpha, \delta]$ coordinates are constantly changing.

The slow and large-scale effects are classically referred to as *precession*.

The phenomenon is further divided into *precession of the equator* and *precession of the ecliptic*, corresponding with the classical terms "luni-solar precession" which comes from from the motion of the equator, and "planetary precession" which comes from the motion of the ecliptic.

The precession of the equator is caused by the torque exerted on the distorted and spinning Earth by tidal forces from the Moon (mainly) and Sun, with tiny additional contributions from the planets. The result is that the Earth's rotation axis sweeps out a cone centered on the ecliptic pole, completing one revolution in about 26,000 years.

The precession of the ecliptic is caused by the influence on the Earth's orbital motion of the tidal forces from the planets. The effect is a slow (0.5 per year) secular rotation of the ecliptic about a slowly-moving diameter.

The ever-changing gravity gradient in which the Earth is immersed leads to a precessional motion that is itself constantly varying. However, the main 26,000-year component is on such a grand scale that it dwarfs the remaining terms, the biggest of which has an amplitude of only 11" and a period of about 18.6 years. This difference of scale makes it convenient to treat these two components of the motion separately, the smaller part being called *nutation*. Thus precession and nutation are simply different frequency components of a single physical phenomenon.

The models for precession-nutation come from a combination of observation and theory, and are subject to continuous refinement. In recent decades, nutation models in particular have become quite elaborate; the IAU 1980 nutation model provided by the SOFA function iauNut80 comprises only 106 terms in each of ψ (longitude) and ϵ (obliquity), from 100 μ as upwards in amplitude whereas the IAU 2000A nutation model, implemented in the function iauNut00a, requires 1365 terms, some as small as 0.1 μ as.

2.3 Evolution of celestial reference systems

Classical text-books use reference systems that are based on the celestial equator and the ecliptic, with the equinox as the zero point for right ascension. This simple geometrical picture is familiar, comfortable and works well for ordinary low-precision applications such as describing astronomical phenomena. However, when applied to more precise problems, complications arise. The Earth's pole (and hence equator) is in constant motion because of precession, nutation and polar motion; the ecliptic is a somewhat ill-defined concept and is itself constantly changing because of planetary perturbations. Using these moving planes in high-precision applications such as VLBI or pulsar timing became extremely complicated, and by the end of the 20th century the recommended procedures had changed:

1. The International Celestial Reference System was introduced, fixing the coordinate triad with reference to very distant objects. Although ICRS coordinates are close to FK5 J2000.0 mean places, this alignment was made merely for convenience, providing a degree of continuity. The ICRS is completely independent of the rotation and motion of the Earth: a given star has ICRS coordinates that are essentially fixed, changing only as a consequence of the star's own motion through space. In addition to the ICRS itself, new barycentric (BCRS) and geocentric (GCRS) celestial reference systems were introduced, to describe the relationship between different choices of space-time coordinates. These different systems are intimately related to the changing apparent direction of the light ray from the star as seen by different observers. As can be seen from Figure 2, BCRS coordinates apply to the star as seen by a terrestrial observer is affected by parallax, light deflection by the Sun (and planets) and aberration, the result being expressed in GCRS coordinates. In effect, ICRS, BCRS and GCRS share the same orientation, and it is only once precession-nutation is considered that axes with a different orientation arise.

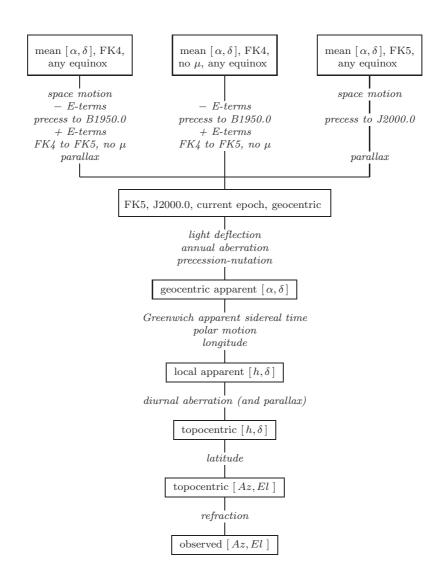


Figure 1: Relationship between celestial coordinates, pre-ICRS

Prior to the introduction of the International Celestial Reference System, star positions were published or cataloged using one of the mean $[\alpha, \delta]$ systems shown at the top, each with its own specific precession and aberration models. The "FK4" systems, not at present supported by SOFA, were used before 1984 and were usually equinox B1950.0. The "FK5" system, equinox J2000.0 (to which the ICRS is nominally aligned), then took over. The figure relates a star's mean $[\alpha, \delta]$ to the actual line-of-sight to the star.

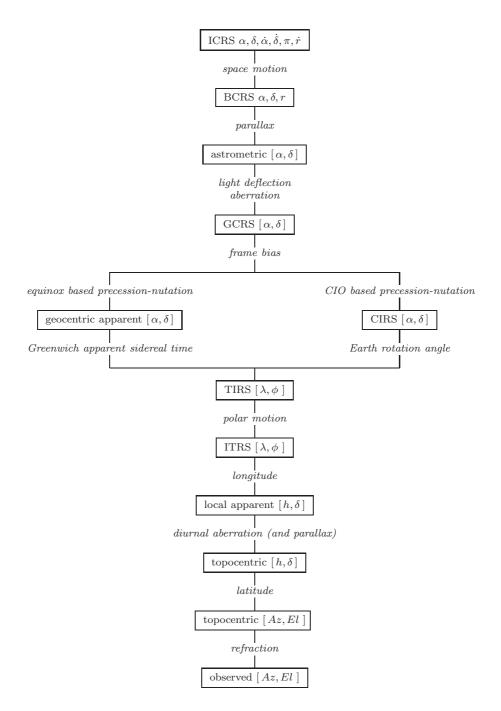


Figure 2: Relationship between celestial coordinates, post-IAU-2000

Since the introduction of the ICRS, the moving equator and ecliptic no longer provide the basis of highprecision astrometry, and mean places have fallen out of use. ICRS was nominally aligned to J2000.0 mean, with a residual *frame bias* of about 23 mas that can be ignored for many applications. In addition, a new zero-point for right ascension of date, the CIO, has replaced the equinox, breaking the final link with the ecliptic as far as the user is concerned. The figure relates a star's ICRS [α, δ] to the actual line-of-sight to the star. The right-hand branch shows the modern CIO/ERA method of reckoning the Earth rotation; the classical equinox/GST method, shown in the left-hand branch, remains an option for supporting older applications.

2.4 The IAU 2000 changes

- 2. The ecliptic was retired as a reference plane for high-precision work. One difficulty had been a certain degree of confusion about exactly what "ecliptic" meant. Classically, the basis was the geometric path of the Sun as seen from the Earth-Moon barycenter, but it had become more usual instead to start from the EMB orbital angular momentum vector. It turns out these give the same result only if the orbital angular momentum vector is referred to the moving ecliptic itself; the angular momentum vector in inertial space leads to a slightly different plane, moving the equinox by about 0″.1. Other difficulties with the ecliptic included exactly how to average out the orbital perturbations, uncertainty about whether the plane should go through the Sun or the solar-system barycenter, and so on.
- 3. Greenwich sidereal time (GST), which is a complicated function of both Earth rotation (UT1) and time (not quite the same thing), was replaced by *Earth rotation angle* (ERA), which is a straightforward linear transformation of UT1 alone and which represents the Earth's rotation in inertial space.
- 4. The corollary of the change from GST to ERA is that the zero point of apparent right ascension has changed. The new α zero-point is called the *celestial intermediate origin* (CIO). The CIO, a *non-rotating origin*, is kinematically, not geometrically, defined, with the result that it is impossible to draw a diagram that explains where the CIO is on a given date. However, the concept is easy to grasp: the CIO is simply a point on the equator that moves as little as possible. It necessarily bobs north and south as the equator of date moves, but does not move along the equator; from moment to moment its motion is always at right-angles to the equator. For epoch 2000.0 the CIO was placed close to GCRS right ascension zero, and throughout the 20th and 21st centuries it remains within 0".1 of that alignment.

2.4 The IAU 2000 changes

The switch from equinox/GST to CIO/ERA, introduced by the IAU in 2000 in order to bring about a clean separation between Earth rotation and precession-nutation, will take some years to come into wide use. Although recent textbooks have embraced the ICRS, all but a handful pre-date the introduction of the CIO, making it difficult to teach the new methods – even though they are in many ways simpler, with less to go wrong. There is in any case little incentive now that astronomers no longer need to prepare apparent places for their observing runs, a chore left to the telescope control computer. Furthermore, the latest and most precise precession-nutation and Earth rotation theories can be presented using either framework, with equal accuracy and with hardly any difference in the total amount of computation required. Given these factors, and taking into account the large number of equinox/GST based applications that exist, the SOFA policy at present is to support both methods – with the strong recommendation that for all new applications the CIO based methods should be adopted.

2.5 Frame bias

The International Celestial Reference System was nominally oriented to match the J2000.0 dynamical frame. Subsequent observations located the J2000.0 mean pole at ICRS [X, Y]

coordinates $[-0".016617, -0".0068192]^1$, with the J2000.0 mean equinox lying 0".0146 west of the ICRS meridian.

2.6 CIO and TIO

The celestial intermediate origin, CIO, is located using a quantity called s(t), which is the difference between two right ascensions of the same point. The point is the ascending node of the (moving) CIP equator on the (fixed) GCRS equator; the two right ascensions are with respect to the GCRS and the CIP/CIO respectively. The quantity s is defined by an integral that depends on the path of the precessing-nutating CIP, but is normally estimated using a series. The series used in the SOFA functions iauS00 and iauS06 is in fact for s + XY/2, where X and Y are the CIP coordinates of date.

There is an analogous quantity s' that applies to terrestrial coordinates, depends on the history of polar motion, and locates the terrestrial intermediate origin, TIO. It is extremely small, under 0.1 mas even after two centuries. The SOFA function iauSp00 implements a standard model.

2.7 Equation of the origins

The equation of the origins (EO) is a useful quantity that captures the essential difference between the old and the new systems. In applications that need to support both the old, equinox based, and new, CIO based, systems, it will usually be found best to base the application on CIO/ERA and to use the EO when dealing with sidereal time and equinox based right ascensions.

The expression for calculating hour angle is the same in either the old or new system:

$$h = \theta - \alpha.$$

where θ is now Earth rotation angle but was formerly Greenwich apparent sidereal time, and α is referred to the celestial intermediate origin but was formerly referred to the true equinox of date. The difference ERA–GST, or equivalently the distance from the equinox to the CIO, is called the "equation of the origins" (EO). The EO is dominated by the precession in right ascension, causing it to change by about 46" per year, but includes also the nutation in right ascension (otherwise known as the equation of the equinoxes) and a number of small correction terms.

2.8 Equinox versus CIO

Although in the classical picture precession-nutation is thought of as affecting both the equator and the equinox, the latter aspect is nothing more than a geometrical consequence of the chosen coordinate system. The essence of precession-nutation is that it is all about the motion of the Earth's pole (and hence the equator), and in the post-IAU-2000 CIO based approach it is both

¹When components of a unit vector are quoted in angular measure this should be taken to mean the radian equivalent.

2.9 The celestial to terrestrial transformation

normal and sufficient to specify the instantaneous pole, which is called the *celestial intermediate* pole (CIP), simply as [X, Y], the first two components of the CIP's GCRS unit vector. Indeed, one attraction of the new method is that series for X(t) and Y(t) exist (see the SOFA function iauXy06) that deliver the CIP as a function of time in a particularly straightforward way.

Even so, the ecliptic is never far away. The tidal forces that cause precession-nutation are from bodies that remain near the ecliptic plane, and descriptions of these effects are at their most concise when expressed in ecliptic based coordinates. Hence even in the latest precession theories there is still an ecliptic, and the existing nutation series are with respect to the mean equator and ecliptic of date.

Moreover, the classical precession angles, when used to generate the 3×3 precession matrix, automatically deliver the equinox, whether it is wanted or not. It appears as the top row of the epoch-to-date precession-nutation matrix, which is the unit vector towards the equinox (just as the bottom row is the unit vector towards the pole; the middle row is simply the vector product pole × equinox).

On the face of it, this makes direct use of the classical matrix attractive. Starting with existing precession and nutation models, it delivers traditional equinox based right ascensions without further ado, ready to be used in conjunction with sidereal time. However, there is a hidden danger. Any change in the precession or nutation models requires a corresponding change to the formulation of sidereal time, and it is the SOFA user's responsibility to employ a matching set of precession, nutation and sidereal time models if hour angles are to be calculated reliably. For example, mixing old and new precession-nutation and sidereal time can introduce errors in h at the 0″.05 level.

In the newer SOFA functions, multiple sidereal time formulations are avoided by working internally with respect to the CIO, which is nearly independent of the adopted precession-nutation model. The distance between the CIO and the chosen equinox is the *equation of the origins* (see Section 2.7). The EO can be calculated from any supplied precession-nutation matrix, and if subtracted from the Earth rotation angle automatically yields a Greenwich apparent sidereal time appropriate for use with that particular matrix.

2.9 The celestial to terrestrial transformation

Figure 2 shows how frame bias, precession-nutation, Earth rotation and polar motion form a chain of transformations connecting celestial coordinates (GCRS) to terrestrial coordinates (ITRS). Written out in matrix form, the chain is:

$$\mathbf{v}_{\text{ITRS}} = \mathbf{R}_{\text{PM}} \times \mathbf{R}_{3}(\theta) \times \mathbf{R}_{\text{NPB}} \times \mathbf{v}_{\text{GCRS}}$$
(1)

where:

- \mathbf{v}_{GCRS} and \mathbf{v}_{ITRS} are the same direction with respect to the two reference systems;
- the matrix \mathbf{R}_{NPB} represents the combined effects of frame bias and precession-nutation and defines the orientation of the celestial intermediate pole and a longitude origin;

- $\mathbf{R}_3(\theta)$ is Earth rotation, with θ either ERA or GST depending on whether \mathbf{R}_{NPB} is CIO based or equinox based; and
- the matrix \mathbf{R}_{PM} takes account of polar motion.

The sequence of coordinate systems in Eq. (1) is:

- 1. The Geocentric Celestial Reference System, which is effectively the same orientation as ICRS. The bias+precession+nutation transformation then produces...
- 2. ... either Celestial Intermediate Reference System coordinates, if the matrix \mathbf{R}_{NPB} was CIO based, or classical apparent place, if the matrix \mathbf{R}_{NPB} was equinox based. The rotation through either ERA or GST, as appropriate, then gives...
- 3. ... Terrestrial Intermediate Reference System coordinates, which after polar motion has been applied and the small adjustment onto the terrestrial intermediate origin (TIO) has been made gives...
- 4. ... International Terrestrial Reference System coordinates: where on the Earth the star appears to be in the (geographical) zenith, and easily transformed into $[h, \delta]$ for other locations.

3 SOFA EARTH ATTITUDE MODELS

3.1 Classical precession

For equinox based use, SOFA offers a choice of three models for the classical precession:

- The Fricke-Lieske, IAU 1976, "FK5" model. The conventional ζ , z and θ Euler angles are generated by the SOFA function iauPrec76 and the precession matrix by iauPmat76.
- The IAU 2000 model. This is in the form of corrections, due to Mathews, Herring & Buffet, to the IAU 1976 model. The corrections can be obtained by calling iauPr00 (rates) and iauBi00 (position, i.e. frame bias). The complete precession matrix, including frame bias, is available from iauPmat00, while individual frame bias and precession matrices can be obtained with iauBp00.
- The Capitaine et al. IAU 2006 model. The SOFA function iauPfw06 produces the four Fukushima-Williams angles, $\bar{\gamma}$, $\bar{\phi}$, $\bar{\psi}$ and ϵ_A , that automatically include the frame bias. The precession+bias matrix is available from iauPmat06. Another advantage of the Fukushima-Williams parameterization is that the classical nutation angles $\Delta \psi$ and $\Delta \epsilon$ can be added directly to the final two angles, $\bar{\psi}$ and ϵ_A , if the desired end product is the complete nutation+precession+bias matrix.

Another aspect of precession is the obliquity of the ecliptic. There are two supported models:

- The IAU 1976 mean obliquity, which can be computed by calling iauOb180. This obliquity also forms the foundation for the IAU 2000A/B precession-nutation.
- The IAU 2006 mean obliquity, iauObl06.

3.2 Classical nutation

3.2 Classical nutation

SOFA provides three nutation models:

- The IAU 1980 model: iauNut80.
- The IAU 2000A model: iauNut00a.
- The IAU 2000B model: iauNut00b.

All three return the classical components of nutation in longitude and obliquity, $\Delta \psi, \Delta \epsilon$, from which a nutation matrix can (if required) be generated by calling *iauNumat*, and from which the equation of the equinoxes (EE), described later, can be found.

The IAU 2000B model is an abridged version of the full 1365-frequency IAU 2000A model. It is a fraction of the size (smaller even than the IAU 1980 model) and achieves 1 mas accuracy throughout 1995-2050.

The best nutation model that is currently available is IAU 2000A. When using this in conjunction with the latest (IAU 2006) precession model it is formally necessary to apply certain small adjustments to the nutation. This IAU-2006-compatible form of the IAU 2000A nutation is available from the function iauNut06a. When using the IAU 2000B nutation these adjustments can be neglected.

If the application requires the nutation in the classical matrix form, it can be generated in a single call by using iauNutm80, iauNum00a, iauNum00b or iauNum06a for the IAU 1980, IAU 2000A, IAU 2000B or IAU 2006/2000A variants respectively.

3.3 The CIP X, Y

SOFA offers six functions for obtaining X, Y, the first two coordinates of the CIP unit vector:

- When the bias-precession-nutation matrix is already known, the CIP X, Y can be extracted by calling iauBpn2xy.
- The IAU 2000A X, Y, together with the CIO locator s, can be obtained using iauXys00a.
- For the IAU 2000B model, X, Y and s can be obtained by calling iauXys00b.
- When the bias-precession-nutation is available in the form of Fukushima-Williams angles, the CIP coordinates can be computed with iauFw2xy.
- In the case of the IAU 2006/2000A model, SOFA provides a function iauXy06 that computes X and Y directly from series. This formulation is distinct from the other SOFA IAU 2006/2000A functions but agrees at the 1μ as level.

3.4 The CIO locator, s

Although direct series for s exist, a more concise result is obtained if the quantity modeled is not s itself but s + XY/2, where X, Y are the CIP coordinates. SOFA provides three functions for s in the IAU 2000 system...

- The function iauS00a calculates s, first evaluating the IAU 2000A bias-precession-nutation to obtain the CIP coordinates X and Y.
- The function iauS00b does the same but using the IAU 2000B model.
- Where X and Y are already known, it is computationally more efficient to call the function iauS00.

... and two functions for s in the IAU 2006/2000A system:

- The function iauS06a calculates s, first evaluating the IAU 2006/2000A bias-precessionnutation to obtain the CIP coordinates X and Y.
- Where X and Y are already known (for example from iauXy06), it is computationally more efficient to call the function iauS06.

3.5 Polar motion

The polar motion matrix, $\mathbf{R}_{\rm PM}$ in Eq. (1) depends on IERS tabulations of the pole coordinates $x_{\rm p}, y_{\rm p}$. The SOFA function iauPom00 uses these pole coordinates, together with the TIO locator s' to construct the $\mathbf{R}_{\rm PM}$ matrix. A conventional estimate of s' is provided by the function iauSp00. Prior to the introduction of the IAU 2000 procedures s' was neglected.

3.6 Earth rotation

In Eq. 1, the angle θ is either Greenwich apparent sidereal time (if \mathbf{R}_{NPB} is equinox based) or Earth rotation angle (if \mathbf{R}_{NPB} is CIO based). SOFA includes functions to calculate both.

Support for classical sidereal time accounts for a total of 14 SOFA functions. The large number is because:

• Sidereal time includes a precession-nutation component as well as the main Earth rotation component. Consequently, each new precession-nutation model requires its own matching sidereal time model.

3.6 Earth rotation

• Sidereal time has several component parts. The ST that is θ in the expression:

 $h_{\text{Greenwich}} = \theta - \alpha_{\text{apparent}}$

is *apparent* sidereal time and comprises:

 $\theta = \text{GMST} + \text{EE}$

where EE is the equation of the equinoxes. The classical equation of the equinoxes is $\Delta \psi \cos \epsilon$, where $\Delta \psi$ is the nutation in longitude and ϵ is the obliquity, but from 1994 small periodic corrections called the *complementary terms* have been added.

SOFA provides three generations of IAU GMST models:

- iauGmst82 computes the IAU 1982 GMST, consistent with the IAU 1976 precession.
- iauGmst00 computes the GMST consistent with the precession part of IAU 2000A.
- \bullet iauGmst06 computes the GMST consistent with the IAU 2006 precession.

Five SOFA functions deliver the equation of the equinoxes:

- iauEqeq94 computes the IAU 1994 EE.
- iauEe00a computes the IAU 2000A EE.
- iauEe00b computes the IAU 2000B EE.
- Where $\Delta \psi$ and ϵ are already available, iauEe00 can be called, producing the IAU 2000 EE.
- iauEe06a computes the IAU 2006/2000A EE.

The SOFA function iauEect00 computes the value of the EE complementary terms for the IAU 2000 case. No corresponding IAU 2000/2000A function exists; should the quantity be needed, it can be computed by subtracting $\Delta\psi\cos\epsilon$ from the EE, the latter obtained by calling iauEe06a.

Finally, SOFA functions are provided for calculating five generations of Greenwich apparent sidereal time:

- iauGst94 computes the IAU 1994 GST.
- iauGst00a computes the IAU 2000A GST.
- iauGst00b computes the IAU 2000B GST.
- iauGst06 computes the GST starting from the NPB matrix. Although the function uses the IAU 2006/2000A series for s + XY/2 (hence its "06" suffix), it is otherwise independent of the precession-nutation model and can in practice be used with any equinox based NPB matrix.

• iauGst06a computes the IAU 2006/2000A GST.

Working with respect to the CIO rather than the equinox sweeps away sidereal time's complexities and opportunities for error. The Earth rotation angle, the CIO based counterpart of GST, is simply a conventional linear transformation of UT1, and only one SOFA function is needed:

• iauEra00: Earth rotation angle.

3.7 Fundamental arguments

The models for nutation, the CIO locator s and the CIP X, Y are all functions of *fundamental arguments*, angles which themselves are functions of time. SOFA functions implement the IERS 2003 expressions for 14 such angles:

iauFal03	Delaunay variable l
iauFalp03	Delaunay variable l'
iauFaf03	Delaunay variable F
iauFad03	Delaunay variable D
iauFaom03	Delaunay variable Ω
iauFame03	mean longitude of Mercury
iauFave03	mean longitude of Venus
iauFae03	mean longitude of Earth
iauFama03	mean longitude of Mars
iauFaju03	mean longitude of Jupiter
iauFasa03	mean longitude of Saturn
iauFaur03	mean longitude of Uranus
iauFane03	mean longitude of Neptune
iauFapa03	general accumulated precession in longitude

In a few cases the published models use slightly different expressions for one or two of the fundamental arguments, and where this occurs the SOFA function uses the published expression rather than the standard version.

3.8 Supporting functions

The successive generations of precession-nutation models are supported by SOFA functions that generate the various matrices from a variety of starting points.

The IAU 1976/1980 models are used by iauPnm80.

The IAU 2000A/B models are used by iauC2i00a, iauC2i00b, iauC2ibpn, iauC2t00a, iauC2t00b, iauC2tpe, iauC2txy, iauPn00, iauPn00a, iauPn00b, iauPnm00a and iauPnm00b.

SOFA support for the current generation of models, based on the IAU 2006/2000A precessionnutation, is described in more detail in the next Section.

14

4 CURRENT MODELS

The latest models supported by SOFA are based on the IAU 2006 precession, the IERS 2003 polar motion and the IAU 2000 nutation and Earth rotation. With one exception (iauXy06), all the SOFA functions rest upon a non-redundant set of models, guaranteeing self consistency: the same quantity computed via different sequences of SOFA calls should not vary apart from rounding errors.

4.1 Canonical basis

The models that form the *primary canonical basis* for the latest SOFA functions, supporting both CIO based and equinox based applications, are as follows:

- The IAU 2006 precession model, in the Fukushima-Williams four angle parameterization.
- The IAU 2000A nutation model.
- The IAU 2006 adjustments to the IAU 2000A nutation model.
- The IAU 2006 model for the quantity s + XY/2, which locates the celestial intermediate origin on the CIP equator.
- The IAU 2000 model for the quantity s', which locates the terrestrial intermediate origin on the CIP equator.
- The IAU 2000 expression for ERA(UT1).
- A GMST model consistent with IAU 2006.

The derived products are:

- Precession-nutation matrices, for transforming between GCRS and apparent place (either CIO based or equinox based).
- CIP coordinates X, Y.
- Equation of the origins, EO = ERA GST.
- Greenwich (apparent) sidereal time, GST.
- Equation of the equinoxes, EE = GST GMST.

An alternative canonical basis for the CIO based products is:

- Direct series for the IAU 2006/2000A CIP X, Y.
- The IAU 2006/2000A model for s + XY/2.

- The IAU 2000 model for s'.
- The IAU 2000 expression for ERA(UT1).

To support equinox based applications the following additional models are required:

- The first two Fukushima-Williams angles, namely $\bar{\gamma}$ and $\bar{\phi}$.
- A GMST model consistent with IAU 2006.

The angles based and series based approaches agree to of order $1 \mu as$; anyone attempting to mix the two techniques in a single application should not be surprised when discrepancies of this size appear. See Wallace, P.T. & Capitaine, N., *Precession-nutation procedures consistent with IAU 2006 resolutions*, Astronomy & Astrophysics, **459**, 981-985, 2006 for further details of the two methods.

4.2 SOFA functions

With the exception of iauXy06, which computes CIP X, Y directly by series, and iauP06e, which calculates all the equinox based IAU 2006 precession angles, all of the SOFA functions whose names contain "06" stem from the primary canonical basis set out at the start of Section 4. Hence the remainder of the present Section applies to the primary canonical basis rather than the alternative X, Y series starting point. Also, with the partial exception of the low-level functions iauPn06, iauPn06a and iauBp06, which keep frame bias and precession separate, everything refers to the GCRS pole rather than the dynamical pole.

For any given date, the complete matrix \mathbf{R}_{NPB} in Eq. (1) can be obtained by calling the function iauC2i06a, for the CIO based version, or iauPnm06a, for the equinox based version.

At a lower level, the function iauPfw06 returns the Fukushima-Williams precession angles themselves (with frame bias included), while iauNut06a obtains the nutation components. Once these nutation components have been added to the appropriate two precession angles, the equinox based \mathbf{R}_{NPB} matrix can be generated by calling iauFw2m. Alternatively, the CIP X, Y coordinates can be obtained by calling iauFw2xy, the CIO locator s computed using the function iaus06a, and the CIO based \mathbf{R}_{NPB} matrix formed using iauC2ixys. This latter route provides an opportunity to introduce corrections to X, Y, as published by the IERS. The resulting matrix transforms from GCRS to CIRS; its transpose, available by calling iauTr, performs the inverse transformation, i.e. CIRS to GCRS.

To support older applications that use the Euler angles ζ, z, θ to construct the precession matrix, the function iauPb06 is provided. The starting point is the Fukushima-Williams angles, so that the ζ, z, θ returned by iauPb06 are consistent with the primary canonical basis, and include frame bias.

Earth rotation angle, from which $\mathbf{R}_3(\theta)$ in the CIO based form of Expression (1) can be applied, is available using *iauEra00*, which is a function of UT1 alone. Or, for the case where the equinox

based form of Expression (1) is being used, the requisite Greenwich apparent sidereal time can obtained by calling iauGst06a, a function of time (*i.e.* TT) as well as UT1.

A rotation matrix that performs the complete celestial to terrestrial transformation (i.e. GCRS to ITRS), given the TT, UT1 and polar motion, can be obtained by calling iauC2t06a. Low-level functions iauC2tcio and iauC2teqx (which are in fact identical in form) construct the GCRS to ITRS matrix given an appropriate NPB matrix, a polar motion matrix, and the ERA or GST.

A key component of the GST calculation is the equation of the origins, which can be obtained as a function of time by calling iauEo06a. Alternatively, to obtain the EO corresponding to an independently calculated \mathbf{R}_{NPB} matrix and CIO locator, iauEors can be called. As well as its role in computing GST, the EO is useful when CIRS right ascension is to computed from apparent right ascension or *vice versa*. Should the application require GMST or EE, the former can be computed by calling iauGmst06 and the latter by subtracting GMST from GST.

Section 5.5 demonstrates how to generate the CIO based celestial to terrestrial transformation with the usual angles based method. Section 5.6 does the same but starting from the X, Y series. In both cases IERS CIP corrections and Earth orientation parameters are taken into account.

5 EXAMPLES

Sections 5.1–5.6, below, present a complete C program that computes the GCRS-to-ITRS transformation matrix and various intermediate products, using a number of different approaches and generations of SOFA functions. The code is interspersed with explanatory text and numerical results, but is otherwise compilable as it stands.

Five methods are demonstrated:

- 5.2 IAU 1976/1980/1982/1994 (equinox based)
- 5.3 IAU 2000A, CIO based, using classical angles
- 5.4 IAU 2000A, equinox based, using classical angles
- 5.5 IAU 2006/2000A, CIO based, using classical angles
- 5.6 IAU 2006/2000A, CIO based, using X, Y series

The starting point is as follows:

date & time	2007 April 05, $12^{\rm h} 00^{\rm m} 00^{\rm s}$ 0 UTC
$x_{ m p}$	+0".0349282
$y_{ m p}$	+0.4833163
UT1-UTC	-0.072073685
$d\psi_{1980}$	-0".0550655
$d\epsilon_{1980}$	-0".0063580

dX_{2000}	+0".0001725
dY_{2000}	-0".0002650
dX_{2006}	+0".0001750
dY_{2006}	-0".0002259

The Earth orientation parameters, which are available from the IERS, are corrections to the standard Earth models and come from observation: the polar motion quantities x_p and y_p correct the terrestrial pole, UT1–UTC is the time correction that defines the Earth rotation, and dX_{2000} and dY_{2000} are corrections to the celestial pole with respect to the IAU 2000A model. (n.b. **The above values are purely for illustration** but in fact are fairly close to those for the given date.)

The quantities dX_{2006} and dY_{2006} are adjusted versions of dX_{2000} and dY_{2000} that for the purposes of this demonstration correct the celestial pole with respect to the IAU 2006/2000A model.²

5.1 Preliminaries

The program begins as follows:

```
/* SOFA examples */
#include <sofa.h>
#include <stdio.h>
void pmat ( const char[], double[3][3] );
int main ()
ł
  int iy, im, id, ih, min;
   double sec, xp, yp, dut1,
          ddp80, dde80, dx00, dy00, dx06, dy06,
          utc1, utc2, tai1, tai2, tt1, tt2, ut11, ut12,
          rp[3][3], dp80, de80,
          dpsi, deps, epsa, rn[3][3], rnpb[3][3],
          ee, gst, rc2ti[3][3], rpom[3][3],
          rc2it[3][3], x, y, s,
          rc2i[3][3], era, sp, dp00, de00, rb[3][3],
          rpb[3][3], v1[3], v2[3], ddp00, dde00;
/* UTC. */
```

```
iy = 2007;
```

²The adjustments were computed by calling iauXys00a and iauXys06a for the given date and subtracting the respective X, Y coordinates.

im = 4;

```
id = 5;
  ih = 12;
  min = 0;
  sec = 0.0;
/* Polar motion (arcsec->radians). */
  xp = 0.0349282 * DAS2R;
  yp = 0.4833163 * DAS2R;
/* UT1-UTC (s). */
  dut1 = -0.072073685;
/* Nutation corrections wrt IAU 1976/1980 (mas->radians). */
   ddp80 = -55.0655 * DMAS2R;
   dde80 = -6.3580 * DMAS2R;
/* CIP offsets wrt IAU 2000A (mas->radians). */
  dx00 = 0.1725 * DMAS2R;
  dy00 = -0.2650 * DMAS2R;
/* CIP offsets wrt IAU 2006/2000A (mas->radians). */
   dx06 = 0.1750 * DMAS2R;
  dy06 = -0.2259 * DMAS2R;
/* From UTC get TT and UT1. */
   (void) iauDtf2d ( "utc", iy, im, id, ih, min, sec,& utc1, &utc2 );
   (void) iauUtctai ( utc1, utc2, &tai1, &tai2 );
   (void) iauTaitt ( tai1, tai2, &tt1, &tt2 );
   (void) iauUtcut1 ( utc1, utc2, dut1, &ut11, &ut12 );
```

The resulting TT and UT1 are as follows:

 $\begin{array}{rcl} {\rm TT} &=& 2454195.5 \,+\, 0.500754444444444\\ {\rm UT1} &=& 2454195.5 \,+\, 0.499999165813831 \end{array}$

n.b. Here and elsewhere the numerical results are given to an unrealistic precision, for comparison purposes.

5.2 IAU 1976/1980/1982/1994, equinox based

The next part of the C code demonstrates the procedures that were used prior to the introduction (at the beginning of 2003) of the methods specified in the IAU 2000 resolutions.

```
/* ======== */
/* IAU 1976/1980 */
/* ======== */
/* IAU 1976 precession matrix, J2000.0 to date. */
   iauPmat76 ( tt1, tt2, rp );
/* IAU 1980 nutation. */
   iauNut80 ( tt1, tt2, &dp80, &de80 );
/* Add adjustments: frame bias, precession-rates, geophysical. */
   dpsi = dp80 + ddp80;
   deps = de80 + dde80;
/* Mean obliquity. */
   epsa = iauOb180 ( tt1, tt2 );
/* Build the rotation matrix. */
   iauNumat ( epsa, dpsi, deps, rn );
/* Combine the matrices: PN = N x P. */
   iauRxr ( rn, rp, rnpb );
/* Equation of the equinoxes, including nutation correction. */
   ee = iauEqeq94 (tt1, tt2) + ddp80 * cos(epsa);
/* Greenwich apparent sidereal time (IAU 1982/1994). */
   gst = iauAnp ( iauGmst82 ( ut11, ut12 ) + ee );
/* Form celestial-terrestrial matrix (no polar motion yet). */
   iauCr ( rnpb, rc2ti );
   iauRz ( gst, rc2ti );
/* Polar motion matrix (TIRS->ITRS, IERS 1996). */
   iauIr ( rpom );
  iauRx ( - yp, rpom );
   iauRy ( - xp, rpom );
/* Form celestial-terrestrial matrix (including polar motion). */
   iauRxr ( rpom, rc2ti, rc2it );
```

The results are as follows:

NPB matrix, equinox based

	(+0.999998403176203	-0.001639032970562	-0.000712190961847
		+0.001639000942243	+0.999998655799521	-0.000045552846624
		+0.000712264667137	+0.000044385492226	+0.999999745354454
				,
GST	=	$13^{\circ}\!412402380740$		
	=	$00^{\rm h}53^{\rm m}38^{\rm s}_{\cdot}976571373$	8	

celestial to terrestrial matrix (no polar motion)

(+0.973104317592265	+0.230363826166883	-0.000703332813776
	-0.230363798723533	+0.973104570754697	+0.000120888299841
	+0.000712264667137	+0.000044385492226	+0.999999745354454

celestial to terrestrial matrix

$\begin{pmatrix} +0.973104317712772 & +0.230363826174782 & -0.000703163477127 \\ -0.230363800391868 & +0.973104570648022 & +0.000118545116892 \\ +0.000711560100206 & +0.000046626645796 & +0.999999745754058 \end{pmatrix}$

5.3 IAU 2000A, CIO based, using classical angles

At the start of 2003, the IAU 2000A precession-nutation model came into use. The following code uses classical precession and nutation angles to obtain the CIP coordinates X, Y, then uses the CIO locator s and the Earth rotation angle.

```
/* ============ */
/* IAU 2000A, CID based */
/* ============= */
/* CIP and CIO, IAU 2000A. */
    iauXys00a ( tt1, tt2, &x, &y, &s );
/* Add CIP corrections. */
    x = x + dx00;
    y = y + dy00;
/* GCRS to CIRS matrix. */
    iauC2ixys ( x, y, s, rc2i );
/* Earth rotation angle. */
    era = iauEra00 ( ut11, ut12 );
/* Form celestial-terrestrial matrix (no polar motion yet). */
    iauCr ( rc2i, rc2ti );
    iauRz ( era, rc2ti );
```

```
/* Polar motion matrix (TIRS->ITRS, IERS 2003). */
   sp = iauSp00( tt1, tt2 );
   iauPom00 ( xp, yp, sp, rpom );
/* Form celestial-terrestrial matrix (including polar motion). */
   iauRxr ( rpom, rc2ti, rc2it );
```

The results are as follows:

 $\begin{array}{rcl} X & = & +0.000712264729708 \\ Y & = & +0.000044385250265 \\ s & = & -0".002200496 \end{array}$

NPB matrix, CIO based

1	(+0.999999746339445)	-0.00000005138721	-0.000712264730182	
	-0.00000026475329	+0.999999999014975	-0.000044385242666	
	+0.000712264729708	+0.000044385250265	+0.999999745354420)

 $\begin{array}{rcl} {\rm ERA} &=& 13^{\circ}\!318492966097 \\ &=& 00^{\rm h}\,53^{\rm m}\,16^{\rm s}\!438311863 \end{array}$

celestial to terrestrial matrix (no polar motion)

1	+0.973104317573104	+0.230363826247808	-0.000703332818915
	-0.230363798804281	+0.973104570735550	+0.000120888549767
	+0.000712264729708	+0.000044385250265	+0.999999745354420

celestial to terrestrial matrix

```
 \begin{pmatrix} +0.973104317697512 & +0.230363826239227 & -0.000703163482268 \\ -0.230363800456136 & +0.973104570632777 & +0.000118545366806 \\ +0.000711560162777 & +0.000046626403835 & +0.999999745754024 \end{pmatrix}
```

The rotational difference between the final matrices of this and the previous method is $53.29 \,\mu$ as.

5.4 IAU 2000A, equinox based, using classical angles

Equinox based applications could instead do the following. In this case the nutation corrections $(d\psi, d\epsilon)$ must be obtained by appropriately transforming the CIP corrections (dX, dY). It is necessary to select the GMST and EE functions that match the IAU 2000A precession, in this case iau_GMST00 and iau_EE00.

```
/* ============ */
/* IAU 2000A, equinox based */
/* ============ */
/* Nutation, IAU 2000A. */
   iauNut00a ( tt1, tt2, &dp00, &de00 );
/* Precession-nutation quantities, IAU 2000. */
   iauPn00 ( tt1, tt2, dp00, de00, &epsa, rb, rp, rpb, rn, rnpb );
/* Transform dX,dY corrections from GCRS to mean of date. */
  v1[0] = dx00;
  v1[1] = dy00;
  v1[2] = 0.0;
  iauRxp ( rnpb, v1, v2 );
  ddp00 = v2[0] / sin(epsa);
  dde00 = v2[1];
/* Corrected nutation. */
   dpsi = dp00 + ddp00;
   deps = de00 + dde00;
/* Build the rotation matrix. */
   iauNumat ( epsa, dpsi, deps, rn );
/* Combine the matrices: PN = N x P. */
   iauRxr ( rn, rpb, rnpb );
/* Greenwich apparent sidereal time (IAU 2000). */
   gst = iauAnp ( iauGmst00 ( ut11, ut12, tt1, tt2 )
               + iauEe00 ( tt1, tt2, epsa, dpsi ) );
/* Form celestial-terrestrial matrix (no polar motion yet). */
   iauCr ( rnpb, rc2ti );
   iauRz ( gst, rc2ti );
/* Polar motion matrix (TIRS->ITRS, IERS 2003). */
   sp = iauSp00 ( tt1, tt2 );
   iauPom00 ( xp, yp, sp, rpom );
/* Form celestial-terrestrial matrix (including polar motion). */
   iauRxr ( rpom, rc2ti, rc2it );
```

The results are as follows:

NPB matrix, equinox based

 $\begin{pmatrix} +0.999998402755640 & -0.001639289519579 & -0.000712191013215 \\ +0.001639257491365 & +0.999998655379006 & -0.000045552787478 \\ +0.000712264729795 & +0.000044385250265 & +0.999999745354420 \end{pmatrix}$ GST = 13°412417084674 = 00^h 53^m 38°980100322

celestial to terrestrial matrix (no polar motion)

1	+0.973104317573209	+0.230363826247361	-0.000703332818999
	-0.230363798803834	+0.973104570735656	+0.000120888549787
	+0.000712264729795	+0.000044385250265	+0.999999745354420

celestial to terrestrial matrix

```
 \begin{pmatrix} +0.973104317697618 & +0.230363826238780 & -0.000703163482352 \\ -0.230363800455689 & +0.973104570632883 & +0.000118545366826 \\ +0.000711560162864 & +0.000046626403835 & +0.999999745754024 \end{pmatrix}
```

The rotational difference between the final matrices of this and the previous method (5.3) is $0.10 \,\mu$ as.

5.5 IAU 2006/2000A, CIO based, using classical angles

From the beginning of 2009 the IAU 2006 precession will be used. The procedure based on classical precession and nutation angles is essentially the same as before (see Section 5.3), the only change being to call iau_XYS06A instead of iau_XYS00A.

```
era = iauEra00 ( ut11, ut12 );
/* Form celestial-terrestrial matrix (no polar motion yet). */
iauCr ( rc2i, rc2ti );
iauRz ( era, rc2ti );
/* Polar motion matrix (TIRS->ITRS, IERS 2003). */
sp = iauSp00 ( tt1, tt2 );
iauPom00 ( xp, yp, sp, rpom );
/* Form celestial-terrestrial matrix (including polar motion). */
iauRxr ( rpom, rc2ti, rc2it );
```

The results are as follows:

 $\begin{array}{rcl} X & = & +0.000712264729599 \\ Y & = & +0.000044385250426 \\ s & = & -0.002200475 \end{array}$

NPB matrix, CIO based

(+0.999999746339445)	-0.00000005138822	-0.000712264730072
-0.00000026475227	+0.999999999014975	-0.000044385242827
(+0.000712264729599)	+0.000044385250426	+0.999999745354420

 $ERA = 13^{\circ}.318492966097$ = 00^h 53^m 16^s.438311863

celestial to terrestrial matrix (no polar motion)

(+0.973104317573127	+0.230363826247709	-0.000703332818845	
	-0.230363798804182	+0.973104570735574	+0.000120888549586	
	+0.000712264729599	+0.000044385250426	+0.999999745354420	/

celestial to terrestrial matrix

```
 \begin{pmatrix} +0.973104317697535 & +0.230363826239128 & -0.000703163482198 \\ -0.230363800456037 & +0.973104570632801 & +0.000118545366625 \\ +0.000711560162668 & +0.000046626403995 & +0.999999745754024 \end{pmatrix}
```

The rotational difference between the final matrices of this and method (5.3) is $0.05 \,\mu as$.

5.6 IAU 2006/2000A, CIO based, using X, Y series

SOFA also provides an alternative formulation for the IAU 2006/2000A CIP, using series:

```
/* IAU 2006/2000A, CIO based, using X,Y series */
/* CIP and CIO, IAU 2006/2000A. */
  iauXy06 ( tt1, tt2,& x, &y );
  s = iauS06 ( tt1, tt2, x, y );
/* Add CIP corrections. */
  x += dx06;
  y += dy06;
/* GCRS to CIRS matrix. */
  iauC2ixys ( x, y, s, rc2i );
/* Earth rotation angle. */
  era = iauEra00 ( ut11, ut12 );
/* Form celestial-terrestrial matrix (no polar motion yet). */
  iauCr ( rc2i, rc2ti );
  iauRz ( era, rc2ti );
/* Polar motion matrix (TIRS->ITRS, IERS 2003). */
  sp = iauSp00( tt1, tt2 );
  iauPomOO ( xp, yp, sp, rpom );
/* Form celestial-terrestrial matrix (including polar motion). */
  iauRxr ( rpom, rc2ti, rc2it );
  return 0;
}
```

The results are as follows:

 $\begin{array}{rcl} X & = & +0.000712264729525 \\ Y & = & +0.000044385248875 \\ s & = & -0\rlap{.}''002200475 \end{array}$

NPB matrix, CIO based

(+0.999999746339445	-0.00000005138822	-0.000712264729999
	-0.00000026475226	+0.999999999014975	-0.000044385241276
	+0.000712264729525	+0.000044385248875	+0.999999745354420 /

 $\begin{array}{rcl} {\rm ERA} & = & 13^\circ\!\!318492966097 \\ & = & 00^{\rm h}\,53^{\rm m}\,16^{\rm s}\!\!438311863 \end{array}$

celestial to terrestrial matrix (no polar motion)

1	(+0.973104317573127)	+0.230363826247709	-0.000703332818416
	-0.230363798804181	+0.973104570735574	+0.000120888551078
1	+0.000712264729525	+0.000044385248875	+0.999999745354420

celestial to terrestrial matrix

(+0.973104317697536	+0.230363826239128	-0.000703163481769	١
	-0.230363800456036	+0.973104570632801	+0.000118545368117	
	+0.000711560162594	+0.000046626402444	+0.999999745754024	ļ

The rotational difference between the final matrices of this and method (5.3) is $0.29 \,\mu as$.

6 FURTHER READING

For numerical examples, with explanatory material, see *The Astronomical Almanac* and similar national publications. An extensive glossary is available as part of *The Astronomical Almanac Online:* see http://asa.hmnao.com/SecM/Glossary.html.

Detailed information on models and procedures can be found in:

- Precession-nutation procedures consistent with IAU 2006 resolutions, P. T. Wallace & N. Capitaine, Astronomy & Astrophysics, 459, 981-985 (2006)
- High precision methods for locating the celestial intermediate pole and origin, N. Capitaine & P. T. Wallace, Astronomy & Astrophysics, 450, 855-872 (2006)
- Report of the International Astronomical Union Division I Working Group on Precession and the Ecliptic, J. L. Hilton, N. Capitaine, J. Chapront, et al. Celestial Mechanics & Dynamical Astronomy, 94, 3, 351-367 (2006)
- The IAU Resolutions on Astronomical Reference Systems, Time Scales, and Earth Rotation Models: Explanation and Implementation, G. H. Kaplan, U.S. Naval Observatory Circular 179 (2005) http://aa.usno.navy.mil/publications/docs/Circular_179.html
- *IERS Conventions (2003)*, D. D. McCarthy & G. Petit (eds.), Verlag des Bundesamts für Kartographie und Geodäsie, Frankfurt am Main (2004)
- Expressions for IAU 2000 precession quantities, N. Capitaine, P. T. Wallace & J. Chapront, Astronomy & Astrophysics, 412, 567-586 (2003)
- A new precession formula, T. Fukushima, Astronomical Journal, 126, 1, 494-534 (2003)

- An abridged model of the precession-nutation of the celestial pole, D. D. McCarthy & B. J. Luzum, Celestial Mechanics & Dynamical Astronomy, 85, 1, 37-49 (2003)
- Modeling of nutation and precession: new nutation series for non-rigid Earth and insights into the Earth's interior, P. M. Mathews, T. A. Herring & B. A. Buffet, Journal of Geophysical Research, 107, B4, ETG 3:1-26 (2002)
- Application of the new concepts and definitions (ICRS, CIP and CEO) in fundamental astronomy, P. K. Seidelmann & J. Kovalevsky, Astronomy & Astrophysics, 392, 341-351 (2002)
- Definition of the Celestial Ephemeris Origin and of UT1 in the International Celestial Reference Frame, N. Capitaine, B. Guinot & D. D. McCarthy, Astronomy & Astrophysics, 355, 398-405 (2000)
- The celestial pole coordinates, N. Capitaine, Celestial Mechanics & Dynamical Astronomy, 48, 2, 127-143 (1990)
- 1980 IAU theory of nutation the final report of the IAU Working Group on Nutation, P. K. Seidelmann, Celestial Mechanics, 27, 79-106 (1982)
- The new definition of Universal Time, S. Aoki, B. Guinot, G. H. Kaplan, et al., Astronomy & Astrophysics, 105, 359-361 (1982)
- Expressions for the precession quantities based upon the IAU (1976) system of astronomical constants, J. H. Lieske, T. Lederle, W. Fricke & B. Morando, Astronomy & Astrophysics, 58, 1, 1-16 (1977)

The following may also be useful for background reading:

- Explanatory Supplement to the Astronomical Almanac, ed. Sean E. Urban & P. Kenneth Seidelmann, 3rd Edition (2013), University Science Books
- Vectorial Astrometry, C. A. Murray (1983), Adam Hilger
- Spherical Astronomy, Robin M. Green (1985), Cambridge University Press
- Spacecraft Attitude Determination and Control, ed. James R. Wertz (1986), Reidel
- Fundamentals of Astrometry, J. Kovalevsky & P. K. Seidelmann, Cambridge University Press

7 LONG TERM PRECESSION

Applications needing to predict the Earth's orientation for a few hundred years either side of the present are definitively served by the standard models. In a small minority of cases, for instance astroarchaeology or climate studies, predictions for much more remote epochs are required, and the standard models will fail. To support such applications SOFA provides an implementation of the long-term precession model of Vondrák *et al.* $(2011)^3$. This 400 millennia precession model agrees with the IAU 2006 precession at J2000.0 and stays within 100 microarcseconds during the 20th and 21st centuries. It is accurate to a few arcseconds throughout the historical period, worsening to a few tenths of a degree at the end of the $\pm 200,000$ year time span.

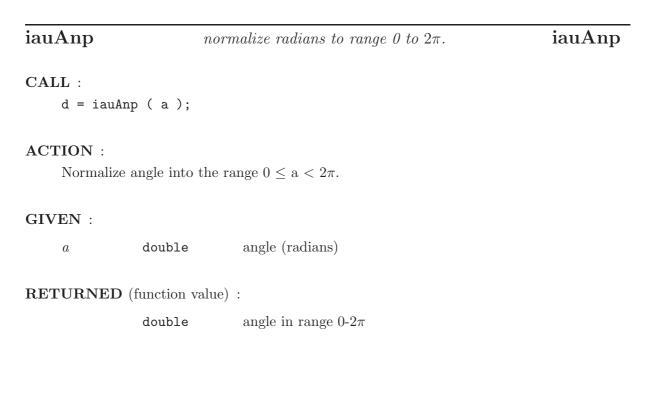
The long-term precession functions, seven in all, fall into three categories:

- The basic model, predicting the unit vectors for the poles of the Earth equator and ecliptic respectively, is implemented in the functions iauLtpequ and iauLtpecl. Each vector is with respect to the J2000.0 mean equator and equinox, which for many applications can be regarded as the same as ICRS.
- The precession matrix that transforms a mean J2000.0 position into one at a different epoch can be generated by calling the function iauLtp. If it is important to distinguish between mean J2000.0 and ICRS, the function iauLtpb does the same but with frame bias taken into account.
- For some applications is will be necessary to deal with ecliptic coordinates. The ICRS to ecliptic rotation matrix can be computed using iauLtecm, while an individual transformation can be performed using iauLteceq (ecliptic to IRCS) or iauLteqec (ICRS to ecliptic).

³Vondrák, J., Capitaine, N. and Wallace, P., 2011, New precession expressions, valid for long time intervals, Astron.Astrophys. **534**, A22, plus corrigendum in Astron.Astrophys. **541**, C1.

8 FUNCTION SPECIFICATIONS

The following pages present in alphabetical order details of all the SOFA functions referred to in the present document. These are mainly concerned with the Earth's orientation and rotation, but for convenience a few other functions that happen to be used in the code examples are included as well.



30

iauBi00

frame bias, IAU 2000

iauBi00

$\mathbf{CALL} \ :$

iauBi00 (&dpsibi, &depsbi, &dra);

ACTION :

Frame bias components of IAU 2000 precession-nutation models; part of the Mathews-Herring-Buffett (MHB2000) nutation series, with additions.

RETURNED :

dpsibi	double	longitude correction (radians)
depsbi	double	obliquity correction (radians)
dra	double	the ICRS RA of the J2000.0 mean equinox (radians)

NOTES :

- 1. The frame bias corrections in longitude and obliquity (radians) are required in order to correct for the offset between the GCRS pole and the J2000.0 mean pole. They define, with respect to the GCRS frame, a J2000.0 mean pole that is consistent with the rest of the IAU 2000A precession-nutation model.
- 2. In addition to the displacement of the pole, the complete description of the frame bias requires also an offset in right ascension. This is not part of the IAU 2000A model, and is from Chapront et al. (2002). It is returned in radians.
- 3. This is a supplemented implementation of one aspect of the IAU 2000A nutation model, formally adopted by the IAU General Assembly in 2000, namely MHB2000 (Mathews et al. 2002).

- 1. Chapront, J., Chapront-Touzé, M. & Francou, G., 2002, Astron. Astrophys., 387, 700.
- Mathews, P.M., Herring, T.A., Buffet, B.A., 2002, J.Geophys.Res., 107, B4. The MHB2000 code itself was obtained on 2002 September 9 from ftp://maia.usno.navy.mil/conv2000/chapter5/IAU2000A.

iauBp00

iauBp00

\mathbf{CALL} :

iauBp00 (date1, date2, rb, rp, rbp);

ACTION :

Frame bias and precession matrices, IAU 2000.

GIVEN :

date1	double	TT as a 2-part
date2	double	\dots Julian Date (Note 1)

RETURNED :

rb	double[3][3]	frame bias matrix (Note 2)
rp	double[3][3]	precession matrix (Note 3)
rbp	double[3][3]	bias-precession matrix (Note 4)

NOTES :

1. The TT date date1+date2 is a Julian Date, apportioned in any convenient way between the two arguments. For example, JD(TT) = 2450123.7 could be expressed in any of these ways, among others:

date1	date2	
2450123.7	0.0	(JD method)
2451545.0	-1421.3	(J2000 method)
2400000.5	50123.2	(MJD method)
2450123.5	0.2	(date & time method)

The JD method is the most natural and convenient to use in cases where the loss of several decimal digits of resolution is acceptable. The J2000 method is best matched to the way the argument is handled internally and will deliver the optimum resolution. The MJD method and the date & time methods are both good compromises between resolution and convenience.

- 2. The matrix **rb** transforms vectors from GCRS to mean J2000.0 by applying frame bias.
- 3. The matrix **rp** transforms vectors from J2000.0 mean equator and equinox to mean equator and equinox of date by applying precession.
- 4. The matrix **rbp** transforms vectors from GCRS to mean equator and equinox of date by applying frame bias then precession. It is the product **rp** × **rb**.

REFERENCE :

Capitaine, N., Chapront, J., Lambert, S. and Wallace, P., Expressions for the Celestial Intermediate Pole and Celestial Ephemeris Origin consistent with the IAU 2000A precession-nutation model, Astron.Astrophys. 400, 1145-1154 (2003). n.b. The celestial ephemeris origin (CEO) was renamed "celestial intermediate origin" (CIO) by IAU 2006 Resolution 2.

iauBp06

iauBp06

\mathbf{CALL} :

iauBp06 (date1, date2, rb, rp, rbp);

ACTION :

Frame bias and precession matrices, IAU 2006.

GIVEN :

date1	double	TT as a 2 -part
date2	double	\dots Julian Date (Note 1)

RETURNED :

rb	double[3][3]	frame bias matrix (Note 2)
rp	double[3][3]	precession matrix (Note 3)
rbp	double[3][3]	bias-precession matrix (Note 4)

NOTES :

1. The TT date date1+date2 is a Julian Date, apportioned in any convenient way between the two arguments. For example, JD(TT) = 2450123.7 could be expressed in any of these ways, among others:

date1	date2	
2450123.7	0.0	(JD method)
2451545.0	-1421.3	(J2000 method)
2400000.5	50123.2	(MJD method)
2450123.5	0.2	(date & time method)

The JD method is the most natural and convenient to use in cases where the loss of several decimal digits of resolution is acceptable. The J2000 method is best matched to the way the argument is handled internally and will deliver the optimum resolution. The MJD method and the date & time methods are both good compromises between resolution and convenience.

- 2. The matrix **rb** transforms vectors from GCRS to mean J2000.0 by applying frame bias.
- 3. The matrix **rp** transforms vectors from J2000.0 mean equator and equinox to mean equator and equinox of date by applying precession.
- 4. The matrix **rbp** transforms vectors from GCRS to mean equator and equinox of date by applying frame bias then precession. It is the product **rp** × **rb**.

REFERENCES :

Capitaine, N. & Wallace, P.T., 2006, Astron. Astrophys. 450, 855.

Wallace, P.T. & Capitaine, N., 2006, Astron. Astrophys. 459, 981.

iauBpn2xy

extract CIP X, Y from BPN matrix

iauBpn2xy

$\mathbf{CALL} \ :$

iauBpn2xy (rbpn, &x, &y);

ACTION :

Extract from the bias-precession-nutation matrix the X, Y coordinates of the Celestial Intermediate Pole.

GIVEN :

rbpn double[3][3] celestial-to-true matrix (Note 1)

RETURNED :

x,y double Celestial Intermediate Pole (Note 2)

NOTES :

- 1. The matrix rbpn transforms vectors from GCRS to true equator (and CIO or equinox) of date, and therefore the Celestial Intermediate Pole unit vector is the bottom row of the matrix.
- 2. x,y are components of the Celestial Intermediate Pole unit vector in the Geocentric Celestial Reference System.

REFERENCE :

Capitaine, N., Chapront, J., Lambert, S. and Wallace, P., 2003, Astron. Astrophys. 400, 1145-1154.

iauC2i00a

\mathbf{CALL} :

iauC2i00a (date1, date2, rc2i);

ACTION :

Form the celestial-to-intermediate matrix for a given date using the IAU 2000A precessionnutation model.

GIVEN :

date1	double	TT as a two-part
date2	double	\dots Julian Date (Note 1)

RETURNED :

rc2i

double[3][3] celestial-to-intermediate matrix (Note 2)

NOTES :

1. The TT date date1+date2 is a Julian Date, apportioned in any convenient way between the arguments date1 and date2. For example, JD(TT) = 2450123.7 could be expressed in any of these ways, among others:

date1	date2	
2450123.7	0.0	(JD method)
2451545.0	-1421.3	(J2000 method)
240000.5	50123.2	(MJD method)
2450123.5	0.2	(date & time method)

The JD method is the most natural and convenient to use in cases where the loss of several decimal digits of resolution is acceptable. The J2000 method is best matched to the way the argument is handled internally and will deliver the optimum resolution. The MJD method and the date & time methods are both good compromises between resolution and convenience.

2. The matrix rc2i is the first stage in the transformation from celestial to terrestrial coordinates:

$$\mathbf{v}_{TRS} = \mathbf{R}_{POM} \mathbf{R}_3(ERA) \mathbf{R}_{C2I} \mathbf{v}_{CRS}$$
$$\equiv \mathbf{R}_{C2T} \mathbf{v}_{CRS}$$

where \mathbf{v}_{TRS} is a vector in the International Terrestrial Reference System (see IERS Conventions 2003), \mathbf{R}_{POM} is the polar motion matrix, ERA is the Earth Rotation Angle, \mathbf{R}_{C2I} is the matrix rc2i returned by the present function, and \mathbf{v}_{CRS} is a vector in the Geocentric Celestial Reference System.

3. A faster, but slightly less accurate, result (about 1 mas) can be obtained by using instead the iauC2i00b function.

- 1. Capitaine, N., Chapront, J., Lambert, S. & Wallace, P., 2003, Astron. Astrophys. 400, 1145-1154.
- 2. McCarthy, D.D., Petit, G. (eds.), 2004, IERS Conventions (2003), IERS Technical Note No. 32, BKG.

iauC2i00b

\mathbf{CALL} :

iauC2i00b (date1, date2, rc2i);

ACTION :

Form the celestial-to-intermediate matrix for a given date using the IAU 2000B precessionnutation model.

GIVEN :

date1	double	TT as a two-part
date2	double	\dots Julian Date (Note 1)

RETURNED :

rc2i

double[3][3] celestial-to-intermediate matrix (Note 2)

NOTES :

1. The TT date date1+date2 is a Julian Date, apportioned in any convenient way between the arguments date1 and date2. For example, JD(TT) = 2450123.7 could be expressed in any of these ways, among others:

date1	date2	
2450123.7	0.0	(JD method)
2451545.0	-1421.3	(J2000 method)
240000.5	50123.2	(MJD method)
2450123.5	0.2	(date & time method)

The JD method is the most natural and convenient to use in cases where the loss of several decimal digits of resolution is acceptable. The J2000 method is best matched to the way the argument is handled internally and will deliver the optimum resolution. The MJD method and the date & time methods are both good compromises between resolution and convenience.

2. The matrix rc2i is the first stage in the transformation from celestial to terrestrial coordinates:

$$\mathbf{v}_{TRS} = \mathbf{R}_{POM} \mathbf{R}_3(ERA) \mathbf{R}_{C2I} \mathbf{v}_{CRS}$$
$$\equiv \mathbf{R}_{C2T} \mathbf{v}_{CRS}$$

where \mathbf{v}_{TRS} is a vector in the International Terrestrial Reference System (see IERS Conventions 2003), \mathbf{R}_{POM} is the polar motion matrix, ERA is the Earth Rotation Angle, \mathbf{R}_{C2I} is the matrix rc2i returned by the present function, and \mathbf{v}_{CRS} is a vector in the Geocentric Celestial Reference System.

3. The present function is faster, but slightly less accurate (about 1 mas), than the iauC2I00a function.

- 1. Capitaine, N., Chapront, J., Lambert, S. and Wallace, P., 2003, Astron.Astrophys. 400, 1145-1154.
- 2. McCarthy, D.D., Petit, G. (eds.), 2004 IERS Conventions (2003), IERS Technical Note No. 32, BKG.

iauC2ibpn

iauC2ibpn

$\mathbf{CALL} \ :$

iauC2ibpn (date1, date2, rbpn, rc2i);

ACTION :

Form the celestial-to-intermediate matrix for a given date given the bias-precession-nutation matrix. IAU 2000.

GIVEN :

date1	double	TT as a two-part
date2	double	\dots Julian Date (Note 1)
rbpn	double[3][3]	celestial-to-true matrix (Note 2)

RETURNED :

rc2i double[3][3] celestial-to-intermediate matrix (Note 3)

NOTES :

1. The TT date date1+date2 is a Julian Date, apportioned in any convenient way between the arguments date1 and date2. For example, JD(TT) = 2450123.7 could be expressed in any of these ways, among others:

date1	date2	
2450123.7	0.0	(JD method)
2451545.0	-1421.3	(J2000 method)
240000.5	50123.2	(MJD method)
2450123.5	0.2	(date & time method)

The JD method is the most natural and convenient to use in cases where the loss of several decimal digits of resolution is acceptable. The J2000 method is best matched to the way the argument is handled internally and will deliver the optimum resolution. The MJD method and the date & time methods are both good compromises between resolution and convenience.

- 2. The matrix rbpn transforms vectors from GCRS to true equator (and CIO or equinox) of date. Only the CIP (bottom row) is used.
- 3. The matrix rc2i is the first stage in the transformation from celestial to terrestrial coordinates:

$$\mathbf{v}_{TRS} = \mathbf{R}_{POM} \mathbf{R}_3(ERA) \mathbf{R}_{C2I} \mathbf{v}_{CRS}$$
$$\equiv \mathbf{R}_{C2T} \mathbf{v}_{CRS}$$

where \mathbf{v}_{TRS} is a vector in the International Terrestrial Reference System (see IERS Conventions 2003), \mathbf{R}_{POM} is the polar motion matrix, ERA is the Earth Rotation Angle, \mathbf{R}_{C2I} is the matrix rc2i returned by the present function, and \mathbf{v}_{CRS} is a vector in the Geocentric Celestial Reference System.

4. Although its name does not include "00", this function is in fact specific to the IAU 2000 models.

- 1. Capitaine, N., Chapront, J., Lambert, S. and Wallace, P., 2003, Astron.Astrophys. 400, 1145-1154.
- 2. McCarthy, D.D., Petit, G. (eds.), 2004, IERS Conventions (2003), IERS Technical Note No. 32, BKG.

iauC2t00a

iauC2t00a

\mathbf{CALL} :

iauC2t00a (tta, ttb, uta, utb, xp, yp, rc2t);

ACTION :

Form the celestial to terrestrial matrix given the date, the UT1 and the polar motion, using the IAU 2000A precession-nutation model.

GIVEN :

tta, ttb	double	TT as a two-part Julian Date (Note 1)
uta, utb	double	UT1 as a two-part Julian Date (Note 1)
xp, yp	double	coordinates of the pole (radians, Note 2)

RETURNED :

rc2t double[3][3]) celestial-to-terrestrial matrix (Note 3)

NOTES :

1. The TT and UT1 dates tta+ttb and uta+utb are Julian Dates, apportioned in any convenient way between the arguments uta and utb. For example,

JD(UT1) = 2450123.7 could be expressed in any of these ways, among others:

uta	utb	
2450123.7	0.0	(JD method)
2451545.0	-1421.3	(J2000 method)
240000.5	50123.2	(MJD method)
2450123.5	0.2	(date & time method)

The JD method is the most natural and convenient to use in cases where the loss of several decimal digits of resolution is acceptable. The J2000 and MJD methods are good compromises between resolution and convenience. In the case of uta, utb, the date & time method is best matched to the Earth rotation angle algorithm used: maximum accuracy (or, at least, minimum noise) is delivered when the uta argument is for 0^h UT1 on the day in question and the utb argument lies in the range 0 to 1, or vice versa.

- 2. xp and yp are the coordinates (in radians) of the Celestial Intermediate Pole with respect to the International Terrestrial Reference System (see IERS Conventions 2003), measured along the meridians 0° and 90° west respectively.
- 3. The matrix rc2t transforms from celestial to terrestrial coordinates:

 $\mathbf{v}_{TRS} = \mathbf{R}_{POM} \mathbf{R}_3(ERA) \mathbf{R}_{C2I} \mathbf{v}_{CRS}$ $\equiv \mathbf{R}_{C2T} \mathbf{v}_{CRS}$

where \mathbf{v}_{TRS} is a vector in the International Terrestrial Reference System (see IERS Conventions 2003), \mathbf{R}_{POM} is the polar motion matrix, ERA is the Earth Rotation Angle, \mathbf{R}_{C2I} is the CIO based bias-precession-nutation matrix, \mathbf{v}_{CRS} is a vector in the Geocentric Celestial Reference System, and \mathbf{R}_{C2T} is the rc2t matrix returned by the present function.

4. A faster, but slightly less accurate, result (about 1 mas) can be obtained by using instead the iauC2t00b function.

REFERENCE :

McCarthy, D.D., Petit, G. (eds.), 2004, IERS Conventions (2003), IERS Technical Note No. 32, BKG.

iauC2t00b

iauC2t00b

\mathbf{CALL} :

iauC2t00b (tta, ttb, uta, utb, xp, yp, rc2t);

ACTION :

Form the celestial to terrestrial matrix given the date, the UT1 and the polar motion, using the IAU 2000B precession-nutation model.

GIVEN :

tta, ttb	double	TT as a two-part Julian Date (Note 1)
uta, utb	double	UT1 as a two-part Julian Date (Note 1)
xp, yp	double	coordinates of the pole (radians, Note 2)

RETURNED :

rc2t double[3][3]) celestial-to-terrestrial matrix (Note 3)

NOTES :

1. The TT and UT1 dates tta+ttb and uta+utb are Julian Dates, apportioned in any convenient way between the arguments uta and utb. For example,

JD(UT1) = 2450123.7 could be expressed in any of these ways, among others:

uta	utb	
2450123.7	0.0	(JD method)
2451545.0	-1421.3	(J2000 method)
240000.5	50123.2	(MJD method)
2450123.5	0.2	(date & time method)

The JD method is the most natural and convenient to use in cases where the loss of several decimal digits of resolution is acceptable. The J2000 and MJD methods are good compromises between resolution and convenience. In the case of uta, utb, the date & time method is best matched to the Earth rotation angle algorithm used: maximum accuracy (or, at least, minimum noise) is delivered when the uta argument is for 0^h UT1 on the day in question and the utb argument lies in the range 0 to 1, or vice versa.

- 2. xp and yp are the coordinates (in radians) of the Celestial Intermediate Pole with respect to the International Terrestrial Reference System (see IERS Conventions 2003), measured along the meridians 0° and 90° west respectively.
- 3. The matrix rc2t transforms from celestial to terrestrial coordinates:

 $\mathbf{v}_{TRS} = \mathbf{R}_{POM} \mathbf{R}_3(ERA) \mathbf{R}_{C2I} \mathbf{v}_{CRS}$ $\equiv \mathbf{R}_{C2T} \mathbf{v}_{CRS}$

where \mathbf{v}_{TRS} is a vector in the International Terrestrial Reference System (see IERS Conventions 2003), \mathbf{R}_{POM} is the polar motion matrix, ERA is the Earth Rotation Angle, \mathbf{R}_{C2I} is the CIO based bias-precession-nutation matrix, \mathbf{v}_{CRS} is a vector in the Geocentric Celestial Reference System, and \mathbf{R}_{C2T} is the rc2t matrix returned by the present function.

4. The present function is faster, but slightly less accurate (about 1 mas), than the iauC2t00a function.

REFERENCE :

McCarthy, D.D., Petit, G. (eds.), 2004, IERS Conventions (2003), IERS Technical Note No. 32, BKG.

iauC2t06a celestial to terrestrial matrix, IAU 2006/2000A iauC2t06a

CALL :

iauC2t06a (tta, ttb, uta, utb, xp, yp, rc2t);

ACTION :

Form the celestial to terrestrial matrix given the date, the UT1 and the polar motion, using the IAU 2006/2000A precession-nutation model.

\mathbf{GIVEN} :

tta, ttb	double	TT as a 2-part Julian Date (Note 1)
uta, utb	double	UT1 as a 2-part Julian Date (Note 1)
xp, yp	double	coordinates of the pole (radians, Note 2)

RETURNED :

rc2t d(3,3) celestial-to-terrestrial matrix	x (Note 3	3)
---	-----------	----

NOTES :

1. The TT and UT1 dates tta+ttb and uta+utb are Julian Dates, apportioned in any convenient way between the two arguments. For example, JD(UT1) = 2450123.7 could be expressed in any of these ways, among others:

uta	utb	
2450123.7	0.0	(JD method)
2451545.0	-1421.3	(J2000 method)
2400000.5	50123.2	(MJD method)
2450123.5	0.2	(date & time method)

The JD method is the most natural and convenient to use in cases where the loss of several decimal digits of resolution is acceptable. The J2000 method is best matched to the way the argument is handled internally and will deliver the optimum resolution. The MJD method and the date & time methods are both good compromises between resolution and convenience. In the case of uta,utb, the date & time method is best matched to the Earth rotation angle algorithm used: maximum accuracy (or, at least, minimum noise) is delivered when the uta argument is for 0^h UT1 on the day in question and the utb argument lies in the range 0 to 1, or *vice versa*.

- 2. The arguments xp and yp are the coordinates (in radians) of the Celestial Intermediate Pole with respect to the International Terrestrial Reference System (see IERS Conventions 2003), measured along the meridians 0° and 90° west respectively.
- 3. The matrix rc2t transforms from celestial to terrestrial coordinates:

$$\mathbf{v}_{TRS} = \mathbf{R}_{POM} \cdot \mathbf{R}_3(\theta) \cdot \mathbf{R}_{C2I} \cdot \mathbf{v}_{CRS}$$
$$\equiv \mathbf{R}_{C2T} \cdot \mathbf{v}_{CRS}$$

where \mathbf{v}_{CRS} is a vector in the Geocentric Celestial Reference System and \mathbf{v}_{TRS} is a vector in the International Terrestrial Reference System (see IERS Conventions 2003); \mathbf{R}_{C2I} is the celestial-to-intermediate matrix, θ is the Earth Rotation Angle and \mathbf{R}_{POM} is the polar motion matrix.

REFERENCE :

McCarthy, D.D., Petit, G. (eds.), 2004, IERS Conventions (2003), IERS Technical Note No. 32, BKG.

iauC2tcio

iauC2tcio

$\mathbf{CALL} \ :$

iauC2tcio (rc2i, era, rpom, rc2t);

ACTION :

Assemble the celestial to terrestrial matrix from CIO-based components (the celestial-tointermediate matrix, the Earth Rotation Angle and the polar motion matrix).

GIVEN :

rc2i	double[3][3]	celestial-to-intermediate matrix
era	double	Earth rotation angle (radians)
rpom	double[3][3]	polar-motion matrix

RETURNED :

rc2t double[3][3] celestial-to-terrestrial matrix

NOTES :

- 1. This function constructs the rotation matrix that transforms vectors in the celestial system into vectors in the terrestrial system. It does so starting from precomputed components, namely the matrix which rotates from celestial coordinates to the intermediate frame, the Earth rotation angle and the polar motion matrix. One use of the present function is when generating a series of celestial-to-terrestrial matrices where only the Earth Rotation Angle changes, avoiding the considerable overhead of recomputing the precession-nutation more often than necessary to achieve given accuracy objectives.
- 2. The relationship between the arguments is as follows:

$$\mathbf{v}_{TRS} = \mathbf{R}_{POM} \cdot \mathbf{R}_{3}(\theta) \cdot \mathbf{R}_{C2I} \cdot \mathbf{v}_{CRS}$$
$$\equiv \mathbf{R}_{C2T} \cdot \mathbf{v}_{CRS}$$

where \mathbf{v}_{TRS} is a vector in the International Terrestrial Reference System (see IERS Conventions 2003), \mathbf{R}_{POM} is the polar motion matrix, θ is the Earth Rotation Angle, \mathbf{R}_{C2I} is the celestial to intermediate matrix, \mathbf{v}_{CRS} is a vector in the Geocentric Celestial Reference System and \mathbf{R}_{C2T} is the matrix $\mathbf{rc2t}$ returned by the present function.

REFERENCE :

McCarthy, D.D., Petit, G. (eds.), 2004, IERS Conventions (2003), IERS Technical Note No. 32, BKG.

CALL :

iauC2teqx (rbpn, gst, rpom, rc2t);

ACTION :

Assemble the celestial to terrestrial matrix from equinox based components, namely the celestial-to-true matrix, the Greenwich Apparent Sidereal Time and the polar motion matrix.

GIVEN :

rbpn	double[3][3]	celestial-to-true matrix
gst	double	Greenwich (apparent) Sidereal Time (radians)
rpom	double[3][3]	polar-motion matrix

RETURNED :

rc2t double[3][3] celestial-to-terrestrial matrix (Note 2)

NOTES :

- 1. This function constructs the rotation matrix that transforms vectors in the celestial system into vectors in the terrestrial system. It does so starting from precomputed components, namely the matrix which rotates from celestial coordinates to the true equator and equinox of date, the Greenwich Apparent Sidereal Time and the polar motion matrix. One use of the present function is when generating a series of celestial-to-terrestrial matrices where only the Sidereal Time changes, avoiding the considerable overhead of recomputing the precession-nutation more often than necessary to achieve given accuracy objectives.
- 2. The matrix rc2t transforms from celestial to terrestrial coordinates:

 $\mathbf{v}_{TRS} = \mathbf{R}_{POM} \mathbf{R}_3(ERA) \mathbf{R}_{C2I} \mathbf{v}_{CRS}$ $\equiv \mathbf{R}_{C2T} \mathbf{v}_{CRS}$

where \mathbf{v}_{TRS} is a vector in the International Terrestrial Reference System (see IERS Conventions 2003), \mathbf{R}_{POM} is the polar motion matrix, ERA is the Earth Rotation Angle, \mathbf{R}_{C2I} is the CIO based bias-precession-nutation matrix, \mathbf{v}_{CRS} is a vector in the Geocentric Celestial Reference System, and \mathbf{R}_{C2T} is the rc2t matrix returned by the present function.

REFERENCE :

McCarthy, D.D., Petit, G. (eds.), 2004, IERS Conventions (2003), IERS Technical Note No. 32, BKG.

iauC2tpe

C2T matrix from nutation etc., IAU 2000

iauC2tpe

CALL :

iauC2tpe (tta, ttb, uta, utb, dpsi, deps, xp, yp, rc2t);

ACTION :

Form the celestial to terrestrial matrix given the date, the UT1, the nutation and the polar motion. IAU 2000.

\mathbf{GIVEN} :

tta, ttb	double	TT as a two-part Julian Date (Note 1)
uta, utb	double	UT1 as a two-part Julian Date (Note 1)
dpsi, deps	double	nutation (Note 2)
xp, yp	double	coordinates of the pole (radians, Note 3)

RETURNED :

rc2t double[3][3] celestial-to-terrestrial matrix (Note 4)

NOTES :

1. The TT and UT1 dates tta+ttb and uta+utb are Julian Dates, apportioned in any convenient way between the arguments uta and utb. For example,

JD(UT1) = 2450123.7 could be expressed in any of these ways, among others:

uta	utb	
2450123.7	0.0	(JD method)
2451545.0	-1421.3	(J2000 method)
240000.5	50123.2	(MJD method)
2450123.5	0.2	(date & time method)

The JD method is the most natural and convenient to use in cases where the loss of several decimal digits of resolution is acceptable. The J2000 and MJD methods are good compromises between resolution and convenience. In the case of uta, utb, the date & time method is best matched to the Earth rotation angle algorithm used: maximum accuracy (or, at least, minimum noise) is delivered when the uta argument is for 0^h UT1 on the day in question and the utb argument lies in the range 0 to 1, or vice versa.

- 2. The caller is responsible for providing the nutation components; they are in longitude and obliquity, in radians and are with respect to the equinox and ecliptic of date. For high-accuracy applications, free core nutation should be included as well as any other relevant corrections to the position of the CIP.
- 3. xp and yp are the coordinates (in radians) of the Celestial Intermediate Pole with respect to the International Terrestrial Reference System (see IERS Conventions 2003), measured along the meridians 0° and 90° west respectively.

4. The matrix rc2t transforms from celestial to terrestrial coordinates:

$$\mathbf{v}_{TRS} = \mathbf{R}_{POM} \mathbf{R}_3(GST) \mathbf{R}_{BPN} \mathbf{v}_{CRS}$$
$$= \mathbf{R}_{C2T} \mathbf{v}_{CRS}$$

where \mathbf{v}_{TRS} is a vector in the International Terrestrial Reference System (see IERS Conventions 2003), \mathbf{R}_{POM} is the polar motion matrix, GST is the Greenwich (apparent) Sidereal Time, \mathbf{R}_{BPN} is the equinox based bias-precession-nutation matrix, \mathbf{v}_{CRS} is a vector in the Geocentric Celestial Reference System, and \mathbf{R}_{C2T} is the rc2t matrix returned by the present function.

5. Although its name does not include "00", this function is in fact specific to the IAU 2000 models.

REFERENCE :

McCarthy, D.D., Petit, G. (eds.), 2004, IERS Conventions (2003), IERS Technical Note No. 32, BKG.

iauC2txy

iauC2txy

\mathbf{CALL} :

iauC2txy (tta, ttb, uta, utb, x, y, xp, yp, rc2t);

ACTION :

Form the celestial to terrestrial matrix given the date, the UT1, the CIP X, Y coordinates and the polar motion. IAU 2000.

GIVEN :

tta, ttb	double	TT as a two-part Julian Date (Note 1)
uta, utb	double	UT1 as a two-part Julian Date (Note 1)
x,y	double	Celestial Intermediate Pole (Note 2)
xp, yp	double	coordinates of the pole (radians, Note 3)

RETURNED :

rc2t double[3][3] celestial-to-terrestrial matrix (Note 4)

NOTES :

The TT and UT1 dates tta+ttb and uta+utb are Julian Dates, apportioned in any convenient way between the arguments uta and utb. For example, JD(UT1) = 2450123.7 could be expressed in any of these ways, among others:

uta	utb	
2450123.7	0.0	(JD method)
2451545.0	-1421.3	(J2000 method)
2400000.5	50123.2	(MJD method)
2450123.5	0.2	(date & time method)

The JD method is the most natural and convenient to use in cases where the loss of several decimal digits of resolution is acceptable. The J2000 and MJD methods are good compromises between resolution and convenience. In the case of uta, utb, the date & time method is best matched to the Earth rotation angle algorithm used: maximum accuracy (or, at least, minimum noise) is delivered when the uta argument is for 0^h UT1 on the day in question and the utb argument lies in the range 0 to 1, or vice versa.

- 2. The Celestial Intermediate Pole coordinates x, y are the x, y components of the unit vector in the Geocentric Celestial Reference System.
- 3. xp and yp are the coordinates (in radians) of the Celestial Intermediate Pole with respect to the International Terrestrial Reference System (see IERS Conventions 2003), measured along the meridians 0° and 90° west respectively.

4. The matrix rc2t transforms from celestial to terrestrial coordinates:

$$\mathbf{v}_{TRS} = \mathbf{R}_{POM} \mathbf{R}_3(GST) \mathbf{R}_{BPN} \mathbf{v}_{CRS}$$
$$= \mathbf{R}_{C2T} \mathbf{v}_{CRS}$$

where \mathbf{v}_{TRS} is a vector in the International Terrestrial Reference System (see IERS Conventions 2003), \mathbf{R}_{POM} is the polar motion matrix, GST is the Greenwich (apparent) Sidereal Time, \mathbf{R}_{BPN} is the equinox based bias-precession-nutation matrix, \mathbf{v}_{CRS} is a vector in the Geocentric Celestial Reference System, and \mathbf{R}_{C2T} is the rc2t matrix returned by the present function.

5. Although its name does not include "00", this function is in fact specific to the IAU 2000 models.

REFERENCE :

McCarthy, D.D., Petit, G. (eds.), 2004, IERS Conventions (2003), IERS Technical Note No. 32, BKG.

iauCal2jd

iauCal2jd

$\mathbf{CALL} \ :$

j = iauCal2jd (iy, im, id, &djm0, &djm);

ACTION :

Gregorian Calendar to Julian Date.

GIVEN :

iy, im, id	int	year, month, day in Gregor	rian calendar (Note 1)
		,	

RETURNED :

djm0	double	MJD zero-point: always 2400000.5
djm	double	Modified Julian Date for $0^{\rm h}$

RETURNED (function value) :

int	status: $0 = OK$
	-1 = bad year (Note 3; JD not computed)
	-2 = bad month (JD not computed)
	-3 = bad day (JD computed)

NOTES :

- 1. The algorithm used is valid from -4800 March 1, but this implementation rejects dates before -4799 January 1.
- 2. The Julian Date is returned in two pieces, in the usual SOFA manner, which is designed to preserve time resolution. The Julian Date is available as a single number by adding DJMO and DJM.
- 3. In early eras the conversion is from the "Proleptic Gregorian Calendar"; no account is taken of the date(s) of adoption of the Gregorian Calendar, nor is any AD/BC numbering convention observed.

REFERENCE :

Seidelmann, P.K. (Ed.) (1992), Explanatory Supplement to the Astronomical Almanac, University Science Books, Section 12.92 (p604).

iauCr

iauCr

$\mathbf{CALL} \ :$

iauCr (r, c);

ACTION :

Copy an r-matrix.

GIVEN :

r **double[3][3]** r-matrix to be copied

RETURNED :

c double[3][3] copy

iauDat

iauDat

\mathbf{CALL} :

j = iauDat (iy, im, id, fd, deltat);

ACTION :

For a given UTC date, calculate $\Delta AT = TAI-UTC$.

\mathbf{GIVEN} :

iy	int	UTC: year (Notes 1 and 2)
im	int	month (Note 2)
id	int	day (Notes 2 and 3)
fd	double	fraction of day (Note 4)

RETURNED :

deltat double

TAI minus UTC, seconds

RETURNED (function value) :

int	status: $+1 = $ dubious year (Note 1)
	0 = OK
	-1 = bad year
	-2 = bad month
	-3 = bad day (Note 3)
	-4 = bad fraction (Note 4)
	-5 = internal error (Note 5)

NOTES :

1. UTC began at 1960 January 1.0 (JD 2436934.5) and it is improper to call the function with an earlier date. If this is attempted, zero is returned together with a warning status.

Because leap seconds cannot, in principle, be predicted in advance, a reliable check for dates beyond the valid range is impossible. To guard against gross errors, a year five or more after the release year of the present function (see parameter iyv) is considered dubious. In this case a warning status is returned but the result is computed in the normal way.

For both too-early and too-late years, the warning status returned is +1. This is distinct from the error status -1, which signifies a year so early that JD could not be computed.

2. If the specified date is for a day which ends with a leap second, the TAI–UTC value returned is for the period leading up to the leap second. If the date is for a day which begins as a leap second ends, the TAI–UTC returned is for the period following the leap second.

- 3. The day number must be in the normal calendar range, for example 1 through 30 for April. The "almanac" convention of allowing such dates as January 0 and December 32 is not supported in this function, in order to avoid confusion near leap seconds.
- 4. The fraction of day is used only for dates before the introduction of leap seconds, the first of which occurred at the end of 1971. It is tested for validity (0 to 1 is the valid range) even if not used; if invalid, zero is used and status -4 is returned. For many applications, setting fd to zero is acceptable; the resulting error is always less than 3 ms (and occurs only pre-1972).
- 5. The status value returned in the case where there are multiple errors refers to the first error detected. For example, if the month and day are 13 and 32 respectively, status -2 (bad month) will be returned. The "internal error" status refers to a case that is impossible but causes some compilers to issue a warning.
- 6. In cases where a valid result is not available, zero is returned.

- 1. For dates from 1961 January 1 onwards, the expressions from the file ftp://maia.usno.navy.mil/ser7/TAI-UTC.dat are used.
- The 5ms timestep at 1961 January 1 is taken from 2.58.1 (p87) of Explanatory Supplement to the Astronomical Almanac, ed. P. Kenneth Seidelmann (1992), University Science Books.

iauEe00

iauEe00

\mathbf{CALL} :

d = iauEe00 (date1, date2, epsa, dpsi);

ACTION :

The equation of the equinoxes, compatible with IAU 2000 resolutions, given the nutation in longitude and the mean obliquity.

GIVEN :

date1	double	TT as a two-part
date2	double	\dots Julian Date (Note 1)
epsa	double	mean obliquity (Note 2)
dpsi	double	nutation in longitude (Note 3)

RETURNED (function value) :

double equation of the equinoxes (Note 4)

NOTES :

1. The TT date date1+date2 is a Julian Date, apportioned in any convenient way between the arguments date1 and date2. For example, JD(TT) = 2450123.7 could be expressed in any of these ways, among others:

date1	date2	
2450123.7	0.0	(JD method)
2451545.0	-1421.3	(J2000 method)
240000.5	50123.2	(MJD method)
2450123.5	0.2	(date & time method)

The JD method is the most natural and convenient to use in cases where the loss of several decimal digits of resolution is acceptable. The J2000 method is best matched to the way the argument is handled internally and will deliver the optimum resolution. The MJD method and the date & time methods are both good compromises between resolution and convenience.

- 2. The obliquity, in radians, is mean of date.
- 3. The result, which is in radians, operates in the following sense:

Greenwich apparent ST = GMST + equation of the equinoxes

4. The result is compatible with the IAU 2000 resolutions. For further details, see IERS Conventions 2003 and Capitaine *et al.* (2002).

- Capitaine, N., Wallace, P.T. & McCarthy, D.D., 2003, Astron. Astrophys., 406, 1135-1149.
- McCarthy, D.D., Petit, G. (eds.), 2004, IERS Conventions (2003), IERS Technical Note No. 32, BKG.

iauEe00a

\mathbf{CALL} :

d = iauEe00a (date1, date2);

ACTION :

Equation of the equinoxes, compatible with IAU 2000 resolutions.

GIVEN :

date1	double	TT as a two-part
date2	double	\dots Julian Date (Note 1)

RETURNED (function value) :

double equation of the equinoxes (Note 2)

NOTES :

1. The TT date date1+date2 is a Julian Date, apportioned in any convenient way between the arguments date1 and date2. For example, JD(TT) = 2450123.7 could be expressed in any of these ways, among others:

date1	date2	
2450123.7	0.0	(JD method)
2451545.0	-1421.3	(J2000 method)
2400000.5	50123.2	(MJD method)
2450123.5	0.2	(date & time method)

The JD method is the most natural and convenient to use in cases where the loss of several decimal digits of resolution is acceptable. The J2000 method is best matched to the way the argument is handled internally and will deliver the optimum resolution. The MJD method and the date & time methods are both good compromises between resolution and convenience.

2. The result, which is in radians, operates in the following sense:

Greenwich apparent ST = GMST + equation of the equinoxes

- 3. The result is compatible with the IAU 2000 resolutions. For further details, see IERS Conventions 2003 and Capitaine *et al.* (2002).
- 4. A faster, but slightly less accurate, result (about 1 mas) can be obtained by using instead the iauEe00b function.

- Capitaine, N., Wallace, P.T. & McCarthy, D.D., 2003, Astron. Astrophys., 406, 1135-1149.
- McCarthy, D.D., Petit, G. (eds.), 2004, IERS Conventions (2003), IERS Technical Note No. 32, BKG.

iauEe00b

iauEe00b

$\mathbf{CALL} \ :$

d = iauEe00b (date1, date2);

ACTION :

Equation of the equinoxes, compatible with IAU 2000 resolutions but using the truncated nutation model IAU 2000B.

\mathbf{GIVEN} :

date1	double	TT as a two-part
date2	double	\dots Julian Date (Note 1)

RETURNED (function value) :

double equation of the equinoxes (Note 2)

NOTES :

1. The TT date date1+date2 is a Julian Date, apportioned in any convenient way between the arguments date1 and date2. For example, JD(TT) = 2450123.7 could be expressed in any of these ways, among others:

date1	date2	
2450123.7	0.0	(JD method)
2451545.0	-1421.3	(J2000 method)
240000.5	50123.2	(MJD method)
2450123.5	0.2	(date & time method)

The JD method is the most natural and convenient to use in cases where the loss of several decimal digits of resolution is acceptable. The J2000 method is best matched to the way the argument is handled internally and will deliver the optimum resolution. The MJD method and the date & time methods are both good compromises between resolution and convenience.

2. The result, which is in radians, operates in the following sense:

Greenwich apparent ST = GMST + equation of the equinoxes

3. The result is compatible with the IAU 2000 resolutions except that accuracy has been compromised (1 mas) for the sake of speed. For further details, see McCarthy & Luzum (2003), IERS Conventions 2003 and Capitaine *et al.* (2003).

- Capitaine, N., Wallace, P.T. & McCarthy, D.D., 2003, Astron. Astrophys., 406, 1135-1149.
- McCarthy, D.D. & Luzum, B.J., 2003, Celestial Mechanics & Dynamical Astronomy, 85, 37-49.
- McCarthy, D.D., Petit, G. (eds.), 2004, IERS Conventions (2003), IERS Technical Note No. 32, BKG.

iauEe06a

$\mathbf{CALL} \ :$

d = iauEe06a (date1, date2);

ACTION :

Equation of the equinoxes, compatible with IAU 2000 resolutions and IAU 2006/2000A precession-nutation.

GIVEN :

date1	double	TT as a two-part
date2	double	\dots Julian Date (Note 1)

RETURNED (function value) :

double equation of the equinoxes (Note 2)

NOTES :

1. The TT date date1+date2 is a Julian Date, apportioned in any convenient way between the arguments date1 and date2. For example, JD(TT) = 2450123.7 could be expressed in any of these ways, among others:

date2	
0.0	(JD method)
-1421.3	(J2000 method)
50123.2	(MJD method)
0.2	(date & time method)
	0.0 -1421.3 50123.2

The JD method is the most natural and convenient to use in cases where the loss of several decimal digits of resolution is acceptable. The J2000 method is best matched to the way the argument is handled internally and will deliver the optimum resolution. The MJD method and the date & time methods are both good compromises between resolution and convenience.

2. The result, which is in radians, operates in the following sense:

Greenwich apparent ST = GMST + equation of the equinoxes

REFERENCE :

McCarthy, D.D., Petit, G. (eds.), 2004, IERS Conventions (2003), IERS Technical Note No. 32, BKG.

iauEect00 eqn.equinoxes complementary terms, IAU 2000 iauEect00

\mathbf{CALL} :

d = iauEect00 (date1, date2);

ACTION :

Equation of the equinoxes complementary terms, consistent with IAU 2000 resolutions.

GIVEN :

date1	double	TT as a two-part
date2	double	\dots Julian Date (Note 1)

RETURNED (function value) :

double complementary terms (Note 2)

NOTES :

1. The TT date date1+date2 is a Julian Date, apportioned in any convenient way between the arguments date1 and date2. For example, JD(TT) = 2450123.7 could be expressed in any of these ways, among others:

date1	date2	
2450123.7	0.0	(JD method)
2451545.0	-1421.3	(J2000 method)
2400000.5	50123.2	(MJD method)
2450123.5	0.2	(date & time method)

The JD method is the most natural and convenient to use in cases where the loss of several decimal digits of resolution is acceptable. The J2000 method is best matched to the way the argument is handled internally and will deliver the optimum resolution. The MJD method and the date & time methods are both good compromises between resolution and convenience.

2. The "complementary terms" are part of the equation of the equinoxes (EE), classically the difference between apparent and mean Sidereal Time:

GAST = GMST + EE

with:

 $EE = \Delta \psi \cos \epsilon$

where $\Delta \psi$ is the nutation in longitude and ϵ is the obliquity of date. However, if the rotation of the Earth were constant in an inertial frame the classical formulation would lead to apparent irregularities in the UT1 time scale traceable to side-effects of precession-nutation. In order to eliminate these effects from UT1, "complementary terms" were introduced in 1994 (IAU, 1994) and took effect from 1997 (Capitaine & Gontier, 1993): GAST = GMST + CT + EE

By convention, the complementary terms are included as part of the equation of the equinoxes rather than as part of the mean Sidereal Time. This slightly compromises the "geometrical" interpretation of mean sidereal time but is otherwise inconsequential.

The present function computes CT in the above expression, compatible with IAU 2000 resolutions (Capitaine *et al.*, 2002, and IERS Conventions 2003).

- 1. Capitaine, N. & Gontier, A.-M., 1993, Astron.Astrophys., 275, 645-650.
- Capitaine, N., Wallace, P.T. & McCarthy, D.D., 2003, Astron. Astrophys., 406, 1135-1149.
- 3. IAU Resolution C7, Recommendation 3, 1994.
- 4. McCarthy, D.D., Petit, G. (eds.), 2004, IERS Conventions (2003), IERS Technical Note No. 32, BKG.

iauEo06a

iauEo06a

$\mathbf{CALL} \ :$

d = iauEo06a (date1, date2);

ACTION :

Equation of the origins, IAU 2006 precession and IAU 2000A nutation.

GIVEN :

date1	double	TT as a two-part
date2	double	\dots Julian Date (Note 1)

RETURNED (function value) :

double the equation of the origins in radians

NOTES :

1. The TT date date1+date2 is a Julian Date, apportioned in any convenient way between the arguments date1 and date2. For example, JD(TT) = 2450123.7 could be expressed in any of these ways, among others:

date1	date2	
2450123.7	0.0	(JD method)
2451545.0	-1421.3	(J2000 method)
2400000.5	50123.2	(MJD method)
2450123.5	0.2	(date & time method)
2400000.5	50123.2	(MJD method)

The JD method is the most natural and convenient to use in cases where the loss of several decimal digits of resolution is acceptable. The J2000 method is best matched to the way the argument is handled internally and will deliver the optimum resolution. The MJD method and the date & time methods are both good compromises between resolution and convenience.

2. The equation of the origins is the distance between the true equinox and the celestial intermediate origin and, equivalently, the difference between Earth rotation angle and Greenwich apparent sidereal time (ERA-GST). It comprises the precession (since J2000.0) in right ascension plus the equation of the equinoxes (including the small correction terms).

- 1. Capitaine, N. & Wallace, P.T., 2006, Astron. Astrophys., 450, 855-872.
- 2. Wallace, P.T. & Capitaine, N., 2006, Astron. Astrophys., 459, 981-985.

$\mathbf{CALL} \ :$

d = iauEors (rnpb, s);

ACTION :

Equation of the origins, given the classical NPB matrix and the quantity s.

GIVEN :

rnpb	double[3][3]	classical nutation \times precession \times bias matrix
s	double	the quantity s (the CIO locator) in radians

RETURNED :

double the equation of the origins in radians

NOTES :

1. The equation of the origins is the distance between the true equinox and the celestial intermediate origin and, equivalently, the difference between Earth rotation angle and Greenwich apparent sidereal time (ERA-GST). It comprises the precession (since J2000.0) in right ascension plus the equation of the equinoxes (including the small correction terms).

- 1. Capitaine, N. & Wallace, P.T., 2006, Astron. Astrophys., 450, 855-872.
- 2. Wallace, P.T. & Capitaine, N., 2006, Astron. Astrophys., 459, 981-985.

iauEqeq94

iauEqeq94

$\mathbf{CALL} \ :$

d = iauEqeq94 (date1, date2);

ACTION :

Equation of the equinoxes, IAU 1994 model.

GIVEN :

date1	double	TDB as a two-part
date2	double	\dots Julian Date (Note 1)

RETURNED (function value) :

double equation of the equinoxes (Note 2)

NOTES :

1. The TDB date date1+date2 is a Julian Date, apportioned in any convenient way between the arguments date1 and date2. For example, JD(TDB) = 2450123.7 could be expressed in any of these ways, among others:

date2	
0.0	(JD method)
-1421.3	(J2000 method)
50123.2	(MJD method)
0.2	(date & time method)
	-1421.3 50123.2

The JD method is the most natural and convenient to use in cases where the loss of several decimal digits of resolution is acceptable. The J2000 method is best matched to the way the argument is handled internally and will deliver the optimum resolution. The MJD method and the date & time methods are both good compromises between resolution and convenience.

2. The result, which is in radians, operates in the following sense:

Greenwich apparent ST = GMST + equation of the equinoxes

- 1. IAU Resolution C7, Recommendation 3, 1994.
- 2. Capitaine, N. & Gontier, A.-M., 1993, Astron. Astrophys., 275, 645-650.

iauEra00

iauEra00

$\mathbf{CALL} \ :$

d = iauEra00 (dj1, dj2);

ACTION :

Earth rotation angle (IAU 2000 model).

GIVEN :

dj1	double	UT1 as a two-part
dj2	double	\dots Julian Date (Note 1)

RETURNED (function value) :

double ERA in radians (Note 2)

NOTES :

1. The UT1 date dj1+dj2 is a Julian Date, apportioned in any convenient way between the arguments dj1 and dj2. For example, JD(UT1) = 2450123.7 could be expressed in any of these ways, among others:

date2	
0.0	(JD method)
-1421.3	(J2000 method)
50123.2	(MJD method)
0.2	(date & time method)
	0.0 -1421.3 50123.2

The JD method is the most natural and convenient to use in cases where the loss of several decimal digits of resolution is acceptable. The J2000 and MJD methods are good compromises between resolution and convenience. The date & time method is best matched to the algorithm used: maximum accuracy (or, at least, minimum noise) is delivered when the dj1 argument is for 0^h UT1 on the day in question and the dj2 argument lies in the range 0 to 1, or *vice versa*.

2. The algorithm is adapted from Expression 22 of Capitaine *et al.* 2000. The time argument has been expressed in days directly, and, to retain precision, integer contributions have been eliminated. The same formulation is given in IERS Conventions (2003), Chap. 5, Eq. 14.

- 1. Capitaine, N., Guinot, B. & McCarthy, D.D., 2000, Astron. Astrophys., 355, 398-405.
- McCarthy, D.D., Petit, G. (eds.), 2004, IERS Conventions (2003), IERS Technical Note No. 32, BKG.

iauFad03 mean elongation of Moon from Sun, IERS 2003 iauFad03

$\mathbf{CALL} \ :$

d = iauFad03 (t);

ACTION :

Fundamental argument, IERS Conventions (2003): mean elongation of the Moon from the Sun.

GIVEN :

t

double TDB, Julian centuries since J2000.0 (Note 1)

RETURNED (function value) :

double mean elongation of Moon from Sun, radians (Note 2)

NOTES :

- 1. Though t is strictly TDB, it is usually more convenient to use TT, which makes no significant difference.
- 2. The expression used is as adopted in IERS Conventions (2003) and is from Simon *et al.* (1994).

- 1. McCarthy, D.D., Petit, G. (eds.), 2004, IERS Conventions (2003), IERS Technical Note No. 32, BKG.
- Simon, J.-L., Bretagnon, P., Chapront, J., Chapront-Touzé, M., Francou, G & Laskar J., 1994, Astron.Astrophys., 282, 663-683.

iauFae03

$\mathbf{CALL} \ :$

d = iauFae03 (t);

ACTION :

Fundamental argument, IERS Conventions (2003): mean longitude of Earth.

GIVEN :

t double TDB, Julian centuries since J2000.0 (Note 1)

RETURNED (function value) :

double mean longitude of Earth, radians (Note 2)

NOTES :

- 1. Though t is strictly TDB, it is usually more convenient to use TT, which makes no significant difference.
- 2. The expression used is as adopted in IERS Conventions (2003) and comes from Souchay *et al.* (1999) after Simon *et al.* (1994).

- 1. McCarthy, D.D., Petit, G. (eds.), 2004, IERS Conventions (2003), IERS Technical Note No. 32, BKG.
- Simon, J.-L., Bretagnon, P., Chapront, J., Chapront-Touzé, M., Francou, G & Laskar J., 1994, Astron.Astrophys., 282, 663-683.
- Souchay, J., Loysel, B., Kinoshita, H., Folgueira, M., 1999, Astron.Astrophys.Supp.Ser. 135, 111.

$\mathbf{CALL} \ :$

d = iauFaf03 (t);

ACTION :

Fundamental argument, IERS Conventions (2003): mean longitude of the Moon minus mean longitude of the ascending node.

GIVEN :

t

double TDB, Julian centuries since J2000.0 (Note 1)

RETURNED (function value) :

double mean long. of Moon minus asc. node, radians (Note 2)

NOTES :

- 1. Though t is strictly TDB, it is usually more convenient to use TT, which makes no significant difference.
- 2. The expression used is as adopted in IERS Conventions (2003) and is from Simon *et al.* (1994).

- 1. McCarthy, D.D., Petit, G. (eds.), 2004, IERS Conventions (2003), IERS Technical Note No. 32, BKG.
- Simon, J.-L., Bretagnon, P., Chapront, J., Chapront-Touzé, M., Francou, G & Laskar J., 1994, Astron.Astrophys., 282, 663-683.

iauFaju03

$\mathbf{CALL} \ :$

d = iauFaju03 (t);

ACTION :

Fundamental argument, IERS Conventions (2003): mean longitude of Jupiter.

GIVEN :

t double TDB, Julian centuries since J2000.0 (Note 1)

RETURNED (function value) :

double mean longitude of Jupiter, radians (Note 2)

NOTES :

- 1. Though t is strictly TDB, it is usually more convenient to use TT, which makes no significant difference.
- 2. The expression used is as adopted in IERS Conventions (2003) and comes from Souchay *et al.* (1999) after Simon *et al.* (1994).

- 1. McCarthy, D.D., Petit, G. (eds.), 2004, IERS Conventions (2003), IERS Technical Note No. 32, BKG.
- Simon, J.-L., Bretagnon, P., Chapront, J., Chapront-Touzé, M., Francou, G & Laskar J., 1994, Astron.Astrophys., 282, 663-683.
- Souchay, J., Loysel, B., Kinoshita, H., Folgueira, M., 1999, Astron.Astrophys.Supp.Ser. 135, 111.

iauFal03

iauFal03

$\mathbf{CALL} \ :$

d = iauFal03 (t);

ACTION :

Fundamental argument, IERS Conventions (2003): mean anomaly of the Moon.

GIVEN :

t double TDB, Julian centuries since J2000.0 (Note 1)

RETURNED (function value) :

double mean anomaly of the Moon, radians (Note 2)

NOTES :

- 1. Though t is strictly TDB, it is usually more convenient to use TT, which makes no significant difference.
- 2. The expression used is as adopted in IERS Conventions (2003) and is from Simon *et al.* (1994).

- 1. McCarthy, D.D., Petit, G. (eds.), 2004, IERS Conventions (2003), IERS Technical Note No. 32, BKG.
- Simon, J.-L., Bretagnon, P., Chapront, J., Chapront-Touzé, M., Francou, G & Laskar J., 1994, Astron.Astrophys., 282, 663-683.

iauFalp03

iauFalp03

$\mathbf{CALL} \ :$

d = iauFalp03 (t);

ACTION :

Fundamental argument, IERS Conventions (2003): mean anomaly of the Sun.

GIVEN :

t double TDB, Julian centuries since J2000.0 (Note 1)

RETURNED (function value) :

double mean anomaly of the Sun, radians (Note 2)

\mathbf{NOTES} :

- 1. Though t is strictly TDB, it is usually more convenient to use TT, which makes no significant difference.
- 2. The expression used is as adopted in IERS Conventions (2003) and is from Simon *et al.* (1994).

- 1. McCarthy, D.D., Petit, G. (eds.), 2004, IERS Conventions (2003), IERS Technical Note No. 32, BKG.
- Simon, J.-L., Bretagnon, P., Chapront, J., Chapront-Touzé, M., Francou, G & Laskar J., 1994, Astron.Astrophys., 282, 663-683.

iauFama03 mean longitude of Mars, IERS 2003 iauFama03

$\mathbf{CALL} \ :$

d = iauFama03 (t);

ACTION :

Fundamental argument, IERS Conventions (2003): mean longitude of Mars.

GIVEN :

t double TDB, Julian centuries since J2000.0 (Note 1)

RETURNED (function value) :

double mean longitude of Mars, radians (Note 2)

NOTES :

- 1. Though t is strictly TDB, it is usually more convenient to use TT, which makes no significant difference.
- 2. The expression used is as adopted in IERS Conventions (2003) and comes from Souchay *et al.* (1999) after Simon *et al.* (1994).

- 1. McCarthy, D.D., Petit, G. (eds.), 2004, IERS Conventions (2003), IERS Technical Note No. 32, BKG.
- Simon, J.-L., Bretagnon, P., Chapront, J., Chapront-Touzé, M., Francou, G & Laskar J., 1994, Astron.Astrophys., 282, 663-683.
- Souchay, J., Loysel, B., Kinoshita, H., Folgueira, M., 1999, Astron.Astrophys.Supp.Ser. 135, 111.

iauFame03

$\mathbf{CALL} \ :$

d = iauFame03 (t);

ACTION :

Fundamental argument, IERS Conventions (2003): mean longitude of Mercury.

GIVEN :

t double TDB, Julian centuries since J2000.0 (Note 1)

RETURNED (function value) :

double mean longitude of Mercury, radians (Note 2)

NOTES :

- 1. Though t is strictly TDB, it is usually more convenient to use TT, which makes no significant difference.
- 2. The expression used is as adopted in IERS Conventions (2003) and comes from Souchay *et al.* (1999) after Simon *et al.* (1994).

- 1. McCarthy, D.D., Petit, G. (eds.), 2004, IERS Conventions (2003), IERS Technical Note No. 32, BKG.
- Simon, J.-L., Bretagnon, P., Chapront, J., Chapront-Touzé, M., Francou, G & Laskar J., 1994, Astron.Astrophys., 282, 663-683.
- Souchay, J., Loysel, B., Kinoshita, H., Folgueira, M., 1999, Astron.Astrophys.Supp.Ser. 135, 111.

iauFane03 mean longitude of Neptune, IERS 2003 iauFane03

$\mathbf{CALL} \ :$

d = iauFane03 (t);

ACTION :

Fundamental argument, IERS Conventions (2003): mean longitude of Neptune.

GIVEN :

t double TDB, Julian centuries since J2000.0 (Note 1)

RETURNED (function value) :

double mean longitude of Neptune, radians (Note 2)

NOTES :

- 1. Though t is strictly TDB, it is usually more convenient to use TT, which makes no significant difference.
- 2. The expression used is as adopted in IERS Conventions (2003) and comes from Souchay *et al.* (1999) after Simon *et al.* (1994).

- 1. McCarthy, D.D., Petit, G. (eds.), 2004, IERS Conventions (2003), IERS Technical Note No. 32, BKG.
- Simon, J.-L., Bretagnon, P., Chapront, J., Chapront-Touzé, M., Francou, G & Laskar J., 1994, Astron.Astrophys., 282, 663-683.
- Souchay, J., Loysel, B., Kinoshita, H., Folgueira, M., 1999, Astron.Astrophys.Supp.Ser. 135, 111.

$\mathbf{CALL} \ :$

d = iauFaom03 (t);

ACTION :

Fundamental argument, IERS Conventions (2003): mean longitude of the Moon's ascending node.

GIVEN :

t

d TDB, Julian centuries since J2000.0 (Note 1)

RETURNED (function value) :

double mean long. of Moon's asc. node, radians (Note 2)

NOTES :

- 1. Though t is strictly TDB, it is usually more convenient to use TT, which makes no significant difference.
- 2. The expression used is as adopted in IERS Conventions (2003) and is from Simon *et al.* (1994).

- 1. McCarthy, D.D., Petit, G. (eds.), 2004, IERS Conventions (2003), IERS Technical Note No. 32, BKG.
- Simon, J.-L., Bretagnon, P., Chapront, J., Chapront-Touzé, M., Francou, G & Laskar J., 1994, Astron.Astrophys., 282, 663-683.

iauFapa03 general precession in longitude, IERS 2003 iauFapa03

$\mathbf{CALL} \ :$

d = iauFapa03 (t);

ACTION :

Fundamental argument, IERS Conventions (2003): general accumulated precession in longitude.

GIVEN :

t

double TDB, Julian centuries since J2000.0 (Note 1)

RETURNED (function value) :

double general precession in longitude, radians (Note 2)

NOTES :

- 1. Though t is strictly TDB, it is usually more convenient to use TT, which makes no significant difference.
- 2. The expression used is as adopted in IERS Conventions (2003). It is taken from Kinoshita & Souchay (1990) and comes originally from Lieske *et al.* (1977).

- 1. Kinoshita, H. & Souchay, J., 1990, Celest.Mech.Dyn.Astron., 48, 187.
- Lieske, J.H., Lederle, T., Fricke, W. & Morando, B., 1977, Astron.Astrophys., 58, 1-16.
- McCarthy, D.D., Petit, G. (eds.), 2004, IERS Conventions (2003), IERS Technical Note No. 32, BKG.

iauFasa03

$\mathbf{CALL} \ :$

d = iauFasa03 (t);

ACTION :

Fundamental argument, IERS Conventions (2003): mean longitude of Saturn.

GIVEN :

t double TDB, Julian centuries since J2000.0 (Note 1)

RETURNED (function value) :

double mean longitude of Saturn, radians (Note 2)

NOTES :

- 1. Though t is strictly TDB, it is usually more convenient to use TT, which makes no significant difference.
- 2. The expression used is as adopted in IERS Conventions (2003) and comes from Souchay *et al.* (1999) after Simon *et al.* (1994).

- 1. McCarthy, D.D., Petit, G. (eds.), 2004, IERS Conventions (2003), IERS Technical Note No. 32, BKG.
- Simon, J.-L., Bretagnon, P., Chapront, J., Chapront-Touzé, M., Francou, G & Laskar J., 1994, Astron.Astrophys., 282, 663-683.
- Souchay, J., Loysel, B., Kinoshita, H., Folgueira, M., 1999, Astron.Astrophys.Supp.Ser. 135, 111.

iauFaur03 mean longitude of Uranus, IERS 2003 iauFaur03

$\mathbf{CALL} \ :$

d = iauFaur03 (t);

ACTION :

Fundamental argument, IERS Conventions (2003): mean longitude of Uranus.

GIVEN :

t double TDB, Julian centuries since J2000.0 (Note 1)

RETURNED (function value) :

double mean longitude of Uranus, radians (Note 2)

NOTES :

- 1. Though t is strictly TDB, it is usually more convenient to use TT, which makes no significant difference.
- 2. The expression used is as adopted in IERS Conventions (2003) and comes from Souchay *et al.* (1999) after Simon *et al.* (1994).

- 1. McCarthy, D.D., Petit, G. (eds.), 2004, IERS Conventions (2003), IERS Technical Note No. 32, BKG.
- Simon, J.-L., Bretagnon, P., Chapront, J., Chapront-Touzé, M., Francou, G & Laskar J., 1994, Astron.Astrophys., 282, 663-683.
- Souchay, J., Loysel, B., Kinoshita, H., Folgueira, M., 1999, Astron.Astrophys.Supp.Ser. 135, 111.

iauFave03

$\mathbf{CALL} \ :$

d = iauFave03 (t);

ACTION :

Fundamental argument, IERS Conventions (2003): mean longitude of Venus.

GIVEN :

t double TDB, Julian centuries since J2000.0 (Note 1)

RETURNED (function value) :

double mean longitude of Venus, radians (Note 2)

NOTES :

- 1. Though t is strictly TDB, it is usually more convenient to use TT, which makes no significant difference.
- 2. The expression used is as adopted in IERS Conventions (2003) and comes from Souchay *et al.* (1999) after Simon *et al.* (1994).

- 1. McCarthy, D.D., Petit, G. (eds.), 2004, IERS Conventions (2003), IERS Technical Note No. 32, BKG.
- Simon, J.-L., Bretagnon, P., Chapront, J., Chapront-Touzé, M., Francou, G & Laskar J., 1994, Astron.Astrophys., 282, 663-683.
- Souchay, J., Loysel, B., Kinoshita, H., Folgueira, M., 1999, Astron.Astrophys.Supp.Ser. 135, 111.

iauFw2m

iauFw2m

\mathbf{CALL} :

iauFw2m (gamb, phib, psi, eps, r);

ACTION :

Form rotation matrix given the Fukushima-Williams angles.

GIVEN :

gamb	double	F-W angle $\bar{\gamma}$ (radians)
phib	double	F-W angle $\bar{\phi}$ (radians)
psi	double	F-W angle ψ (radians)
eps	double	F-W angle ϵ (radians)

RETURNED :

double[3][3] rotation matrix

NOTES :

r

1. Naming the following points:

$$\begin{split} \mathbf{e} &= J2000.0 \text{ ecliptic pole,} \\ \mathbf{p} &= \mathrm{GCRS pole,} \\ \mathbf{E} &= \mathrm{ecliptic pole of date and} \\ \mathbf{P} &= \mathrm{CIP,} \end{split}$$

the four Fukushima-Williams angles are as follows:

 $\begin{aligned} \gamma &= epE \\ \phi &= pE \\ \psi &= pEP \\ \epsilon &= EP \end{aligned}$

2. The matrix representing the combined effects of frame bias, precession and nutation is:

 $\mathbf{N} \mathbf{P} \mathbf{B} = \mathbf{R}_1(-\epsilon) \mathbf{R}_3(-\psi) \mathbf{R}_1(\bar{\phi}) \mathbf{R}_3(\bar{\gamma})$

- 3. The present function can construct three different matrices, depending on which angles are supplied as the arguments gamb, phib, psi and eps:
 - To obtain the **NPB** matrix, first generate the four precession angles known conventionally as $\bar{\gamma}$, $\bar{\phi}$, $\bar{\psi}$ and ϵ_A , then generate the nutation components $\Delta \psi$ and $\Delta \epsilon$ and add them to $\bar{\psi}$ and ϵ_A , and finally call the present function using those four angles as arguments.
 - To obtain the ${\bf P}\,{\bf B}$ matrix, generate the four precession angles and call the present function.
 - To obtain the **B** matrix, generate the four precession angles for date J2000.0 and call the present function.

The nutation-only and precession-only matrices can if necessary be obtained by combining these three appropriately.

- 1. Capitaine, N. & Wallace, P.T., 2006, Astron. Astrophys., $\mathbf{450},\,855.$
- 2. Hilton, J. et al., 2006, Celest.Mech.Dyn.Astron., 94, 351.

iauFw2xy

iauFw2xy

$\mathbf{CALL} \ :$

iauFw2xy (gamb, phib, psi, eps, x, y);

ACTION :

CIP X, Y given Fukushima-Williams bias-precession-nutation angles.

GIVEN :

gamb	double	F-W angle $\bar{\gamma}$ (radians)
phib	double	F-W angle $\bar{\phi}$ (radians)
psi	double	F-W angle ψ (radians)
eps	double	F-W angle ϵ (radians)

RETURNED :

x,y double	CIP	unit	vector	X,	Y
------------	----------------------	-----------------------	--------	----	---

NOTES :

1. Naming the following points:

e = J2000.0 ecliptic pole, p = GCRS pole,

- $\mathbf{E} = \text{ecliptic pole of date and}$
- P = CIP,

the four Fukushima-Williams angles are as follows:

- $\begin{aligned} \gamma &= \mathrm{epE} \\ \phi &= \mathrm{pE} \\ \psi &= \mathrm{pEP} \\ \epsilon &= \mathrm{EP} \end{aligned}$
- 2. The matrix representing the combined effects of frame bias, precession and nutation is:

 $\mathbf{N} \mathbf{P} \mathbf{B} = \mathbf{R}_1(-\epsilon) \,\mathbf{R}_3(-\psi) \,\mathbf{R}_1(\bar{\phi}) \,\mathbf{R}_3(\bar{\gamma})$

The returned values x, y are elements [2][0] and [2][1] of the matrix. Near J2000.0, they are essentially angles in radians.

REFERENCE :

Hilton, J. et al., 2006, Celest.Mech.Dyn.Astron., 94, 351.

iauGmst00

iauGmst00

$\mathbf{CALL} \ :$

d = iauGmst00 (uta, utb, tta, ttb);

ACTION :

Greenwich Mean Sidereal Time (model consistent with IAU 2000 resolutions).

GIVEN :

uta, utb	double	UT1 as a two-part Julian Date (Notes $1,2$)
tta, ttb	double	TT as a two-part Julian Date (Notes $1,2$)

RETURNED (function value) :

double Greenwich mean sidereal time (radians)

NOTES :

1. The UT1 and TT dates uta+utb and tta+ttb respectively, are both Julian Dates, apportioned in any convenient way between the argument pairs. For example, JD(UT1) = 2450123.7 could be expressed in any of these ways, among others:

uta	utb	
2450123.7	0.0	(JD method)
2451545.0	-1421.3	(J2000 method)
2400000.5	50123.2	(MJD method)
2450123.5	0.2	(date & time method)

The JD method is the most natural and convenient to use in cases where the loss of several decimal digits of resolution is acceptable (in the case of UT; the TT is not at all critical in this respect). The J2000 and MJD methods are good compromises between resolution and convenience. For UT, the date & time method is best matched to the algorithm that is used by the Earth Rotation Angle function, called internally: maximum accuracy (or, at least, minimum noise) is delivered when the uta argument is for 0^h UT1 on the day in question and the utb argument lies in the range 0 to 1, or vice versa.

- 2. Both UT1 and TT are required, UT1 to predict the Earth rotation and TT to predict the effects of precession. If UT1 is used for both purposes, errors of order 100μ as result.
- 3. This GMST is compatible with the IAU 2000 resolutions and must be used only in conjunction with other IAU 2000 compatible components such as precession-nutation and equation of the equinoxes.
- 4. The result is returned in the range 0 to 2π .
- 5. The algorithm is from Capitaine et al. (2003) and IERS Conventions 2003.

- Capitaine, N., Wallace, P.T. & McCarthy, D.D., 2003, Astron. Astrophys., 406, 1135-1149.
- McCarthy, D.D., Petit, G. (eds.), 2004, IERS Conventions (2003), IERS Technical Note No. 32, BKG.

iauGmst06 Greenwich mean sidereal time, IAU 2006 iauGmst06

$\mathbf{CALL} \ :$

d = iauGmst06 (uta, utb, tta, ttb);

ACTION :

Greenwich mean sidereal time (consistent with IAU 2006 precession).

GIVEN :

uta, utb	double	UT1 as a two-part Julian Date (Notes $1,2$)
tta, ttb	double	TT as a two-part Julian Date (Notes $1,2$)

RETURNED (function value) :

double Greenwich mean sidereal time (radians)

NOTES :

1. The UT1 and TT dates uta+utb and tta+ttb respectively, are both Julian Dates, apportioned in any convenient way between the argument pairs. For example, JD(UT1) = 2450123.7 could be expressed in any of these ways, among others:

uta	utb	
2450123.7	0.0	(JD method)
2451545.0	-1421.3	(J2000 method)
2400000.5	50123.2	(MJD method)
2450123.5	0.2	(date & time method)

The JD method is the most natural and convenient to use in cases where the loss of several decimal digits of resolution is acceptable (in the case of UT; the TT is not at all critical in this respect). The J2000 and MJD methods are good compromises between resolution and convenience. For UT, the date & time method is best matched to the algorithm that is used by the Earth Rotation Angle function, called internally: maximum accuracy (or, at least, minimum noise) is delivered when the uta argument is for $0^{\rm h}$ UT1 on the day in question and the utb argument lies in the range 0 to 1, or vice versa.

- 2. Both UT1 and TT are required, UT1 to predict the Earth rotation and TT to predict the effects of precession. If UT1 is used for both purposes, errors of order 100μ as result.
- 3. This GMST is compatible with the IAU 2006 precession and must not be used with other precession models.
- 4. The result is returned in the range 0 to 2π .

REFERENCE :

Capitaine, N., Wallace, P.T. & Chapront, J., 2003, Astron. Astrophys. 432, 355.

iauGmst82

iauGmst82

$\mathbf{CALL} \ :$

d = iauGmst82 (dj1, dj2);

ACTION :

Universal Time to Greenwich Mean Sidereal Time (IAU 1982 model).

GIVEN :

dj1, dj2 d UT1 as a two-part Julian Date (see notes)

RETURNED (function value) :

double Greenwich mean sidereal time (radians)

NOTES :

1. The UT1 dj1+dj2 is a Julian Date, apportioned in any convenient way between the two arguments. For example,

JD(UT1) = 2450123.7 could be expressed in any of these ways, among others:

dj1	dj2	
2450123.7	0.0	(JD method)
2451545.0	-1421.3	(J2000 method)
2400000.5	50123.2	(MJD method)
2450123.5	0.2	(date & time method)

The JD method is the most natural and convenient to use in cases where the loss of several decimal digits of resolution is acceptable (in the case of UT; the TT is not at all critical in this respect). The J2000 and MJD methods are good compromises between resolution and convenience. For UT, the date & time method is best matched to the algorithm that is used by the Earth Rotation Angle function, called internally: maximum accuracy (or, at least, minimum noise) is delivered when the dj1 argument is for 0^h UT1 on the day in question and the dj2 argument lies in the range 0 to 1, or *vice versa*.

- 2. The algorithm is based on the IAU 1982 expression. This is always described as giving the GMST at 0^h UT1. In fact, it gives the difference between the GMST and the UT1, the steady 4-minutes-per-day drawing-ahead of ST with respect to UT. When whole days are ignored, the expression happens to equal the GMST at 0^h UT1 each day.
- 3. In this function, the entire UT1 (the sum of the two arguments dj1 and dj2) is used directly as the argument for the standard formula, the constant term of which is adjusted by 12 hours to take account of the noon phasing of Julian Date. The UT1 is then added, but omitting whole days to conserve accuracy.
- 4. The result is returned in the range 0 to 2π .

- 1. Transactions of the International Astronomical Union, XVIII B, 67 (1983).
- Aoki, S., Guinot B., Kaplan, G.H., Kinoshita, H., McCarthy, D.D. & Seidelmann, P.K., 1982, Astron.Astrophys., 105, 359-361.

iauGst00a Greenwich Apparent Sidereal Time, IAU 2000A iauGst00a

$\mathbf{CALL} \ :$

d = iauGst00a (uta, utb, tta, ttb);

ACTION :

Greenwich Apparent Sidereal Time (consistent with IAU 2000 resolutions).

GIVEN :

uta, utb	double	UT1 as a two-part Julian Date (Notes $1,2$)
tta, ttb	double	TT as a two-part Julian Date (Notes $1,2$)

RETURNED (function value) :

double Greenwich apparent sidereal time (radians)

NOTES :

 The UT1 and TT dates uta+utb and tta+ttb respectively, are both Julian Dates, apportioned in any convenient way between the argument pairs. For example, JD(UT1) = 2450123.7 could be expressed in any of these ways, among others:

uta	utb	
2450123.7	0.0	(JD method)
2451545.0	-1421.3	(J2000 method)
2400000.5	50123.2	(MJD method)
2450123.5	0.2	(date & time method)

The JD method is the most natural and convenient to use in cases where the loss of several decimal digits of resolution is acceptable (in the case of UT; the TT is not at all critical in this respect). The J2000 and MJD methods are good compromises between resolution and convenience. For UT, the date & time method is best matched to the algorithm that is used by the Earth Rotation Angle function, called internally: maximum accuracy (or, at least, minimum noise) is delivered when the uta argument is for $0^{\rm h}$ UT1 on the day in question and the utb argument lies in the range 0 to 1, or vice versa.

- 2. Both UT1 and TT are required, UT1 to predict the Earth rotation and TT to predict the effects of precession. If UT1 is used for both purposes, errors of order 100μ as result.
- 3. This GAST is compatible with the IAU 2000 resolutions and must be used only in conjunction with other IAU 2000 compatible components such as precession-nutation.
- 4. The result is returned in the range 0 to 2π .
- 5. The algorithm is from Capitaine *et al.* (2003) and IERS Conventions 2003.

- Capitaine, N., Wallace, P.T. & McCarthy, D.D., 2003, Astron. Astrophys., 406, 1135-1149.
- McCarthy, D.D., Petit, G. (eds.), 2004, IERS Conventions (2003), IERS Technical Note No. 32, BKG.

iauGst00b Greenwich Apparent Sidereal Time, IAU 2000B iauGst00b

$\mathbf{CALL} \ :$

d = iauGst00b (uta, utb);

ACTION :

Greenwich Apparent Sidereal Time (consistent with IAU 2000 resolutions but using the truncated nutation model IAU 2000B).

ACTION :

Greenwich Apparent Sidereal Time (consistent with IAU 2000 resolutions).

GIVEN :

uta,utb double UT1 as a two-part Julian Date (Notes 1,2)

RETURNED (function value) :

double Greenwich apparent sidereal time (radians)

NOTES :

1. The UT1 date uta+utb is a Julian Date, apportioned in any convenient way between the two arguments. For example, JD(UT1) = 2450123.7 could be expressed in any of these ways, among others:

uta	utb	
2450123.7	0.0	(JD method)
2451545.0	-1421.3	(J2000 method)
2400000.5	50123.2	(MJD method)
2450123.5	0.2	(date & time method)

The JD method is the most natural and convenient to use in cases where the loss of several decimal digits of resolution is acceptable (in the case of UT; the TT is not at all critical in this respect). The J2000 and MJD methods are good compromises between resolution and convenience. For UT, the date & time method is best matched to the algorithm that is used by the Earth Rotation Angle function, called internally: maximum accuracy (or, at least, minimum noise) is delivered when the uta argument is for $0^{\rm h}$ UT1 on the day in question and the utb argument lies in the range 0 to 1, or vice versa.

- 2. The result is compatible with the IAU 2000 resolutions, except that accuracy has been compromised for the sake of speed and convenience in two respects:
 - UT is used instead of TDB (or TT) to compute the precession component of GMST and the equation of the equinoxes. This results in errors of order 0.1 mas at present.
 - The IAU 2000B abridged nutation model (McCarthy & Luzum, 2003) is used, introducing errors of up to 1 mas.
- 3. This GAST is compatible with the IAU 2000 resolutions and must be used only in conjunction with other IAU 2000 compatible components such as precession-nutation.
- 4. The result is returned in the range 0 to 2π .
- 5. The algorithm is from Capitaine *et al.* (2003) and IERS Conventions 2003.

- Capitaine, N., Wallace, P.T. & McCarthy, D.D., 2003, Astron. Astrophys., 406, 1135-1149.
- McCarthy, D.D. & Luzum, B.J., 2003, Celestial Mechanics & Dynamical Astronomy, 85, 37-49.
- 3. McCarthy, D.D., Petit, G. (eds.), 2004, IERS Conventions (2003), IERS Technical Note No. 32, BKG.

iauGst06

iauGst06

$\mathbf{CALL} \ :$

d = iauGst06 (uta, utb, tta, ttb, rnpb);

ACTION :

Greenwich apparent sidereal time, IAU 2006, given the NPB matrix.

GIVEN :

uta, utb	double	UT1 as a two-part Julian Date (Notes $1,2$)
tta, ttb	double	TT as a two-part Julian Date (Notes $1,2$)
rnpb	double[3][3]	nutation \times precession \times bias matrix

RETURNED (function value) :

double Greenwich apparent sidereal time (radians)

NOTES :

1. The UT1 and TT dates uta+utb and tta+ttb respectively, are both Julian Dates, apportioned in any convenient way between the argument pairs. For example, JD(UT1) = 2450123.7 could be expressed in any of these ways, among others:

uta	utb	
2450123.7	0.0	(JD method)
2451545.0	-1421.3	(J2000 method)
2400000.5	50123.2	(MJD method)
2450123.5	0.2	(date & time method)

The JD method is the most natural and convenient to use in cases where the loss of several decimal digits of resolution is acceptable (in the case of UT; the TT is not at all critical in this respect). The J2000 and MJD methods are good compromises between resolution and convenience. For UT, the date & time method is best matched to the algorithm that is used by the Earth Rotation Angle function, called internally: maximum accuracy (or, at least, minimum noise) is delivered when the uta argument is for 0^h UT1 on the day in question and the utb argument lies in the range 0 to 1, or vice versa.

- 2. Both UT1 and TT are required, UT1 to predict the Earth rotation and TT to predict the effects of precession-nutation. If UT1 is used for both purposes, errors of order 100μ as result.
- 3. Although the function uses the IAU 2006 series for s + XY/2, it is otherwise independent of the precession-nutation model and can in practice be used with any equinox-based NPB matrix.
- 4. The result is returned in the range 0 to 2π .

REFERENCE :

Wallace, P.T. & Capitaine, N., 2006, Astron. Astrophys., 459, 981-985.

iauGst06a Greenwich Appt. Sidereal Time, IAU 2006/2000A iauGst06a

$\mathbf{CALL} \ :$

iauGst06a (uta, utb, tta, ttb);

ACTION :

Greenwich apparent sidereal time (consistent with IAU 2000 and 2006 resolutions).

GIVEN :

uta, utb	double	UT1 as a two-part Julian Date (Notes $1,2$)
tta, ttb	double	TT as a two-part Julian Date (Notes $1,2$)

RETURNED (function value) :

double Greenwich apparent sidereal time (radians)

NOTES :

1. The UT1 and TT dates uta+utb and tta+ttb respectively, are both Julian Dates, apportioned in any convenient way between the argument pairs. For example, JD(UT1) = 2450123.7 could be expressed in any of these ways, among others:

uta	utb	
2450123.7	0.0	(JD method)
2451545.0	-1421.3	(J2000 method)
2400000.5	50123.2	(MJD method)
2450123.5	0.2	(date & time method)

The JD method is the most natural and convenient to use in cases where the loss of several decimal digits of resolution is acceptable (in the case of UT; the TT is not at all critical in this respect). The J2000 and MJD methods are good compromises between resolution and convenience. For UT, the date & time method is best matched to the algorithm that is used by the Earth Rotation Angle function, called internally: maximum accuracy (or, at least, minimum noise) is delivered when the uta argument is for $0^{\rm h}$ UT1 on the day in question and the utb argument lies in the range 0 to 1, or vice versa.

- 2. Both UT1 and TT are required, UT1 to predict the Earth rotation and TT to predict the effects of precession. If UT1 is used for both purposes, errors of order 100μ as result.
- 3. This GAST is compatible with the IAU 2000/2006 resolutions and must be used only in conjunction with IAU 2006 precession and IAU 2000A nutation.
- 4. The result is returned in the range 0 to 2π .

REFERENCE :

Wallace, P.T. & Capitaine, N., 2006, Astron. Astrophys., 459, 981-985.

91

\mathbf{CALL} :

d = iauGst94 (uta, utb);

ACTION :

Greenwich Apparent Sidereal Time (consistent with IAU 1982/94 resolutions).

GIVEN :

uta, utb double UT1 as a two-part Julian Date (Notes 1,2)

RETURNED (function value) :

double Greenwich apparent sidereal time (radians)

NOTES :

1. The UT1 date uta+utb is a Julian Date, apportioned in any convenient way between the two arguments. For example, JD(UT1) = 2450123.7 could be expressed in any of these ways, among others:

uta	utb	
2450123.7	0.0	(JD method)
2451545.0	-1421.3	(J2000 method)
2400000.5	50123.2	(MJD method)
2450123.5	0.2	(date & time method)

The JD method is the most natural and convenient to use in cases where the loss of several decimal digits of resolution is acceptable (in the case of UT; the TT is not at all critical in this respect). The J2000 and MJD methods are good compromises between resolution and convenience. For UT, the date & time method is best matched to the algorithm that is used by the Earth Rotation Angle function, called internally: maximum accuracy (or, at least, minimum noise) is delivered when the uta argument is for $0^{\rm h}$ UT1 on the day in question and the utb argument lies in the range 0 to 1, or vice versa.

- 2. The result is compatible with the IAU 1982 and 1994 resolutions, except that accuracy has been compromised for the sake of convenience in that UT is used instead of TDB (or TT) to compute the equation of the equinoxes.
- 3. This GAST must be used only in conjunction with contemporaneous IAU standards such as 1976 precession, 1980 obliquity and 1982 nutation. It is not compatible with the IAU 2000 resolutions.
- 4. The result is returned in the range 0 to 2π .

- 1. Seidelmann, P.K. (Ed.) (1992), Explanatory Supplement to the Astronomical Almanac, University Science Books.
- 2. IAU Resolution C7, Recommendation 3, 1994.

8 FUNCTION SPECIFICATIONS

iauIr

iauIr

CALL :

iauIr (r);

ACTION :

Initialize an r-matrix to the identity matrix.

RETURNED :

r double[3][3] r-matrix

iauLteceq

$\mathbf{CALL} \ :$

iauLteceq (epj, dl, db, &dr, &dd);

ACTION :

Transformation from ecliptic coordinates (mean equinox and ecliptic of date) to ICRS RA,Dec, using a long-term precession model.

GIVEN :

epj	double	Julian epoch (TT)
dl, db	double	ecliptic longitude and latitude (radians)

RETURNED :

dr, dd	double*	ICRS right ascen	nsion and declination (radians)
--------	---------	------------------	---------------------------------

NOTES :

- 1. No assumptions are made about whether the coordinates represent starlight and embody astrometric effects such as parallax or aberration.
- 2. The transformation is approximately that from ecliptic longitude and latitude (mean equinox and ecliptic of date) to mean J2000.0 right ascension and declination, with only frame bias (always less than 25 mas) to disturb this classical picture.
- 3. The Vondrák *et al.* (2011, 2012) 400 millennia precession model agrees with the IAU 2006 precession at J2000.0 and stays within 100 microarcseconds during the 20th and 21st centuries. It is accurate to a few arcseconds throughout the historical period, worsening to a few tenths of a degree at the end of the \pm 200,000 year time span.

- Vondrák, J., Capitaine, N. and Wallace, P., 2011, New precession expressions, valid for long time intervals, Astron.Astrophys. 534, A22.
- Vondrák, J., Capitaine, N. and Wallace, P., 2012, New precession expressions, valid for long time intervals (Corrigendum), Astron.Astrophys. 541, C1.

iauLtecm ICRS to ecliptic matrix, long term precession iauLtecm

CALL :

iauLtecm (epj, rm);

ACTION :

Form the ICRS equatorial to ecliptic rotation matrix, long-term precession model.

GIVEN :

epj double Julian epoch (TT)

RETURNED :

rm double[3][3] ICRS to ecliptic rotation matrix

NOTES :

1. The matrix **rm** operates in the sense:

 $\mathbf{v}_{ecl} = \mathbf{R} \cdot \mathbf{v}_{ICRS}$

where **R** is the matrix **rm** returned by the present function, \mathbf{v}_{ICRS} is a vector with respect to ICRS right ascension and declination axes and \mathbf{v}_{ecl} is the same vector with respect to the (inertial) ecliptic and equinox of epoch epj.

- 2. \mathbf{v}_{ICRS} is a free vector, merely a direction, typically of unit magnitude, and not bound to any particular spatial origin, such as the Earth, Sun or SSB. No assumptions are made about whether it represents starlight and embodies astrometric effects such as parallax or aberration. The transformation is approximately that between mean J2000.0 right ascension and declination and ecliptic longitude and latitude, with only frame bias (always less than 25 mas) to disturb this classical picture.
- 3. The Vondrák *et al.* (2011, 2012) 400 millennia precession model agrees with the IAU 2006 precession at J2000.0 and stays within 100 microarcseconds during the 20th and 21st centuries. It is accurate to a few arcseconds throughout the historical period, worsening to a few tenths of a degree at the end of the \pm 200,000 year time span.

- Vondrák, J., Capitaine, N. and Wallace, P., 2011, New precession expressions, valid for long time intervals, Astron.Astrophys. 534, A22.
- Vondrák, J., Capitaine, N. and Wallace, P., 2012, New precession expressions, valid for long time intervals (Corrigendum), Astron.Astrophys. 541, C1.

iauLteqec

$\mathbf{CALL} \ :$

iauLteqec (epj, dr, dd, &dl, &db);

ACTION :

Transformation from ICRS RA,Dec to ecliptic coordinates (mean equinox and ecliptic of date), using a long-term precession model.

GIVEN :

epj	double	Julian epoch (TT)
dr, dd	double	ICRS right ascension and declination (radians)

RETURNED :

dl,db double* ecliptic longitude and latitude (radians)

NOTES :

- 1. No assumptions are made about whether the coordinates represent starlight and embody astrometric effects such as parallax or aberration.
- 2. The transformation is approximately that from mean J2000.0 right ascension and declination to ecliptic longitude and latitude (mean equinox and ecliptic of date), with only frame bias (always less than 25 mas) to disturb this classical picture.
- 3. The Vondrák *et al.* (2011, 2012) 400 millennia precession model agrees with the IAU 2006 precession at J2000.0 and stays within 100 microarcseconds during the 20th and 21st centuries. It is accurate to a few arcseconds throughout the historical period, worsening to a few tenths of a degree at the end of the \pm 200,000 year time span.

- Vondrák, J., Capitaine, N. and Wallace, P., 2011, New precession expressions, valid for long time intervals, Astron.Astrophys. 534, A22.
- Vondrák, J., Capitaine, N. and Wallace, P., 2012, New precession expressions, valid for long time intervals (Corrigendum), Astron.Astrophys. 541, C1.

iauLtp

iauLtp

$\mathbf{CALL} \ :$

iauLtp (epj, rp);

ACTION :

Form the long-term precession matrix.

GIVEN :

epj double Julian epoch (TT)

RETURNED :

rp double[3][3] precession matrix, J2000.0 to date

NOTES :

1. The matrix **rp** operates in the sense:

 $\mathbf{v}_{date} = \mathbf{R} \cdot \mathbf{v}_{J2000}$

where **R** is the matrix **rp** returned by the present function, \mathbf{v}_{J2000} is a vector with respect to the J2000.0 mean equator and equinox and \mathbf{v}_{date} is the same vector with respect to the mean equator and equinox of epoch epj.

2. The Vondrák *et al.* (2011, 2012) 400 millennia precession model agrees with the IAU 2006 precession at J2000.0 and stays within 100 microarcseconds during the 20th and 21st centuries. It is accurate to a few arcseconds throughout the historical period, worsening to a few tenths of a degree at the end of the \pm 200,000 year time span.

- Vondrák, J., Capitaine, N. and Wallace, P., 2011, New precession expressions, valid for long time intervals, Astron.Astrophys. 534, A22.
- Vondrák, J., Capitaine, N. and Wallace, P., 2012, New precession expressions, valid for long time intervals (Corrigendum), Astron.Astrophys. 541, C1.

iauLtpb

iauLtpb

$\mathbf{CALL} \ :$

iauLtpb (epj, rpb);

ACTION :

Form the long-term precession matrix, including ICRS frame bias.

GIVEN :

epj double Julian epoch (TT)

RETURNED :

rpb double[3][3] precession+bias matrix, J2000.0 to date

NOTES :

1. The matrix **rpb** operates in the sense:

 $\mathbf{v}_{date} = \mathbf{R} \cdot \mathbf{v}_{ICRS}$

where **R** is the matrix **rpb** returned by the present function, \mathbf{v}_{ICRS} is a vector with respect to the International Celestial Reference System and \mathbf{v}_{date} is the same vector with respect to the Celestial Intermediate Reference System at that date but with nutation neglected.

- 2. A first order frame bias formulation is used, of sub-microarcsecond accuracy compared with a full 3D rotation.
- 3. The Vondrák *et al.* (2011, 2012) 400 millennia precession model agrees with the IAU 2006 precession at J2000.0 and stays within 100 microarcseconds during the 20th and 21st centuries. It is accurate to a few arcseconds throughout the historical period, worsening to a few tenths of a degree at the end of the \pm 200,000 year time span.

- Vondrák, J., Capitaine, N. and Wallace, P., 2011, New precession expressions, valid for long time intervals, Astron.Astrophys. 534, A22.
- Vondrák, J., Capitaine, N. and Wallace, P., 2012, New precession expressions, valid for long time intervals (Corrigendum), Astron.Astrophys. 541, C1.

iauLtpecl

iauLtpecl

$\mathbf{CALL} \ :$

iauLtpecl (epj, vec);

ACTION :

The ecliptic pole at a given epoch, long-term precession model.

GIVEN :

epj double Julian epoch (TT)

RETURNED :

vec double[3] ecliptic pole unit vector

NOTES :

- 1. The returned vector is with respect to the J2000.0 mean equator and equinox.
- 2. The Vondrák *et al.* (2011, 2012) 400 millennia precession model agrees with the IAU 2006 precession at J2000.0 and stays within 100 microarcseconds during the 20th and 21st centuries. It is accurate to a few arcseconds throughout the historical period, worsening to a few tenths of a degree at the end of the \pm 200,000 year time span.

- Vondrák, J., Capitaine, N. and Wallace, P., 2011, New precession expressions, valid for long time intervals, Astron.Astrophys. 534, A22.
- Vondrák, J., Capitaine, N. and Wallace, P., 2012, New precession expressions, valid for long time intervals (Corrigendum), Astron.Astrophys. 541, C1.

$\mathbf{CALL} \ :$

iauLtpequ (epj, vec);

ACTION :

The celestial pole at a given epoch, long-term precession model.

GIVEN :

epj double Julian epoch (TT)

RETURNED :

vec double[3] celestial pole unit vector

NOTES :

- 1. The returned vector is with respect to the J2000.0 mean equator and equinox.
- 2. The Vondrák *et al.* (2011, 2012) 400 millennia precession model agrees with the IAU 2006 precession at J2000.0 and stays within 100 microarcseconds during the 20th and 21st centuries. It is accurate to a few arcseconds throughout the historical period, worsening to a few tenths of a degree at the end of the \pm 200,000 year time span.

- Vondrák, J., Capitaine, N. and Wallace, P., 2011, New precession expressions, valid for long time intervals, Astron.Astrophys. 534, A22.
- Vondrák, J., Capitaine, N. and Wallace, P., 2012, New precession expressions, valid for long time intervals (Corrigendum), Astron.Astrophys. 541, C1.

iauNum00a

nutation matrix, IAU 2000A

iauNum00a

\mathbf{CALL} :

iauNum00a (date1, date2, rmatn);

ACTION :

Form the matrix of nutation for a given date, IAU 2000A model.

GIVEN :

date1	double	TT as a two-part
date2	double	\dots Julian Date (Note 1)

RETURNED :

rmatn double[3][3] nutation matrix N

NOTES :

1. The TT date date1+date2 is a Julian Date, apportioned in any convenient way between the arguments date1 and date2. For example, JD(TT) = 2450123.7 could be expressed in any of these ways, among others:

date1	date2	
2450123.7	0.0	(JD method)
2451545.0	-1421.3	(J2000 method)
2400000.5	50123.2	(MJD method)
2450123.5	0.2	(date & time method)

The JD method is the most natural and convenient to use in cases where the loss of several decimal digits of resolution is acceptable. The J2000 method is best matched to the way the argument is handled internally and will deliver the optimum resolution. The MJD method and the date & time methods are both good compromises between resolution and convenience.

2. The matrix operates in the sense

 $\mathbf{v}_{\mathrm{true}} = \mathbf{N} \, \mathbf{v}_{\mathrm{mean}} \ ,$

where the p-vector \mathbf{v}_{true} is with respect to the true equatorial triad of date and the p-vector \mathbf{v}_{mean} is with respect to the mean equatorial triad of date.

3. A faster, but slightly less accurate, result (about 1 mas) can be obtained by using instead the iauNum00b function.

REFERENCE :

Seidelmann, P.K. (Ed.) (1992), Explanatory Supplement to the Astronomical Almanac, University Science Books, Section 3.222-3 (p114).

iauNum00b

iauNum00b

$\mathbf{CALL} \ :$

iauNum00b (date1, date2, rmatn);

ACTION :

Form the matrix of nutation for a given date, IAU 2000B model.

GIVEN :

date1	double	TT as a two-part
date2	double	Julian Date (Note 1)

RETURNED :

rmatn double[3][3] nutation matrix N

NOTES :

1. The TT date date1+date2 is a Julian Date, apportioned in any convenient way between the arguments date1 and date2. For example, JD(TT) = 2450123.7 could be expressed in any of these ways, among others:

date1	date2	
2450123.7	0.0	(JD method)
2451545.0	-1421.3	(J2000 method)
2400000.5	50123.2	(MJD method)
2450123.5	0.2	(date & time method)

The JD method is the most natural and convenient to use in cases where the loss of several decimal digits of resolution is acceptable. The J2000 method is best matched to the way the argument is handled internally and will deliver the optimum resolution. The MJD method and the date & time methods are both good compromises between resolution and convenience.

2. The matrix operates in the sense

 $\mathbf{v}_{\mathrm{true}} = \mathbf{N} \, \mathbf{v}_{\mathrm{mean}} \ ,$

where the p-vector \mathbf{v}_{true} is with respect to the true equatorial triad of date and the p-vector \mathbf{v}_{mean} is with respect to the mean equatorial triad of date.

3. The present function is faster, but slightly less accurate (about 1 mas), than the iauNum00a function.

REFERENCE :

Seidelmann, P.K. (Ed.) (1992), Explanatory Supplement to the Astronomical Almanac, University Science Books, Section 3.222-3 (p114).

iauNum06a

nutation matrix, IAU 2006/2000A

iauNum06a

$\mathbf{CALL} \ :$

iauNum06a (date1, date2, rmatn);

ACTION :

Form the matrix of nutation for a given date, IAU 2006/2000A model.

GIVEN :

date1	double	TT as a two-part
date2	double	\dots Julian Date (Note 1)

RETURNED :

rmatn double[3][3] nutation matrix N

NOTES :

1. The TT date date1+date2 is a Julian Date, apportioned in any convenient way between the arguments date1 and date2. For example, JD(TT) = 2450123.7 could be expressed in any of these ways, among others:

date1	date2	
2450123.7	0.0	(JD method)
2451545.0	-1421.3	(J2000 method)
2400000.5	50123.2	(MJD method)
2450123.5	0.2	(date & time method)

The JD method is the most natural and convenient to use in cases where the loss of several decimal digits of resolution is acceptable. The J2000 method is best matched to the way the argument is handled internally and will deliver the optimum resolution. The MJD method and the date & time methods are both good compromises between resolution and convenience.

2. The matrix operates in the sense

 $\mathbf{v}_{\mathrm{true}} = \mathbf{N} \, \mathbf{v}_{\mathrm{mean}} \ ,$

where the p-vector \mathbf{v}_{true} is with respect to the true equatorial triad of date and the p-vector \mathbf{v}_{mean} is with respect to the mean equatorial triad of date.

- 1. Capitaine, N., Wallace, P.T. & Chapront, J., 2003, Astron. Astrophys. 432, 355.
- 2. Wallace, P.T. & Capitaine, N., 2006, Astron. Astrophys., 459, 981-985.

iauNumat

iauNumat

$\mathbf{CALL} \ :$

iauNumat (epsa, dpsi, deps, rmatn);

ACTION :

Form the matrix of nutation, given $\Delta \psi$, $\Delta \epsilon$ and ϵ_A .

GIVEN :

epsa	double	mean obliquity of date ϵ_A (radians, Note 1)
dpsi	double	nutation in longitude $\Delta \psi$ (radians, Note 2)
deps	double	nutation in obliquity $\Delta \epsilon$ (radians, Note 2)

RETURNED :

rmatn double[3][3] nutation matrix (Note 3)

NOTES :

- 1. The supplied mean obliquity epsa, must be consistent with the precession-nutation models from which dpsi and deps were obtained.
- 2. The caller is responsible for providing the nutation components; they are in longitude and obliquity, in radians and are with respect to the equinox and ecliptic of date.
- 3. The matrix operates in the sense

 $\mathbf{v}_{\mathrm{true}} = \mathbf{N} \, \mathbf{v}_{\mathrm{mean}} \ ,$

where the p-vector \mathbf{v}_{true} is with respect to the true equatorial triad of date and the p-vector \mathbf{v}_{mean} is with respect to the mean equatorial triad of date.

REFERENCE :

Seidelmann, P.K. (Ed.) (1992), Explanatory Supplement to the Astronomical Almanac, University Science Books, Section 3.222-3 (p114).

iauNut00a

nutation, IAU 2000A

iauNut00a

CALL :

iauNut00a (date1, date2, &dpsi, &deps);

ACTION :

Nutation, IAU 2000A model (MHB2000 luni-solar and planetary nutation with free core nutation omitted).

GIVEN :

date1	double	TT as a two-part
date2	double	\dots Julian Date (Note 1)

RETURNED :

dpsi	double	nutation in longitude $\Delta \psi$ (radians, Note 2)
deps	double	nutation in obliquity $\Delta \epsilon$ (radians, Note 2)

NOTES :

1. The TT date date1+date2 is a Julian Date, apportioned in any convenient way between the arguments date1 and date2. For example, JD(TT) = 2450123.7 could be expressed in any of these ways, among others:

date1	date2	
2450123.7	0.0	(JD method)
2451545.0	-1421.3	(J2000 method)
2400000.5	50123.2	(MJD method)
2450123.5	0.2	(date & time method)

The JD method is the most natural and convenient to use in cases where the loss of several decimal digits of resolution is acceptable. The J2000 method is best matched to the way the argument is handled internally and will deliver the optimum resolution. The MJD method and the date & time methods are both good compromises between resolution and convenience.

2. The nutation components in longitude and obliquity are in radians and with respect to the equinox and ecliptic of date. The obliquity at J2000.0 is assumed to be the Lieske *et al.* (1977) value of 84381".448.

Both the luni-solar and planetary nutations are included. The latter are due to direct planetary nutations and the perturbations of the lunar and terrestrial orbits.

3. The function computes the MHB2000 nutation series with the associated corrections for planetary nutations. It is an implementation of the nutation part of the IAU 2000A precession- nutation model, formally adopted by the IAU General Assembly in 2000, namely MHB2000 (Mathews *et al.* 2002), but with the free core nutation (FCN – see Note 4) omitted.

- 4. The full MHB2000 model also contains contributions to the nutations in longitude and obliquity due to the free-excitation of the free-core-nutation during the period 1979-2000. These FCN terms, which are time-dependent and unpredictable, are **not** included in the present function and, if required, must be independently computed. With the FCN corrections included, the present function delivers a pole which is at current epochs accurate to a few hundred microarcseconds. The omission of FCN introduces further errors of about that size.
- 5. The present function provides classical nutation. The MHB2000 algorithm, from which it is adapted, deals also with (i) the offsets between the GCRS and mean poles and (ii) the adjustments in longitude and obliquity due to the changed precession rates. These additional topics, namely frame bias and precession adjustments, are supported by the SOFA functions iauBi00 and iau_PR00.
- 6. The MHB2000 algorithm also provides "total" nutations, comprising the arithmetic sum of the frame bias, precession adjustments, luni-solar nutation and planetary nutation. These total nutations can be used in combination with an existing IAU 1976 precession implementation, such as iau_PMAT76, to deliver GCRS-to-true predictions of sub-mas accuracy at current epochs. However, there are three shortcomings in the MHB2000 model that must be taken into account if more accurate or definitive results are required (see Wallace 2002):
 - (a) The MHB2000 total nutations are simply arithmetic sums, yet in reality the various components are successive Euler rotations. This slight lack of rigor leads to cross terms that exceed 1 mas after a century. The rigorous procedure is to form the GCRS-to-true rotation matrix by applying the bias, precession and nutation in that order.
 - (b) Although the MHB2000 precession adjustments $(\Delta \psi, \Delta \epsilon)$ are stated to be with respect to Lieske *et al.* (1977), the MHB2000 model does not specify which set of Euler angles are to be used and how the adjustments are to be applied. The most literal and straightforward procedure is to adopt the four-rotation

$$\mathbf{P} = \mathbf{R}_3(\chi_A) \ \mathbf{R}_1(-\omega_A) \ \mathbf{R}_3(-\psi_A) \ \mathbf{R}_1(\epsilon_0)$$

option, and to add $\Delta \psi$ to ψ_A and $\Delta \epsilon$ to both ω_A and ϵ_A .

(c) The MHB2000 model predates the determination by Chapront *et al.* (2002) of a 14.6 mas displacement between the J2000.0 mean equinox and the origin of the ICRS frame. It should, however, be noted that neglecting this displacement when calculating star coordinates does not lead to a 14.6 mas change in right ascension, only a small second-order distortion in the pattern of the precessionnutation effect.

For these reasons, the SOFA functions do not generate the "total nutations" directly, though they can of course easily be generated by calling iauBi00, iauPr00 and the present function and adding the results.

7. The MHB2000 model contains 41 instances where the same frequency appears multiple times, of which 38 are duplicates and three are triplicates. To keep the present code close to the original MHB algorithm, this small inefficiency has not been corrected.

REFERENCES :

- 1. Chapront, J., Chapront-Touzé, M. & Francou, G., 2002, Astron. Astrophys., 387, 700.
- Lieske, J.H., Lederle, T., Fricke, W. & Morando, B., 1977, Astron.Astrophys., 58, 1-16.
- Mathews, P.M., Herring, T.A., Buffet, B.A., 2002, J.Geophys.Res., 107, B4. The MHB2000 code itself was obtained on 2002 September 9 from ftp://maia.usno.navy.mil/conv2000/chapter5/IAU2000A.
- Simon, J.-L., Bretagnon, P., Chapront, J., Chapront-Touzé, M., Francou, G & Laskar J., 1994, Astron.Astrophys., 282, 663-683.
- Souchay, J., Loysel, B., Kinoshita, H., Folgueira, M., 1999, Astron.Astrophys.Supp.Ser. 135, 111.
- Wallace, P.T., 2002, Software for Implementing the IAU 2000 Resolutions, in IERS Workshop 5.1.

iauNut00b

CALL :

iauNut00b (date1, date2, &dpsi, &deps);

ACTION :

Nutation, IAU 2000B model.

GIVEN :

date1	double	TT as a two-part
date2	double	\dots Julian Date (Note 1)

RETURNED :

dpsi	double	nutation in longitude $\Delta \psi$ (radians, Note 2)
deps	double	nutation in obliquity $\Delta \epsilon$ (radians, Note 2)

NOTES :

1. The TT date date1+date2 is a Julian Date, apportioned in any convenient way between the arguments date1 and date2. For example, JD(TT) = 2450123.7 could be expressed in any of these ways, among others:

date2	
0.0	(JD method)
-1421.3	(J2000 method)
50123.2	(MJD method)
0.2	(date & time method)
	0.0 -1421.3 50123.2

The JD method is the most natural and convenient to use in cases where the loss of several decimal digits of resolution is acceptable. The J2000 method is best matched to the way the argument is handled internally and will deliver the optimum resolution. The MJD method and the date & time methods are both good compromises between resolution and convenience.

2. The nutation components in longitude and obliquity are in radians and with respect to the equinox and ecliptic of date. The obliquity at J2000.0 is assumed to be the Lieske *et al.* (1977) value of 84381".448. (The errors that result from using this function with the IAU 2006 value of 84381".406 can be neglected.)

The nutation model consists only of luni-solar terms, but includes also a fixed offset which compensates for certain long-period planetary terms (Note 7).

3. This function is an implementation of the IAU 2000B abridged nutation model formally adopted by the IAU General Assembly in 2000. The function computes the MHB_2000_SHORT luni-solar nutation series (Luzum 2001), but without the associated corrections for the precession rate adjustments and the offset between the GCRS and J2000.0 mean poles. 4. The full IAU 2000A (MHB2000) nutation model contains nearly 1400 terms. The IAU 2000B model (McCarthy & Luzum 2003) contains only 77 terms, plus additional simplifications, yet still delivers results of 1 mas accuracy at present epochs. This combination of accuracy and size makes the IAU 2000B abridged nutation model suitable for most practical applications.

The function delivers a pole accurate to 1 mas from 1900 to 2100 (usually better than 1 mas, very occasionally just outside 1 mas). The full IAU 2000A model, which is implemented in the function iau_NUT00A (q.v.), delivers considerably greater accuracy at current epochs; however, to realize this improved accuracy, corrections for the essentially unpredictable free-core-nutation (FCN) must also be included.

- 5. The present function provides classical nutation. The MHB2000 algorithm, from which it is adapted, deals also with (i) the offsets between the GCRS and mean poles and (ii) the adjustments in longitude and obliquity due to the changed precession rates. These additional topics, namely frame bias and precession adjustments, are supported by the SOFA functions iauBi00 and iauPr00.
- 6. The MHB_2000_SHORT algorithm also provides "total" nutations, comprising the arithmetic sum of the frame bias, precession adjustments, and nutation (luni-solar + planetary). These total nutations can be used in combination with an existing IAU 1976 precession implementation, such as iauPMat76, to deliver GCRS-to-true predictions of milliarcsecond accuracy at current epochs. However, for symmetry with the iauNut00a function (q.v. for the reasons), the SOFA functions do not generate the "total nutations" directly. Should they be required, they could of course easily be generated by calling iauBi00, iauPr00 and the present function and adding the results.
- 7. The IAU 2000B model includes "planetary bias" terms that are fixed in size but compensate for long-period nutations. The amplitudes quoted in McCarthy & Luzum (2003), namely $\Delta \psi = -1.5835$ mas and $\Delta \epsilon = +1.6339$ mas, are optimized for the "total nutations" method described in Note 6. The Luzum (2001) values used in this SOFA implementation, namely -0.135 mas and +0.388 mas, are optimized for the "rigorous" method, where frame bias, precession and nutation are applied separately and in that order. During the interval 1995-2050, the SOFA implementation delivers a maximum error of 1.001 mas (not including FCN).

REFERENCES :

- Lieske, J.H., Lederle, T., Fricke, W., Morando, B., 1977, Astron. Astrophys., 58, 1-2, 1-16.
- 2. Luzum, B., private communication, 2001 (Fortran code MHB_2000_SHORT).
- McCarthy, D.D. & Luzum, B.J., 2003, Celestial Mechanics & Dynamical Astronomy, 85, 37-49.
- Simon, J.-L., Bretagnon, P., Chapront, J., Chapront-Touzé, M., Francou, G & Laskar J., 1994, Astron.Astrophys., 282, 663-683.

iauNut06a

iauNut06a

$\mathbf{CALL} \ :$

iauNut06a (date1, date2, dpsi, deps);

ACTION :

IAU 2000A nutation with adjustments to match the IAU 2006 precession.

GIVEN :

date1	double	TT as a two-part
date2	double	\dots Julian Date (Note 1)

.

RETURNED :

dpsi	double	nutation in longitude $\Delta \psi$ (radians, Note 2)
deps	double	nutation in obliquity $\Delta \epsilon$ (radians, Note 2)

NOTES :

1. The TT date date1+date2 is a Julian Date, apportioned in any convenient way between the arguments date1 and date2. For example, JD(TT) = 2450123.7 could be expressed in any of these ways, among others:

date1	date2	
2450123.7	0.0	(JD method)
2451545.0	-1421.3	(J2000 method)
2400000.5	50123.2	(MJD method)
2450123.5	0.2	(date & time method)

The JD method is the most natural and convenient to use in cases where the loss of several decimal digits of resolution is acceptable. The J2000 method is best matched to the way the argument is handled internally and will deliver the optimum resolution. The MJD method and the date & time methods are both good compromises between resolution and convenience.

- 2. The nutation components in longitude and obliquity are in radians and with respect to the mean equinox and ecliptic of date, IAU 2006 precession model (Hilton *et al.*, 2006, Capitaine *et al.*, 2005).
- 3. The function first computes the IAU 2000A nutation, then applies adjustments for (i) the consequences of the change in obliquity from the IAU 1980 ecliptic to the IAU 2006 ecliptic and (ii) the secular variation in the Earth's dynamical form factor J2.
- 4. The present function provides classical nutation, complementing the IAU 2000 frame bias and IAU 2006 precession. It delivers a pole which is at current epochs accurate to a few tens of microarcseconds, apart from the free core nutation.

REFERENCES :

- 1. Chapront, J., Chapront-Touzé, M. & Francou, G., 2002, Astron. Astrophys., 387, 700.
- Lieske, J.H., Lederle, T., Fricke, W. & Morando, B., 1977, Astron.Astrophys., 58, 1-16.
- Mathews, P.M., Herring, T.A., Buffet, B.A., 2002, J.Geophys.Res., 107, B4. The MHB2000 code itself was obtained on 2002 September 9 from ftp://maia.usno.navy.mil/conv2000/chapter5/IAU2000A.
- Simon, J.-L., Bretagnon, P., Chapront, J., Chapront-Touzé, M., Francou, G & Laskar J., 1994, Astron.Astrophys., 282, 663-683.
- Souchay, J., Loysel, B., Kinoshita, H., Folgueira, M., 1999, Astron.Astrophys.Supp.Ser. 135, 111.
- Wallace, P.T., 2002, Software for Implementing the IAU 2000 Resolutions, in IERS Workshop 5.1.

iauNut80

$\mathbf{CALL} \ :$

iauNut80 (date1, date2, &dpsi, &deps);

ACTION :

Nutation, IAU 1980 model.

GIVEN :

date1	double	TT as a two-part
date2	double	Julian Date (Note 1)

RETURNED :

dpsi	double	nutation in longitude $\Delta \psi$ (radians, Note 2)
deps	double	nutation in obliquity $\Delta \epsilon$ (radians, Note 2)

NOTES :

1. The TT date date1+date2 is a Julian Date, apportioned in any convenient way between the arguments date1 and date2. For example, JD(TT) = 2450123.7 could be expressed in any of these ways, among others:

date1	date2	
2450123.7	0.0	(JD method)
2451545.0	-1421.3	(J2000 method)
240000.5	50123.2	(MJD method)
2450123.5	0.2	(date & time method)

The JD method is the most natural and convenient to use in cases where the loss of several decimal digits of resolution is acceptable. The J2000 method is best matched to the way the argument is handled internally and will deliver the optimum resolution. The MJD method and the date & time methods are both good compromises between resolution and convenience.

2. The nutation components are with respect to the ecliptic of date.

REFERENCE :

Seidelmann, P.K. (Ed.) (1992), Explanatory Supplement to the Astronomical Almanac, University Science Books, Section 3.222 (p111).

iauNutm80

nutation matrix, IAU 1980

iauNutm80

$\mathbf{CALL} \ :$

iauNutm80 (date1, date2, rmatn);

ACTION :

Form the matrix of nutation for a given date, IAU 1980 model.

GIVEN :

date1	double	TT as a two-part
date2	double	\dots Julian Date (Note 1)

RETURNED :

rmatn double[3][3] nutation matrix N

NOTES :

1. The TT date date1+date2 is a Julian Date, apportioned in any convenient way between the arguments date1 and date2. For example, JD(TT) = 2450123.7 could be expressed in any of these ways, among others:

date1	date2	
2450123.7	0.0	(JD method)
2451545.0	-1421.3	(J2000 method)
2400000.5	50123.2	(MJD method)
2450123.5	0.2	(date & time method)

The JD method is the most natural and convenient to use in cases where the loss of several decimal digits of resolution is acceptable. The J2000 method is best matched to the way the argument is handled internally and will deliver the optimum resolution. The MJD method and the date & time methods are both good compromises between resolution and convenience.

2. The matrix operates in the sense

 $\mathbf{v}_{\text{true}} = \mathbf{N} \, \mathbf{v}_{\text{mean}}$,

where the p-vector \mathbf{v}_{true} is with respect to the true equatorial triad of date and the p-vector \mathbf{v}_{mean} is with respect to the mean equatorial triad of date.

iauObl06

iauObl06

$\mathbf{CALL} \ :$

d = iauObl06 (date1, date2);

ACTION :

Mean obliquity of the ecliptic, IAU 2006 precession model.

GIVEN :

date1	double	TT as a two-part
date2	double	\dots Julian Date (Note 1)

RETURNED (function value) :

double obliquity of the ecliptic (radians, Note 2)

NOTES :

1. The TT date date1+date2 is a Julian Date, apportioned in any convenient way between the arguments date1 and date2. For example, JD(TT) = 2450123.7 could be expressed in any of these ways, among others:

2450123.7 0.0 (JD method)	
2451545.0 - 1421.3 (J2000 method)	
2400000.5 50123.2 (MJD method)	
2450123.5 0.2 (date & time method	od)

The JD method is the most natural and convenient to use in cases where the loss of several decimal digits of resolution is acceptable. The J2000 method is best matched to the way the argument is handled internally and will deliver the optimum resolution. The MJD method and the date & time methods are both good compromises between resolution and convenience.

2. The result is the angle between the ecliptic and mean equator of date date1+date2.

REFERENCE :

Hilton, J. et al., 2006, Celest.Mech.Dyn.Astron., 94, 351.

iauObl80

mean obliquity, IAU 1980

iauObl80

$\mathbf{CALL} \ :$

d = iauObl80 (date1, date2);

ACTION :

Mean obliquity of the ecliptic, IAU 1980 precession model.

GIVEN :

date1	double	TT as a two-part
date2	double	\dots Julian Date (Note 1)

RETURNED (function value) :

double obliquity of the ecliptic (radians, Note 2)

NOTES :

1. The TT date date1+date2 is a Julian Date, apportioned in any convenient way between the arguments date1 and date2. For example, JD(TT) = 2450123.7 could be expressed in any of these ways, among others:

date1	date2	
2450123.7	0.0	(JD method)
2451545.0	-1421.3	(J2000 method)
2400000.5	50123.2	(MJD method)
2450123.5	0.2	(date & time method)
2400000.5	50123.2	(MJD method)

The JD method is the most natural and convenient to use in cases where the loss of several decimal digits of resolution is acceptable. The J2000 method is best matched to the way the argument is handled internally and will deliver the optimum resolution. The MJD method and the date & time methods are both good compromises between resolution and convenience.

2. The result is the angle between the ecliptic and mean equator of date date1+date2.

REFERENCE :

Seidelmann, P.K. (Ed.) (1992), Explanatory Supplement to the Astronomical Almanac, University Science Books, Section 3.222-3 (p114).

iauP06e

iauP06e

\mathbf{CALL} :

ACTION :

Precession angles, IAU 2006, equinox based.

GIVEN :

date1	double	TT as a two-part
date2	double	\dots Julian Date (Note 1)

RETURNED (see Note 2) :

eps0	double	ϵ_0
psia	double	ψ_A
oma	double	ω_A
bpa	double	P_A
bqa	double	Q_A
pia	double	π_A
bpia	double	Π_A
epsa	double	ϵ_A
chia	double	χ_A
za	double	z_A
zetaa	double	ζ_A
thetaa	double	$ heta_A$
pa	double	p_A
gam	double	γ_{J2000}
phi	double	ϕ_{J2000}
psi	double	ψ_{J2000}

NOTES :

1. The TT date date1+date2 is a Julian Date, apportioned in any convenient way between the arguments date1 and date2. For example, JD(TT) = 2450123.7 could be expressed in any of these ways, among others:

date1	date2	
2450123.7	0.0	(JD method)
2451545.0	-1421.3	(J2000 method)
240000.5	50123.2	(MJD method)
2450123.5	0.2	(date & time method)

The JD method is the most natural and convenient to use in cases where the loss of several decimal digits of resolution is acceptable. The J2000 method is best matched to the way the argument is handled internally and will deliver the optimum resolution. The MJD method and the date & time methods are both good compromises between resolution and convenience.

2. This function returns the set of equinox based angles for the Capitaine *et al.* "P03" precession theory, adopted by the IAU in 2006. The angles are set out in Table 1 of Hilton *et al.* (2006):

eps0	ϵ_0	obliquity at J2000.0
psia	ψ_A	luni-solar precession
oma	ω_A	inclination of equator wrt J2000.0 ecliptic
bpa	P_A	ecliptic pole x , J2000.0 ecliptic triad
bqa	Q_A	ecliptic pole $-y$, J2000.0 ecliptic triad
pia	π_A	angle between moving and J2000.0 ecliptics
bpia	Π_A	longitude of ascending node of the ecliptic
epsa	ϵ_A	obliquity of the ecliptic
chia	χ_A	planetary precession
za	z_A	equatorial precession: $-3rd 323$ Euler angle
zetaa	ζ_A	equatorial precession: -1st 323 Euler angle
thetaa	θ_A	equatorial precession: 2nd 323 Euler angle
pa	p_A	general precession $(n.b. \text{ see below})$
gam	γ_{J2000}	J2000.0 ra difference of ecliptic poles
phi	ϕ_{J2000}	J2000.0 codeclination of ecliptic pole
psi	ψ_{J2000}	longitude difference of equator poles, J2000.0

The returned values are all radians.

Note that the t^5 coefficient in the series for p_A from Capitaine *et al.* (2003) is incorrectly signed in Hilton *et al.* (2006).

- 3. Hilton *et al.* (2006) Table 1 also contains angles that depend on models distinct from the P03 precession theory itself, namely the IAU 2000A frame bias and nutation. The quoted polynomials are used in other SOFA functions:
 - iauXy06 contains the polynomial parts of the X and Y series.
 - iauS06 contains the polynomial part of the s + XY/2 series.
 - iauPfw06 implements the series for the Fukushima-Williams angles that are with respect to the GCRS pole (*i.e.* the variants that include frame bias).
- 4. The IAU resolution stipulated that the choice of parameterization was left to the user, and so an IAU compliant precession implementation can be constructed using various combinations of the angles returned by the present function.
- 5. The parameterization used by SOFA is the version of the Fukushima-Williams angles that refers directly to the GCRS pole. These angles may be calculated by calling the function iauPfw06. SOFA also supports the direct computation of the CIP GCRS X, Y by series, available by calling iauXy06.
- 6. The agreement between the different parameterizations is at the 1μ as level in the present era.
- 7. When constructing a precession formulation that refers to the GCRS pole rather than the dynamical pole, it may (depending on the choice of angles) be necessary to introduce the frame bias explicitly.
- 8. It is permissible to re-use the same variable in the returned arguments. The quantities are stored in the stated order.

REFERENCES :

- 1. Capitaine, N. & Wallace, P.T. & Chapront, J., 2003, Astron.Astrophys., 412, 567.
- 2. Hilton, J. et al., 2006, Celest.Mech.Dyn.Astron., 94, 351.

iauPb06

iauPb06

$\mathbf{CALL} \ :$

iauPb06 (date1, date2, &bzeta, &bz, &btheta);

ACTION :

This function forms three Euler angles which implement general precession from epoch J2000.0, using the IAU 2006 model. Frame bias (the offset between ICRS and mean J2000.0) is included.

GIVEN :

date1	double	TT as a two-part
date2	double	Julian Date (Note 1)

RETURNED :

bzeta	double	1st rotation ζ : radians clockwise around z
bz	double	3rd rotation z : radians clockwise around z
btheta	double	2nd rotation θ : radians counterclockwise around y

NOTES :

1. The TT date date1+date2 is a Julian Date, apportioned in any convenient way between the arguments date1 and date2. For example, JD(TT) = 2450123.7 could be expressed in any of these ways, among others:

date2	
0.0	(JD method)
-1421.3	(J2000 method)
50123.2	(MJD method)
0.2	(date & time method)
	0.0 -1421.3 50123.2

The JD method is the most natural and convenient to use in cases where the loss of several decimal digits of resolution is acceptable. The J2000 method is best matched to the way the argument is handled internally and will deliver the optimum resolution. The MJD method and the date & time methods are both good compromises between resolution and convenience.

- 2. The traditional accumulated precession angles ζ_A , z_A and θ_A cannot be obtained in the usual way, namely through polynomial expressions, because of the frame bias. The latter means that two of the angles undergo rapid changes near this date. They are instead the results of decomposing the precession-bias matrix obtained by using the Fukushima-Williams method, which does not suffer from the problem. The decomposition returns values which can be used in the conventional formulation and which include frame bias.
- 3. The three angles are returned in the conventional order, which is not the same as the order of the corresponding Euler rotations. The precession-bias matrix (GCRS to CIRS) is $\mathbf{R}_3(-z) \mathbf{R}_2(+\theta) \mathbf{R}_3(-\zeta)$.
- 4. Should ζ_A , z_A , θ_A angles be required that do **not** contain frame bias, they are available by calling the SOFA function *iau_P06E*.

iauPfw06

\mathbf{CALL} :

iauPfw06 (date1, date2, &gamb, &phib, &psib, &epsa);

ACTION :

Precession angles, IAU 2006, Fukushima-Williams 4-angle formulation.

GIVEN :

date1	double	TT as a two-part
date2	double	\dots Julian Date (Note 1)

RETURNED :

gamb	double	F-W angle $\bar{\gamma}$ (radians)
phib	double	F-W angle $\bar{\phi}$ (radians)
psib	double	F-W angle $\bar{\psi}$ (radians)
epsa	double	F-W angle ϵ_A (radians)

NOTES :

1. The TT date date1+date2 is a Julian Date, apportioned in any convenient way between the arguments date1 and date2. For example, JD(TT) = 2450123.7 could be expressed in any of these ways, among others:

date1	date2	
2450123.7	0.0	(JD method)
2451545.0	-1421.3	(J2000 method)
240000.5	50123.2	(MJD method)
2450123.5	0.2	(date & time method)

The JD method is the most natural and convenient to use in cases where the loss of several decimal digits of resolution is acceptable. The J2000 method is best matched to the way the argument is handled internally and will deliver the optimum resolution. The MJD method and the date & time methods are both good compromises between resolution and convenience.

2. Naming the following points:

e = J2000.0 ecliptic pole, p = GCRS pole, E = ecliptic pole of date and P = mean pole of date,

the four Fukushima-Williams angles are as follows:

$$ar{\gamma} = \mathrm{epE}$$

 $ar{\phi} = \mathrm{pE}$
 $ar{\psi} = \mathrm{pEP}$
 $\epsilon_A = \mathrm{EP}$

3. The matrix representing the combined effects of frame bias and precession is:

 $\mathbf{P}\mathbf{B} = \mathbf{R}_1(-\epsilon_A)\mathbf{R}_3(-\bar{\psi})\mathbf{R}_1(\bar{\phi})\mathbf{R}_3(\bar{\gamma})$

4. The matrix representing the combined effects of frame bias, precession and nutation is:

 $\mathbf{N} \mathbf{P} \mathbf{B} = \mathbf{R}_1(-(\epsilon_A + \delta \epsilon)) \mathbf{R}_3(-(\bar{\psi} + \delta \psi)) \mathbf{R}_1(\bar{\phi}) \mathbf{R}_3(\bar{\gamma})$

where $\delta \psi$ and $\delta \epsilon$ are the nutation components with respect to the ecliptic of date.

REFERENCE :

Hilton, J. et al., 2006, Celest.Mech.Dyn.Astron., 94, 351.

iauPmat00

iauPmat00

$\mathbf{CALL} \ :$

iauPmat00 (date1, date2, rbp);

ACTION :

Precession matrix (including frame bias) from GCRS to a specified date, IAU 2000 model.

GIVEN :

date1	double	TT as a two-part
date2	double	\dots Julian Date (Note 1)

RETURNED :

rbp double[3][3] bias-precession matrix **BP** (Note 2)

NOTES :

1. The TT date date1+date2 is a Julian Date, apportioned in any convenient way between the arguments date1 and date2. For example, JD(TT) = 2450123.7 could be expressed in any of these ways, among others:

date1	date2	
2450123.7	0.0	(JD method)
2451545.0	-1421.3	(J2000 method)
2400000.5	50123.2	(MJD method)
2450123.5	0.2	(date & time method)

The JD method is the most natural and convenient to use in cases where the loss of several decimal digits of resolution is acceptable. The J2000 method is best matched to the way the argument is handled internally and will deliver the optimum resolution. The MJD method and the date & time methods are both good compromises between resolution and convenience.

2. The matrix operates in the sense

 $\mathbf{v}_{\mathrm{date}} = \mathbf{B} \mathbf{P} \, \mathbf{v}_{\mathrm{GCRS}} \ ,$

where the p-vector \mathbf{v}_{date} is with respect to the mean equatorial triad of the given date and the p-vector \mathbf{v}_{GCRS} is with respect to the Geocentric Celestial Reference System (IAU, 2000).

REFERENCE :

IAU: Trans. International Astronomical Union, Vol. XXIVB; Proc. 24th General Assembly, Manchester, UK. Resolutions B1.3, B1.6. (2000).

iauPmat06

precession matrix, IAU 2006

iauPmat06

$\mathbf{CALL} \ :$

iauPmat06 (date1, date2, rbp);

ACTION :

Precession matrix (including frame bias) from GCRS to a specified date, IAU 2006 model.

\mathbf{GIVEN} :

date1	double	TT as a two-part
date2	double	\dots Julian Date (Note 1)

RETURNED :

rbp

double[3][3] bias-precession matrix **BP** (Note 2)

NOTES :

1. The TT date date1+date2 is a Julian Date, apportioned in any convenient way between the arguments date1 and date2. For example, JD(TT) = 2450123.7 could be expressed in any of these ways, among others:

date1	date2	
2450123.7	0.0	(JD method)
2451545.0	-1421.3	(J2000 method)
2400000.5	50123.2	(MJD method)
2450123.5	0.2	(date & time method)

The JD method is the most natural and convenient to use in cases where the loss of several decimal digits of resolution is acceptable. The J2000 method is best matched to the way the argument is handled internally and will deliver the optimum resolution. The MJD method and the date & time methods are both good compromises between resolution and convenience.

2. The matrix operates in the sense

 $\mathbf{v}_{date} = \mathbf{B}\mathbf{P}\,\mathbf{v}_{\mathrm{GCRS}} \ ,$

where the p-vector \mathbf{v}_{date} is with respect to the mean equatorial triad of the given date and the p-vector \mathbf{v}_{GCRS} is with respect to the Geocentric Celestial Reference System (IAU, 2000).

REFERENCES :

- 1. Capitaine, N. & Wallace, P.T., 2006, Astron. Astrophys., 450, 855-872.
- 2. IAU: Trans. International Astronomical Union, Vol. XXIVB; Proc. 24th General Assembly, Manchester, UK. Resolutions B1.3, B1.6. (2000).
- 3. Wallace, P.T. & Capitaine, N., 2006, Astron. Astrophys., 459, 981-985.

iauPmat76

iauPmat76

$\mathbf{CALL} \ :$

iauPmat76 (date1, date2, rmatp);

ACTION :

Precession matrix from J2000.0 to a specified date, IAU 1976 model.

GIVEN :

date1	double	TT as a two-part
date2	double	\dots Julian Date (Note 1)

RETURNED :

rmatp double[3] [3] precession matrix **P** (Note 2)

NOTES :

1. The TT date date1+date2 is a Julian Date, apportioned in any convenient way between the arguments date1 and date2. For example, JD(TT) = 2450123.7 could be expressed in any of these ways, among others:

date1	date2	
2450123.7	0.0	(JD method)
2451545.0	-1421.3	(J2000 method)
2400000.5	50123.2	(MJD method)
2450123.5	0.2	(date & time method)

The JD method is the most natural and convenient to use in cases where the loss of several decimal digits of resolution is acceptable. The J2000 method is best matched to the way the argument is handled internally and will deliver the optimum resolution. The MJD method and the date & time methods are both good compromises between resolution and convenience.

2. The matrix operates in the sense

 $\mathbf{v}_{date} = \mathbf{P} \, \mathbf{v}_{J2000} \ ,$

where the p-vector \mathbf{v}_{date} is with respect to the mean equatorial triad of the given date and the p-vector \mathbf{v}_{J2000} is with respect to the mean equatorial triad of the given date.

3. Though the matrix method itself is rigorous, the precession angles are expressed through canonical polynomials which are valid only for a limited time span. In addition, the IAU 1976 precession rate is known to be imperfect. The absolute accuracy of the present formulation is better than 0".1 from 1960 CE to 2040 CE, better than 1" from 1640 CE to 2360 CE, and remains below 3" for the whole of the period 500 CE to 3000 CE. The errors exceed 10" outside the range 1200 CE to 3900 CE, exceed 100" outside 4200 CE to 5600 CE and exceed 1000" outside 6800 CE to 8200 CE.

REFERENCES :

- 1. Kaplan, G.H., 1981, USNO circular No. 163, pA2.
- 2. Lieske, J.H., 1979, Astron. Astrophys. 73, 282, equations (6) & (7), p283.

iauPn00

precession-nutation matrices, IAU 2000

iauPn00

\mathbf{CALL} :

iauPn00 (date1, date2, dpsi, deps, &epsa, rb, rp, rbp, rn, rbpn);

ACTION :

Precession-nutation, IAU 2000 model: a multi-purpose routine, supporting classical (equinox-based) use directly and CIO-based use indirectly.

GIVEN :

date1	double	TT as a two-part
date2	double	\dots Julian Date (Note 1)
dpsi	double	nutation in longitude $\Delta \psi$ (radians, Note 2)
deps	double	nutation in obliquity $\Delta \epsilon$ (radians, Note 2)

RETURNED :

epsa	d	mean obliquity ϵ_A (Note 3)
rb	double[3][3]	frame bias matrix \mathbf{B} (Note 4)
rp	double[3][3]	precession matrix \mathbf{P} (Note 5)
rbp	double[3][3]	bias-precession matrix \mathbf{BP} (Note 6)
rn	double[3][3]	nutation matrix \mathbf{N} (Note 7)
rbpn	double[3][3]	GCRS-to-true matrix BPN (Notes $8,9$)

\mathbf{NOTES} :

1. The TT date date1+date2 is a Julian Date, apportioned in any convenient way between the arguments date1 and date2. For example, JD(TT) = 2450123.7 could be expressed in any of these ways, among others:

date1	date2	
2450123.7	0.0	(JD method)
2451545.0	-1421.3	(J2000 method)
2400000.5	50123.2	(MJD method)
2450123.5	0.2	(date & time method)
2451545.0 2400000.5	-1421.3 50123.2	(J2000 method) (MJD method)

The JD method is the most natural and convenient to use in cases where the loss of several decimal digits of resolution is acceptable. The J2000 method is best matched to the way the argument is handled internally and will deliver the optimum resolution. The MJD method and the date & time methods are both good compromises between resolution and convenience.

2. The caller is responsible for providing the nutation components; they are in longitude and obliquity, in radians and are with respect to the equinox and ecliptic of date. For high-accuracy applications, free core nutation should be included as well as any other relevant corrections to the position of the CIP.

- 3. The returned mean obliquity ϵ_A is consistent with the IAU 2000 precession-nutation models.
- 4. The matrix **B** transforms vectors from GCRS to J2000.0 mean equator and equinox by applying frame bias.
- 5. The matrix **P** transforms vectors from J2000.0 mean equator and equinox to mean equator and equinox of date by applying precession.
- 6. The matrix **BP** transforms vectors from GCRS to mean equator and equinox of date by applying frame bias then precession. It is the product **PB**.
- 7. The matrix **N** transforms vectors from mean equator and equinox of date to true equator and equinox of date by applying the nutation (luni-solar + planetary).
- 8. The matrix **BPN** transforms vectors from GCRS to true equator and equinox of date. It is the product **NPB**, applying frame bias, precession and nutation in that order.
- 9. It is permissible to re-use the same array in the returned arguments. The arrays are filled in the order given.

REFERENCE :

Capitaine, N., Chapront, J., Lambert, S. and Wallace, P., 2003, Astron.Astrophys. 400, 1145-1154.

iauPn00a

iauPn00a

\mathbf{CALL} :

iauPn00a (date1, date2, &dpsi, &deps, &epsa, rb, rp, rbp, rn, rbpn);

ACTION :

Precession-nutation, IAU 2000A model: a multi-purpose routine, supporting classical (equinox-based) use directly and CIO-based use indirectly.

GIVEN :

date1	double	TT as a two-part
date2	double	\dots Julian Date (Note 1)

RETURNED :

dpsi	double	nutation in longitude $\Delta \psi$ (radians, Note 2)
deps	double	nutation in obliquity $\Delta \epsilon$ (radians, Note 2)
epsa	d	mean obliquity ϵ_A (Note 3)
rb	double[3][3]	frame bias matrix \mathbf{B} (Note 4)
rp	double[3][3]	precession matrix \mathbf{P} (Note 5)
rbp	double[3][3]	bias-precession matrix \mathbf{BP} (Note 6)
rn	double[3][3]	nutation matrix \mathbf{N} (Note 7)
rbpn	double[3][3]	GCRS-to-true matrix \mathbf{BPN} (Notes 8,9)

NOTES :

1. The TT date date1+date2 is a Julian Date, apportioned in any convenient way between the arguments date1 and date2. For example, JD(TT) = 2450123.7 could be expressed in any of these ways, among others:

date1	date2	
2450123.7	0.0	(JD method)
2451545.0	-1421.3	(J2000 method)
240000.5	50123.2	(MJD method)
2450123.5	0.2	(date & time method)

The JD method is the most natural and convenient to use in cases where the loss of several decimal digits of resolution is acceptable. The J2000 method is best matched to the way the argument is handled internally and will deliver the optimum resolution. The MJD method and the date & time methods are both good compromises between resolution and convenience.

2. The returned nutation components $\Delta \psi$, $\Delta \epsilon$ (luni-solar + planetary, IAU 2000A) are in radians and with respect to the equinox and ecliptic of date. Free core nutation is omitted; for the utmost accuracy, use the iauPn00 function, where the nutation components are caller-specified. For faster but slightly less accurate results, use the iauPn00b function.

- 3. The returned mean obliquity ϵ_A is consistent with the IAU 2000 precession.
- 4. The matrix **B** transforms vectors from GCRS to J2000.0 mean equator and equinox by applying frame bias.
- 5. The matrix **P** transforms vectors from J2000.0 mean equator and equinox to mean equator and equinox of date by applying precession.
- 6. The matrix **BP** transforms vectors from GCRS to mean equator and equinox of date by applying frame bias then precession. It is the product **PB**.
- 7. The matrix \mathbf{N} transforms vectors from mean equator and equinox of date to true equator and equinox of date by applying the nutation (luni-solar + planetary).
- 8. The matrix **BPN** transforms vectors from GCRS to true equator and equinox of date. It is the product **NPB**, applying frame bias, precession and nutation in that order.
- 9. The X, Y, Z coordinates of the IAU 2000A Celestial Intermediate Pole are elements (3,1-3) of the GCRS-to-true matrix **BPN**, *i.e.* rbpn[2][0-2].
- 10. It is permissible to re-use the same array in the returned arguments. The arrays are filled in the order given.

REFERENCE :

Capitaine, N., Chapront, J., Lambert, S. and Wallace, P., 2003, Astron. Astrophys. 400, 1145-1154.

iauPn00b

iauPn00b

\mathbf{CALL} :

iauPn00b (date1, date2, &dpsi, &deps, &epsa, rb, rp, rbp, rn, rbpn);

ACTION :

Precession-nutation, IAU 2000B model: a multi-purpose routine, supporting classical (equinox-based) use directly and CIO-based use indirectly.

GIVEN :

date1	double	TT as a two-part
date2	double	\dots Julian Date (Note 1)

RETURNED :

dpsi	double	nutation in longitude $\Delta \psi$ (radians, Note 2)
deps	double	nutation in obliquity $\Delta \epsilon$ (radians, Note 2)
epsa	d	mean obliquity ϵ_A (Note 3)
rb	double[3][3]	frame bias matrix \mathbf{B} (Note 4)
rp	double[3][3]	precession matrix \mathbf{P} (Note 5)
rbp	double[3][3]	bias-precession matrix \mathbf{BP} (Note 6)
rn	double[3][3]	nutation matrix \mathbf{N} (Note 7)
rbpn	double[3][3]	GCRS-to-true matrix \mathbf{BPN} (Notes 8,9)

NOTES :

1. The TT date date1+date2 is a Julian Date, apportioned in any convenient way between the arguments date1 and date2. For example, JD(TT) = 2450123.7 could be expressed in any of these ways, among others:

date1	date2	
2450123.7	0.0	(JD method)
2451545.0	-1421.3	(J2000 method)
2400000.5	50123.2	(MJD method)
2450123.5	0.2	(date & time method)

The JD method is the most natural and convenient to use in cases where the loss of several decimal digits of resolution is acceptable. The J2000 method is best matched to the way the argument is handled internally and will deliver the optimum resolution. The MJD method and the date & time methods are both good compromises between resolution and convenience.

2. The returned nutation components $\Delta \psi$, $\Delta \epsilon$ (luni-solar + planetary, IAU 2000B) are in radians and with respect to the equinox and ecliptic of date. For more accurate results, but at the cost of increased computation, use the iauPn00a function. For the utmost accuracy, use the iauPn00 function, where the nutation components are caller-specified.

- 3. The returned mean obliquity ϵ_A is consistent with the IAU 2000 precession.
- 4. The matrix **B** transforms vectors from GCRS to J2000.0 mean equator and equinox by applying frame bias.
- 5. The matrix **P** transforms vectors from J2000.0 mean equator and equinox to mean equator and equinox of date by applying precession.
- 6. The matrix **BP** transforms vectors from GCRS to mean equator and equinox of date by applying frame bias then precession. It is the product **PB**.
- 7. The matrix **N** transforms vectors from mean equator and equinox of date to true equator and equinox of date by applying the nutation (luni-solar + planetary).
- 8. The matrix **BPN** transforms vectors from GCRS to true equator and equinox of date. It is the product **NPB**, applying frame bias, precession and nutation in that order.
- 9. The X, Y, Z coordinates of the IAU 2000B Celestial Intermediate Pole are elements (3,1-3) of the GCRS-to-true matrix **BPN**, *i.e.* rbpn[2][0-2].
- 10. It is permissible to re-use the same array in the returned arguments. The arrays are filled in the order given.

REFERENCE :

Capitaine, N., Chapront, J., Lambert, S. and Wallace, P., 2003, Astron. Astrophys. 400, 1145-1154.

iauPn06

iauPn06

$\mathbf{CALL} \ :$

iauPn06 (date1, date2, dpsi, deps, &epsa, rb, rp, rbp, rn, rbpn);

ACTION :

Precession-nutation, IAU 2006 model: a multi-purpose routine, supporting classical (equinox-based) use directly and CIO-based use indirectly.

GIVEN :

date1	double	TT as a two-part
date2	double	\dots Julian Date (Note 1)
dpsi	double	nutation in longitude $\Delta \psi$ (radians, Note 2)
deps	double	nutation in obliquity $\Delta \epsilon$ (radians, Note 2)

RETURNED :

epsa	d	mean obliquity ϵ_A (Note 3)
rb	double[3][3]	frame bias matrix \mathbf{B} (Note 4)
rp	double[3][3]	precession matrix \mathbf{P} (Note 5)
rbp	double[3][3]	bias-precession matrix \mathbf{BP} (Note 6)
rn	double[3][3]	nutation matrix \mathbf{N} (Note 7)
rbpn	double[3][3]	GCRS-to-true matrix BPN (Notes 8,9)

NOTES :

1. The TT date date1+date2 is a Julian Date, apportioned in any convenient way between the arguments date1 and date2. For example, JD(TT) = 2450123.7 could be expressed in any of these ways, among others:

date1	date2	
2450123.7	0.0	(JD method)
2451545.0	-1421.3	(J2000 method)
240000.5	50123.2	(MJD method)
2450123.5	0.2	(date & time method)

The JD method is the most natural and convenient to use in cases where the loss of several decimal digits of resolution is acceptable. The J2000 method is best matched to the way the argument is handled internally and will deliver the optimum resolution. The MJD method and the date & time methods are both good compromises between resolution and convenience.

- 2. The caller is responsible for providing the nutation components; they are in longitude and obliquity, in radians and are with respect to the equinox and ecliptic of date. For high-accuracy applications, free core nutation should be included as well as any other relevant corrections to the position of the CIP.
- 3. The returned mean obliquity ϵ_A is consistent with the IAU 2006 precession.

- 4. The matrix **B** transforms vectors from GCRS to J2000.0 mean equator and equinox by applying frame bias.
- 5. The matrix **P** transforms vectors from J2000.0 mean equator and equinox to mean equator and equinox of date by applying precession.
- 6. The matrix **BP** transforms vectors from GCRS to mean equator and equinox of date by applying frame bias then precession. It is the product **PB**.
- 7. The matrix \mathbf{N} transforms vectors from mean equator and equinox of date to true equator and equinox of date by applying the nutation (luni-solar + planetary).
- 8. The matrix **BPN** transforms vectors from GCRS to true equator and equinox of date. It is the product **NPB**, applying frame bias, precession and nutation in that order.
- 9. The X, Y, Z coordinates of the IAU 2006 Celestial Intermediate Pole are elements (3,1-3) of the GCRS-to-true matrix **BPN**, *i.e.* rbpn[2][0-2].
- 10. It is permissible to re-use the same array in the returned arguments. The arrays are filled in the order given.

REFERENCE :

Capitaine, N., Chapront, J., Lambert, S. and Wallace, P., 2003, Astron.Astrophys. 400, 1145-1154.

iauPn06a

iauPn06a

$\mathbf{CALL} \ :$

iauPn06a (date1, date2, &dpsi, &deps, &epsa, rb, rp, rbp, rn, rbpn);

ACTION :

Precession-nutation, IAU 2006A model: a multi-purpose routine, supporting classical (equinox-based) use directly and CIO-based use indirectly.

GIVEN :

date1	double	TT as a two-part
date2	double	\dots Julian Date (Note 1)

RETURNED :

dpsi	double	nutation in longitude $\Delta \psi$ (radians, Note 2)
deps	double	nutation in obliquity $\Delta \epsilon$ (radians, Note 2)
epsa	d	mean obliquity ϵ_A (Note 3)
rb	double[3][3]	frame bias matrix \mathbf{B} (Note 4)
rp	double[3][3]	precession matrix \mathbf{P} (Note 5)
rbp	double[3][3]	bias-precession matrix \mathbf{BP} (Note 6)
rn	double[3][3]	nutation matrix \mathbf{N} (Note 7)
rbpn	double[3][3]	GCRS-to-true matrix \mathbf{BPN} (Notes 8,9)

NOTES :

1. The TT date date1+date2 is a Julian Date, apportioned in any convenient way between the arguments date1 and date2. For example, JD(TT) = 2450123.7 could be expressed in any of these ways, among others:

date1	date2	
2450123.7	0.0	(JD method)
2451545.0	-1421.3	(J2000 method)
240000.5	50123.2	(MJD method)
2450123.5	0.2	(date & time method)

The JD method is the most natural and convenient to use in cases where the loss of several decimal digits of resolution is acceptable. The J2000 method is best matched to the way the argument is handled internally and will deliver the optimum resolution. The MJD method and the date & time methods are both good compromises between resolution and convenience.

- 2. The returned nutation components $\Delta \psi$, $\Delta \epsilon$ (luni-solar + planetary, IAU 2006A) are in radians and with respect to the equinox and ecliptic of date. Free core nutation is omitted; for the utmost accuracy, use the iauPn06 function, where the nutation components are caller-specified.
- 3. The returned mean obliquity ϵ_A is consistent with the IAU 2000 precession.

- 4. The matrix **B** transforms vectors from GCRS to J2000.0 mean equator and equinox by applying frame bias.
- 5. The matrix **P** transforms vectors from J2000.0 mean equator and equinox to mean equator and equinox of date by applying precession.
- 6. The matrix **BP** transforms vectors from GCRS to mean equator and equinox of date by applying frame bias then precession. It is the product **PB**.
- 7. The matrix \mathbf{N} transforms vectors from mean equator and equinox of date to true equator and equinox of date by applying the nutation (luni-solar + planetary).
- 8. The matrix **BPN** transforms vectors from GCRS to true equator and equinox of date. It is the product **NPB**, applying frame bias, precession and nutation in that order.
- The X, Y, Z coordinates of the IAU 2006A Celestial Intermediate Pole are elements (3,1-3) of the GCRS-to-true matrix BPN, *i.e.* rbpn[2][0-2].
- 10. It is permissible to re-use the same array in the returned arguments. The arrays are filled in the order given.

REFERENCE :

Capitaine, N. & Wallace, P.T., 2006, Astron. Astrophys. 450, 855.

iauPnm00a precession-nutation matrix, IAU 2000A iauPnm00a

$\mathbf{CALL} \ :$

iauPnm00a (date1, date2, rbpn);

ACTION :

Form the matrix of precession-nutation for a given date (including frame bias), equinox based, IAU 2000A model.

GIVEN :

date1	double	TT as a two-part
date2	double	\dots Julian Date (Note 1)

RETURNED :

RBPN double[3][3] classical bias-precession-nutation matrix **BPN** (Note 2)

NOTES :

1. The TT date date1+date2 is a Julian Date, apportioned in any convenient way between the arguments date1 and date2. For example, JD(TT) = 2450123.7 could be expressed in any of these ways, among others:

date1	date2	
2450123.7	0.0	(JD method)
2451545.0	-1421.3	(J2000 method)
2400000.5	50123.2	(MJD method)
2450123.5	0.2	(date & time method)

The JD method is the most natural and convenient to use in cases where the loss of several decimal digits of resolution is acceptable. The J2000 method is best matched to the way the argument is handled internally and will deliver the optimum resolution. The MJD method and the date & time methods are both good compromises between resolution and convenience.

2. The matrix operates in the sense

 $\mathbf{v}_{date} = \mathbf{BPN} \, \mathbf{v}_{\mathrm{GCRS}} \ ,$

where the p-vector \mathbf{v}_{date} is with respect to the true equatorial triad of date date1+date2 and the p-vector \mathbf{v}_{GCRS} is with respect to the Geocentric Celestial Reference System (IAU, 2000).

3. A faster, but slightly less accurate, result (about 1 mas) can be obtained by using instead the iauPnmOOb function.

REFERENCE :

IAU: Trans. International Astronomical Union, Vol. XXIVB; Proc. 24th General Assembly, Manchester, UK. Resolutions B1.3, B1.6. (2000).

iauPnm00b

iauPnm00b

$\mathbf{CALL} \ :$

iauPnm00b (date1, date2, rbpn);

ACTION :

Form the matrix of precession-nutation for a given date (including frame bias), equinox based, IAU 2000B model.

GIVEN :

date1	double	TT as a two-part
date2	double	\dots Julian Date (Note 1)

RETURNED :

RBPN double[3][3] classical bias-precession-nutation matrix **BPN** (Note 2)

NOTES :

1. The TT date date1+date2 is a Julian Date, apportioned in any convenient way between the arguments date1 and date2. For example, JD(TT) = 2450123.7 could be expressed in any of these ways, among others:

date1	date2	
2450123.7	0.0	(JD method)
2451545.0	-1421.3	(J2000 method)
2400000.5	50123.2	(MJD method)
2450123.5	0.2	(date & time method)

The JD method is the most natural and convenient to use in cases where the loss of several decimal digits of resolution is acceptable. The J2000 method is best matched to the way the argument is handled internally and will deliver the optimum resolution. The MJD method and the date & time methods are both good compromises between resolution and convenience.

2. The matrix operates in the sense

 $\mathbf{v}_{date} = \mathbf{BPN} \, \mathbf{v}_{\mathrm{GCRS}} \ ,$

where the p-vector \mathbf{v}_{date} is with respect to the true equatorial triad of date date1+date2 and the p-vector \mathbf{v}_{GCRS} is with respect to the Geocentric Celestial Reference System (IAU, 2000).

3. The present function is faster, but slightly less accurate (about 1 mas), than the iauPnmOOa function.

REFERENCE :

IAU: Trans. International Astronomical Union, Vol. XXIVB; Proc. 24th General Assembly, Manchester, UK. Resolutions B1.3, B1.6. (2000).

iauPnm06a precession-nutation matrix, IAU 2006A iauPnm06a

\mathbf{CALL} :

iauPnm06a (date1, date2, rbpn);

ACTION :

Form the matrix of precession-nutation for a given date (including frame bias), equinoxbased, IAU 2006 precession and IAU 2000A nutation models.

GIVEN :

date1	double	TT as a two-part
date2	double	\dots Julian Date (Note 1)

RETURNED :

RBPN double[3][3] classical bias-precession-nutation matrix **BPN** (Note 2)

NOTES :

1. The TT date date1+date2 is a Julian Date, apportioned in any convenient way between the arguments date1 and date2. For example, JD(TT) = 2450123.7 could be expressed in any of these ways, among others:

date1	date2	
2450123.7	0.0	(JD method)
2451545.0	-1421.3	(J2000 method)
2400000.5	50123.2	(MJD method)
2450123.5	0.2	(date & time method)

The JD method is the most natural and convenient to use in cases where the loss of several decimal digits of resolution is acceptable. The J2000 method is best matched to the way the argument is handled internally and will deliver the optimum resolution. The MJD method and the date & time methods are both good compromises between resolution and convenience.

2. The matrix operates in the sense

 $\mathbf{v}_{date} = BPN \, \mathbf{v}_{\mathrm{GCRS}} \ ,$

where the p-vector \mathbf{v}_{date} is with respect to the true equatorial triad of date date1+date2 and the p-vector \mathbf{v}_{GCRS} is with respect to the Geocentric Celestial Reference System (IAU, 2000).

REFERENCES :

- 1. Capitaine, N. & Wallace, P.T., 2006, Astron. Astrophys., 450, 855-872.
- 2. IAU: Trans. International Astronomical Union, Vol. XXIVB; Proc. 24th General Assembly, Manchester, UK. Resolutions B1.3, B1.6. (2000).

iauPnm80

\mathbf{CALL} :

iauPnm80 (date1, date2, rbpn);

ACTION :

Form the matrix of precession-nutation for a given date, equinox based, IAU 1976 precession, IAU 1980 nutation models.

GIVEN :

date1	double	TT as a two-part
date2	double	\dots Julian Date (Note 1)

RETURNED :

RBPN double[3][3] classical bias-precession-nutation matrix **BPN** (Note 2)

NOTES :

1. The TT date date1+date2 is a Julian Date, apportioned in any convenient way between the arguments date1 and date2. For example, JD(TT) = 2450123.7 could be expressed in any of these ways, among others:

date1	date2	
2450123.7	0.0	(JD method)
2451545.0	-1421.3	(J2000 method)
2400000.5	50123.2	(MJD method)
2450123.5	0.2	(date & time method)

The JD method is the most natural and convenient to use in cases where the loss of several decimal digits of resolution is acceptable. The J2000 method is best matched to the way the argument is handled internally and will deliver the optimum resolution. The MJD method and the date & time methods are both good compromises between resolution and convenience.

2. The matrix operates in the sense

 $\mathbf{v}_{date} = \mathbf{PN} \, \mathbf{v}_{J2000} \ ,$

where the p-vector \mathbf{v}_{date} is with respect to the true equatorial triad of date date1+date2 and the p-vector \mathbf{v}_{J2000} is with respect to the mean equatorial triad of epoch J2000.0.

REFERENCE :

Seidelmann, P.K. (Ed.) (1992), Explanatory Supplement to the Astronomical Almanac, University Science Books, Section 3.3 (p145).

iauPom00

polar motion matrix, IAU 2000

iauPom00

$\mathbf{CALL} \ :$

iauPom00 (xp, yp, sp, rpom);

ACTION :

Form the matrix of polar motion for a given date, IAU 2000.

GIVEN :

xp, yp	double	coordinates of the pole (radians, Note 1)
sp	double	the TIO locator s' (radians, Note 2)

RETURNED :

rpom double[3][3] polar-motion matrix W (Note 3)

NOTES :

- 1. The arguments xp and yp are the coordinates (in radians) of the Celestial Intermediate Pole with respect to the International Terrestrial Reference System (see IERS Conventions 2003), measured along the meridians 0° and 90° west respectively.
- 2. The argument sp is the TIO locator s', in radians, which positions the Terrestrial Intermediate Origin on the equator. It is obtained from polar motion observations by numerical integration, and so is in principle unpredictable. However, it is dominated by a secular drift of about 47μ as per century, and so can be taken into account by using s' = -47t, where t is centuries since J2000.0. The function iauSp00 implements this approximation.
- 3. The matrix operates in the sense

 $\mathbf{v}_{\mathrm{TRS}} = \mathbf{W} \, \mathbf{v}_{\mathrm{CIP}} \ ,$

meaning that it is the final rotation when computing the pointing direction to a celestial source for a terrestrial observer.

REFERENCE :

McCarthy, D.D., Petit, G. (eds.), 2004, IERS Conventions (2003), IERS Technical Note No. 32, BKG.

iauPr00

\mathbf{CALL} :

iauPr00 (date1, date2, &dpsipr, &depspr);

ACTION :

Precession-rate part of the IAU 2000 precession-nutation models (part of MHB2000).

\mathbf{GIVEN} :

date1	double	TT as a two-part
date2	double	\dots Julian Date (Note 1)

RETURNED :

dpsipr	double	adjustment in longitude $\Delta \psi$ (radians, Notes 2,3)
depspr	double	adjustment in obliquity $\Delta \epsilon$ (radians, Notes 2,3)

NOTES :

1. The TT date date1+date2 is a Julian Date, apportioned in any convenient way between the arguments date1 and date2. For example, JD(TT) = 2450123.7 could be expressed in any of these ways, among others:

date1	date2	
2450123.7	0.0	(JD method)
2451545.0	-1421.3	(J2000 method)
240000.5	50123.2	(MJD method)
2450123.5	0.2	(date & time method)

The JD method is the most natural and convenient to use in cases where the loss of several decimal digits of resolution is acceptable. The J2000 method is best matched to the way the argument is handled internally and will deliver the optimum resolution. The MJD method and the date & time methods are both good compromises between resolution and convenience.

- 2. The precession adjustments are expressed as "nutation components", corrections in longitude and obliquity with respect to the J2000.0 equinox and ecliptic.
- 3. Although the MHB2000 precession adjustments $(\Delta \psi, \Delta \epsilon)$ are stated to be with respect to Lieske *et al.* (1977), the MHB2000 model does not specify which set of Euler angles are to be used and how the adjustments are to be applied. The most literal and straightforward procedure is to adopt the four-rotation

 $\mathbf{P} = \mathbf{R}_3(\chi_A) \ \mathbf{R}_1(-\omega_A) \ \mathbf{R}_3(-\psi_A) \ \mathbf{R}_1(\epsilon_0)$

option, and to add $\Delta \psi$ to ψ_A and $\Delta \epsilon$ to both ω_A and ϵ_A .

4. This is an implementation of one aspect of the IAU 2000A nutation model, formally adopted by the IAU General Assembly in 2000, namely MHB2000 (Mathews *et al.* 2002).

- Lieske, J.H., Lederle, T., Fricke, W. & Morando, B., 1977, Astron. Astrophys., 58, 1-16.
- Mathews, P.M., Herring, T.A., Buffet, B.A., 2002, J.Geophys.Res., 107, B4. The MHB2000 code itself was obtained on 2002 September 9 from ftp://maia.usno.navy.mil/conv2000/chapter5/IAU2000A.
- 3. Wallace, P.T., 2002, Software for Implementing the IAU 2000 Resolutions, in IERS Workshop 5.1.

iauPrec76

$\mathbf{CALL} \ :$

iauPrec76 (date01, date02, date11, date12, &zeta, &z, &theta);

ACTION :

IAU 1976 precession model.

GIVEN :

date01	double	start TT as a two-part
date02	double	\dots Julian Date (Note 1)
date11	double	end TT as a two-part
date 12	double	\dots Julian Date (Note 1)

RETURNED :

zeta	double	1st rotation: radians clockwise around z
z	double	3rd rotation: radians clockwise around z
theta	double	2nd rotation: radians counterclockwise around \boldsymbol{y}

NOTES :

The dates date01+date02 and date11+date12 are Julian Dates, apportioned in any convenient way between the arguments daten1 and daten2. For example, JD(TT)=2450123.7 could be expressed in any of these ways, among others:

daten1	daten2	
2450123.7	0.0	(JD method)
2451545.0	-1421.3	(J2000 method)
240000.5	50123.2	(MJD method)
2450123.5	0.2	(date & time method)

The JD method is the most natural and convenient to use in cases where the loss of several decimal digits of resolution is acceptable. The J2000 method is best matched to the way the argument is handled internally and will deliver the optimum optimum resolution. The MJD method and the date & time methods are both good compromises between resolution and convenience. The two dates may be expressed using different methods, but at the risk of losing some resolution.

- 2. The accumulated precession angles ζ , z and θ are expressed through canonical polynomials which are valid only for a limited time span. In addition, the IAU 1976 precession rate is known to be imperfect. The absolute accuracy of the present formulation is better than 0".1 from 1960 CE to 2040 CE, better than 1" from 1640 CE to 2360 CE, and remains below 3" for the whole of the period 500 CE to 3000 CE. The errors exceed 10" outside the range 1200 CE to 3900 CE, exceed 100" outside 4200 CE to 5600 CE and exceed 1000" outside 6800 CE to 8200 CE.
- 3. The three angles are returned in the conventional order, which is not the same as the order of the corresponding Euler rotations. The precession matrix is given by

$$\mathbf{P} = \mathbf{R}_3(-z) \ \mathbf{R}_2(+\theta) \ \mathbf{R}_3(-\zeta).$$

REFERENCE :

Lieske, J.H., 1979, Astron. Astrophys. 73, 282, equations (6) & (7), p283.

iauRx

rotate r-matrix about x axis

iauRx

\mathbf{CALL} :

iauRx (phi, r);

ACTION :

Rotate an r-matrix about the x-axis.

GIVEN :

phi double angle ϕ (radians)

GIVEN and RETURNED :

r double[3][3] r-matrix, rotated

$\operatorname{\textbf{NOTES}}$:

- 1. Calling this function with positive ϕ incorporates in the supplied r-matrix **r** an additional rotation, about the *x*-axis, anticlockwise as seen looking towards the origin from positive *x*.
- 2. The additional rotation can be represented by this matrix:

$$\left(\begin{array}{rrr}1&0&0\\0&+\cos\phi&+\sin\phi\\0&-\sin\phi&+\cos\phi\end{array}\right)$$

iauRxp

iauRxp

$\mathbf{CALL} \ :$

iauRxp (r, p, rp);

ACTION :

Multiply a p-vector by an r-matrix.

GIVEN :

r	double[3][3]	r-matrix
p	double[3]	p-vector

RETURNED :

rp double[3] r*p

NOTE :

It is permissible for p and rp to be the same array.

iauRxr

r-matrix multiply

iauRxr

$\mathbf{CALL} \ :$

iauRxr (a, b, atb);

ACTION :

Multiply two r-matrices.

GIVEN :

a	double[3][3]	first r-matrix
b	double[3][3]	second r-matrix

RETURNED :

atb double[3][3] a * b

NOTE :

It is permissible to re-use the same array for any of the arguments.

iauRy

iauRy

\mathbf{CALL} :

iauRy (theta, r);

ACTION :

Rotate an r-matrix about the y-axis.

GIVEN :

theta double angle θ (radians)

GIVEN and RETURNED :

r double[3][3] r-matrix, rotated

$\operatorname{\textbf{NOTES}}$:

- 1. Calling this function with positive θ incorporates in the supplied r-matrix \mathbf{r} an additional rotation, about the y-axis, anticlockwise as seen looking towards the origin from positive y.
- 2. The additional rotation can be represented by this matrix:

$$\left(\begin{array}{ccc}
+\cos\theta & 0 & -\sin\theta \\
0 & 1 & 0 \\
+\sin\theta & 0 & +\cos\theta
\end{array}\right)$$

iauRz

iauRz

\mathbf{CALL} :

iauRz (psi, r);

ACTION :

Rotate an r-matrix about the z-axis.

GIVEN :

psi double angle ψ (radians)

GIVEN and RETURNED :

r double[3][3] r-matrix, rotated

\mathbf{NOTES} :

- 1. Calling this function with positive ψ incorporates in the supplied r-matrix **r** an additional rotation, about the z-axis, anticlockwise as seen looking towards the origin from positive z.
- 2. The additional rotation can be represented by this matrix:

$$\left(\begin{array}{ccc} +\cos\psi & +\sin\psi & 0\\ -\sin\psi & +\cos\psi & 0\\ 0 & 0 & 1\end{array}\right)$$

iauS00

iauS00

\mathbf{CALL} :

d = iauS00 (date1, date2, x, y);

ACTION :

The CIO locator s, positioning the Celestial Intermediate Origin on the equator of the Celestial Intermediate Pole, given the CIP's X, Y coordinates. Compatible with IAU 2000A precession-nutation.

GIVEN :

date1	double	TT as a two-part
date2	double	\dots Julian Date (Note 1)
x,y	double	CIP coordinates (Note 3)

RETURNED (function value) :

double The CIO locator s in radians (Note 2)

NOTES :

1. The TT date date1+date2 is a Julian Date, apportioned in any convenient way between the arguments date1 and date2. For example, JD(TT) = 2450123.7 could be expressed in any of these ways, among others:

date1	date2	
2450123.7	0.0	(JD method)
2451545.0	-1421.3	(J2000 method)
2400000.5	50123.2	(MJD method)
2450123.5	0.2	(date & time method)

The JD method is the most natural and convenient to use in cases where the loss of several decimal digits of resolution is acceptable. The J2000 method is best matched to the way the argument is handled internally and will deliver the optimum resolution. The MJD method and the date & time methods are both good compromises between resolution and convenience.

- 2. The CIO locator s is the difference between the right ascensions of the same point in two systems: the two systems are the GCRS and the CIP,CIO, and the point is the ascending node of the CIP equator. The quantity s remains below 0".1 throughout 1900-2100.
- 3. The series used to compute s is in fact for s + XY/2, where X and Y are the x and y components of the CIP unit vector; this series is more compact than a direct series for s would be. This function requires X and Y to be supplied by the caller, who is responsible for providing values that are consistent with the supplied date.
- 4. The model is consistent with the IAU 2000A precession-nutation.

- 1. Capitaine, N., Chapront, J., Lambert, S. & Wallace, P., 2003, Astron. Astrophys. 400, 1145-1154.
- 2. McCarthy, D.D., Petit, G. (eds.), 2004, IERS Conventions (2003), IERS Technical Note No. 32, BKG.

iauS00a

iauS00a

\mathbf{CALL} :

d = iauS00a (date1, date2);

ACTION :

The CIO locator s, positioning the Celestial Intermediate Origin on the equator of the Celestial Intermediate Pole, using the IAU 2000A precession-nutation model.

GIVEN :

date1	double	TT as a two-part
date2	double	\dots Julian Date (Note 1)

RETURNED (function value) :

double the CIO locator s in radians (Note 2)

NOTES :

1. The TT date date1+date2 is a Julian Date, apportioned in any convenient way between the arguments date1 and date2. For example, JD(TT) = 2450123.7 could be expressed in any of these ways, among others:

date1	date2	
2450123.7	0.0	(JD method)
2451545.0	-1421.3	(J2000 method)
2400000.5	50123.2	(MJD method)
2450123.5	0.2	(date & time method)

The JD method is the most natural and convenient to use in cases where the loss of several decimal digits of resolution is acceptable. The J2000 method is best matched to the way the argument is handled internally and will deliver the optimum resolution. The MJD method and the date & time methods are both good compromises between resolution and convenience.

- 2. The CIO locator s is the difference between the right ascensions of the same point in two systems: the two systems are the GCRS and the CIP,CIO, and the point is the ascending node of the CIP equator. The quantity s remains below 0".1 throughout 1900-2100.
- 3. The series used to compute s is in fact for s + XY/2, where X and Y are the x and y components of the CIP unit vector; this series is more compact than a direct series for s would be. The present function uses the full IAU 2000A nutation model when predicting the CIP position. Faster results, with no significant loss of accuracy, can be obtained via the function iauS00b, which uses instead the IAU 2000B truncated model.

- Capitaine, N., Chapront, J., Lambert, S. & Wallace, P., 2003, Astron. Astrophys. 400, 1145-1154.
- McCarthy, D.D., Petit, G. (eds.), 2004, IERS Conventions (2003), IERS Technical Note No. 32, BKG.

iauS00b

CIO locator s, IAU 2000B

iauS00b

CALL :

d = iauS00b (date1, date2);

ACTION :

The CIO locator s, positioning the Celestial Intermediate Origin on the equator of the Celestial Intermediate Pole, using the IAU 2000B precession-nutation model.

GIVEN :

date1	double	TT as a two-part
date2	double	\dots Julian Date (Note 1)

RETURNED (function value) :

double the CIO locator s in radians (Note 2)

NOTES :

1. The TT date date1+date2 is a Julian Date, apportioned in any convenient way between the arguments date1 and date2. For example, JD(TT) = 2450123.7 could be expressed in any of these ways, among others:

date1	date2	
2450123.7	0.0	(JD method)
2451545.0	-1421.3	(J2000 method)
240000.5	50123.2	(MJD method)
2450123.5	0.2	(date & time method)

The JD method is the most natural and convenient to use in cases where the loss of several decimal digits of resolution is acceptable. The J2000 method is best matched to the way the argument is handled internally and will deliver the optimum resolution. The MJD method and the date & time methods are both good compromises between resolution and convenience.

- 2. The CIO locator s is the difference between the right ascensions of the same point in two systems: the two systems are the GCRS and the CIP,CIO, and the point is the ascending node of the CIP equator. The quantity s remains below 0".1 throughout 1900-2100.
- 3. The series used to compute s is in fact for s + XY/2, where X and Y are the x and y components of the CIP unit vector; this series is more compact than a direct series for s would be. The present function uses the IAU 2000B truncated nutation model when predicting the CIP position. The function iauS00a uses instead the full IAU 2000A model, but with no significant increase in accuracy and at some cost in speed.

- Capitaine, N., Chapront, J., Lambert, S. & Wallace, P., 2003, Astron. Astrophys. 400, 1145-1154.
- McCarthy, D.D., Petit, G. (eds.), 2004, IERS Conventions (2003), IERS Technical Note No. 32, BKG.

iauS06

iauS06

\mathbf{CALL} :

d = iauS06 (date1, date2, x, y);

ACTION :

The CIO locator s, positioning the Celestial Intermediate Origin on the equator of the Celestial Intermediate Pole, given the CIP's X, Y coordinates. Compatible with IAU 2006/2000A precession-nutation.

GIVEN :

date1	double	TT as a two-part
date2	double	\dots Julian Date (Note 1)
x,y	double	CIP coordinates (Note 3)

RETURNED (function value) :

double The CIO locator s in radians (Note 2)

NOTES :

1. The TT date date1+date2 is a Julian Date, apportioned in any convenient way between the arguments date1 and date2. For example, JD(TT) = 2450123.7 could be expressed in any of these ways, among others:

date1	date2	
2450123.7	0.0	(JD method)
2451545.0	-1421.3	(J2000 method)
2400000.5	50123.2	(MJD method)
2450123.5	0.2	(date & time method)

The JD method is the most natural and convenient to use in cases where the loss of several decimal digits of resolution is acceptable. The J2000 method is best matched to the way the argument is handled internally and will deliver the optimum resolution. The MJD method and the date & time methods are both good compromises between resolution and convenience.

- 2. The CIO locator s is the difference between the right ascensions of the same point in two systems: the two systems are the GCRS and the CIP,CIO, and the point is the ascending node of the CIP equator. The quantity s remains below 0".1 throughout 1900-2100.
- 3. The series used to compute s is in fact for s + XY/2, where X and Y are the x and y components of the CIP unit vector; this series is more compact than a direct series for s would be. This function requires X and Y to be supplied by the caller, who is responsible for providing values that are consistent with the supplied date.
- 4. The model is consistent with the "P03" precession (Capitaine et al. 2003), adopted by IAU 2006 Resolution 1, 2006, and the IAU 2000A nutation (with P03 adjustments).

- 1. Capitaine, N., Wallace, P.T. & Chapront, J., 2003, Astron. Astrophys. 432, 355.
- McCarthy, D.D., Petit, G. (eds.), 2004, IERS Conventions (2003), IERS Technical Note No. 32, BKG.

iauS06a

iauS06a

$\mathbf{CALL} \ :$

d = iauS06a (date1, date2);

ACTION :

The CIO locator s, positioning the Celestial Intermediate Origin on the equator of the Celestial Intermediate Pole, using the IAU 2006 precession and IAU 2000A nutation models.

GIVEN :

date1	double	TT as a two-part
date2	double	\dots Julian Date (Note 1)

RETURNED (function value) :

double the CIO locator s in radians (Note 2)

NOTES :

1. The TT date date1+date2 is a Julian Date, apportioned in any convenient way between the arguments date1 and date2. For example, JD(TT) = 2450123.7 could be expressed in any of these ways, among others:

date1	date2	
2450123.7	0.0	(JD method)
2451545.0	-1421.3	(J2000 method)
2400000.5	50123.2	(MJD method)
2450123.5	0.2	(date & time method)

The JD method is the most natural and convenient to use in cases where the loss of several decimal digits of resolution is acceptable. The J2000 method is best matched to the way the argument is handled internally and will deliver the optimum resolution. The MJD method and the date & time methods are both good compromises between resolution and convenience.

- 2. The CIO locator s is the difference between the right ascensions of the same point in two systems: the two systems are the GCRS and the CIP,CIO, and the point is the ascending node of the CIP equator. The quantity s remains below 0".1 throughout 1900-2100.
- 3. The series used to compute s is in fact for s + XY/2, where X and Y are the x and y components of the CIP unit vector; this series is more compact than a direct series for s would be. The present function uses the full IAU 2000A nutation model when predicting the CIP position.

- Capitaine, N., Chapront, J., Lambert, S. & Wallace, P., 2003, Astron. Astrophys. 400, 1145-1154.
- 2. Capitaine, N. & Wallace, P.T., 2006, Astron. Astrophys., 450, 855-872.
- McCarthy, D.D., Petit, G. (eds.), 2004, IERS Conventions (2003), IERS Technical Note No. 32, BKG.
- 4. Wallace, P.T. & Capitaine, N., 2006, Astron. Astrophys., 459, 981-985.

iauSp00

TIO locator s'

iauSp00

$\mathbf{CALL} \ :$

d = iauSp00 (date1, date2);

ACTION :

The TIO locator s', positioning the Terrestrial Intermediate Origin on the equator of the Celestial Intermediate Pole.

GIVEN :

date1	double	TT as a two-part
date2	double	\dots Julian Date (Note 1)

RETURNED (function value) :

double the TIO locator s' in radians (Note 2)

NOTES :

1. The TT date date1+date2 is a Julian Date, apportioned in any convenient way between the arguments date1 and date2. For example, JD(TT) = 2450123.7 could be expressed in any of these ways, among others:

date2	
0.0	(JD method)
-1421.3	(J2000 method)
50123.2	(MJD method)
0.2	(date & time method)
	0.0 -1421.3 50123.2

The JD method is the most natural and convenient to use in cases where the loss of several decimal digits of resolution is acceptable. The J2000 method is best matched to the way the argument is handled internally and will deliver the optimum resolution. The MJD method and the date & time methods are both good compromises between resolution and convenience.

2. The TIO locator s' is obtained from polar motion observations by numerical integration, and so is in essence unpredictable. However, it is dominated by a secular drift of about 47μ as per century, which is the approximation evaluated by the present function.

REFERENCE :

McCarthy, D.D., Petit, G. (eds.), 2004, IERS Conventions (2003), IERS Technical Note No. 32, BKG.

iauTr

iauTr

$\mathbf{CALL} \ :$

iauTr (r, rt);

ACTION :

Transpose an r-matrix.

GIVEN :

r double[3][3] r-matrix

RETURNED :

rt double[3][3] transpose

$\mathbf{NOTE} \ :$

It is permissible for ${\tt r}$ and ${\tt rt}$ to be the same array.

CALL :

iauXy06 (date1, date2, &x, &y);

ACTION :

X,Y coordinates of celestial intermediate pole from series based on IAU 2006 precession and IAU 2000A nutation.

GIVEN :

date1	double	TT as a two-part
date2	double	\dots Julian Date (Note 1)

RETURNED :

x, y double CIP X, Y coordinates (Note 2)

NOTES :

1. The TT date date1+date2 is a Julian Date, apportioned in any convenient way between the arguments date1 and date2. For example, JD(TT) = 2450123.7 could be expressed in any of these ways, among others:

date1	date2	
2450123.7	0.0	(JD method)
2451545.0	-1421.3	(J2000 method)
240000.5	50123.2	(MJD method)
2450123.5	0.2	(date & time method)

The JD method is the most natural and convenient to use in cases where the loss of several decimal digits of resolution is acceptable. The J2000 method is best matched to the way the argument is handled internally and will deliver the optimum resolution. The MJD method and the date & time methods are both good compromises between resolution and convenience.

- 2. The X, Y coordinates are those of the unit vector towards the celestial intermediate pole. They represent the combined effects of frame bias, precession and nutation.
- 3. The fundamental arguments used are as adopted in IERS Conventions (2003) and are from Simon *et al.* (1994) and Souchay *et al.* (1999).
- 4. This is an alternative to the angles-based method, via the SOFA function iauFw2xy and as used in iauXys06a for example. The two methods agree at the 1µas level (at present), a negligible amount compared with the intrinsic accuracy of the models. However, it would be unwise to mix the two methods (angles-based and series-based) in a single application.

- 1. Capitaine, N. & Wallace, P.T. & Chapront, J., 2003, Astron. Astrophys., 412, 567.
- 2. Capitaine, N. & Wallace, P.T., 2006, Astron.Astrophys., 450, 855-872.
- McCarthy, D.D., Petit, G. (eds.), 2004, IERS Conventions (2003), IERS Technical Note No. 32, BKG.
- Simon, J.-L., Bretagnon, P., Chapront, J., Chapront-Touzé, M., Francou, G & Laskar J., 1994, Astron.Astrophys., 282, 663-683.
- Souchay, J., Loysel, B., Kinoshita, H., Folgueira, M., 1999, Astron.Astrophys.Supp.Ser. 135, 111.
- 6. Wallace, P.T. & Capitaine, N., 2006, Astron. Astrophys., 459, 981-985.

iauXys00a

iauXys00a

\mathbf{CALL} :

iauXys00a (date1, date2, &x, &y, &s);

ACTION :

For a given TT date, compute the X, Y coordinates of the Celestial Intermediate Pole and the CIO locator s, using the IAU 2000A precession-nutation model.

GIVEN :

date1	double	TT as a two-part
date2	double	\dots Julian Date (Note 1)

RETURNED :

x,y	double	CIP X, Y coordinates (Note 2)
s	d	the CIO locator s (Note 3)

NOTES :

1. The TT date date1+date2 is a Julian Date, apportioned in any convenient way between the arguments date1 and date2. For example, JD(TT) = 2450123.7 could be expressed in any of these ways, among others:

date1	date2	
2450123.7	0.0	(JD method)
2451545.0	-1421.3	(J2000 method)
240000.5	50123.2	(MJD method)
2450123.5	0.2	(date & time method)

The JD method is the most natural and convenient to use in cases where the loss of several decimal digits of resolution is acceptable. The J2000 method is best matched to the way the argument is handled internally and will deliver the optimum resolution. The MJD method and the date & time methods are both good compromises between resolution and convenience.

- 2. The X, Y coordinates are those of the unit vector towards the celestial intermediate pole. They represent the combined effects of frame bias, precession and nutation.
- 3. The CIO locator s (in radians) positions the Celestial Intermediate Origin on the equator of the CIP.
- 4. A faster, but slightly less accurate result (about 1 mas for X, Y), can be obtained by using instead the iauXys00b function.

REFERENCE :

McCarthy, D.D., Petit, G. (eds.), 2004, IERS Conventions (2003), IERS Technical Note No. 32, BKG.

iauXys00b

\mathbf{CALL} :

iauXys00b (date1, date2, &x, &y, &s);

ACTION :

For a given TT date, compute the X, Y coordinates of the Celestial Intermediate Pole and the CIO locator s, using the IAU 2000B precession-nutation model.

GIVEN :

date1	double	TT as a two-part
date2	double	\dots Julian Date (Note 1)

RETURNED :

x,y	double	CIP X, Y coordinates (Note 2)
s	d	the CIO locator s (Note 3)

NOTES :

1. The TT date date1+date2 is a Julian Date, apportioned in any convenient way between the arguments date1 and date2. For example, JD(TT) = 2450123.7 could be expressed in any of these ways, among others:

date1	date2	
2450123.7	0.0	(JD method)
2451545.0	-1421.3	(J2000 method)
2400000.5	50123.2	(MJD method)
2450123.5	0.2	(date & time method)

The JD method is the most natural and convenient to use in cases where the loss of several decimal digits of resolution is acceptable. The J2000 method is best matched to the way the argument is handled internally and will deliver the optimum resolution. The MJD method and the date & time methods are both good compromises between resolution and convenience.

- 2. The X, Y coordinates are those of the unit vector towards the celestial intermediate pole. They represent the combined effects of frame bias, precession and nutation.
- 3. The CIO locator s (in radians) positions the Celestial Intermediate Origin on the equator of the CIP.
- 4. The present function is faster, but slightly less accurate (about 1 mas in X, Y), than the iauXys00a function.

REFERENCE :

McCarthy, D.D., Petit, G. (eds.), 2004, IERS Conventions (2003), IERS Technical Note No. 32, BKG.

iauXys06a

iauXys06a

$\mathbf{CALL} \ :$

iauXys06a (date1, date2, &x, &y, &s);

ACTION :

For a given TT date, compute the X, Y coordinates of the Celestial Intermediate Pole and the CIO locator s, using the IAU 2006 precession and IAU 2000A nutation models.

GIVEN :

date1	double	TT as a two-part
date2	double	Julian Date (Note 1)

RETURNED :

x,y	double	CIP X, Y coordinates (Note 2)
S	d	the CIO locator s (Note 3)

NOTES :

1. The TT date date1+date2 is a Julian Date, apportioned in any convenient way between the arguments date1 and date2. For example, JD(TT) = 2450123.7 could be expressed in any of these ways, among others:

date1	date2	
2450123.7	0.0	(JD method)
2451545.0	-1421.3	(J2000 method)
2400000.5	50123.2	(MJD method)
2450123.5	0.2	(date & time method)

The JD method is the most natural and convenient to use in cases where the loss of several decimal digits of resolution is acceptable. The J2000 method is best matched to the way the argument is handled internally and will deliver the optimum resolution. The MJD method and the date & time methods are both good compromises between resolution and convenience.

- 2. The X, Y coordinates are those of the unit vector towards the celestial intermediate pole. They represent the combined effects of frame bias, precession and nutation.
- 3. The CIO locator s (in radians) positions the Celestial Intermediate Origin on the equator of the CIP.
- 4. Series-based solutions for generating X, Y are also available: see Capitaine & Wallace (2006) and iauXy06.

- 1. Capitaine, N. & Wallace, P.T., 2006, Astron. Astrophys., 450, 855-872.
- 2. Wallace, P.T. & Capitaine, N., 2006, Astron. Astrophys., 459, 981-985.

9 APPENDIX

Interrelationships between IAU 2006/2000A SOFA ANSI C functions

The three diagrams set out SOFA's IAU 2006/2000A procedures and the principal functions that each calls; a few frequently-used utility functions, such as iauBpn2xy and iauFw2m, are omitted in most cases in order to avoid over-complicating the diagram.

The first line of each box gives the name of the ANSI C function. Those functions classed as "canonical" have their names printed in red. Functions that return a value are indicated by an equals sign at the start of the third line, that precedes the quantity being returned. The second line lists the input (given) arguments (green), where all dates are given as either TT or UT (*i.e.* UT1); however, all functions use two argument Julian dates and fraction, either TT or UT1, as indicated. The third and following lines list the output (returned) arguments. All angular quantities are expressed in radians. Usual mathematical symbols have been used to denote the quantities, with matrices given in bold.

Line Comment

- 1. Function name, red implies canonical procedure.
- 2. Input arguments green, separated by commas. Note; all TT and UT (*i.e.* UT1) arguments occupy two arguments.
- 3. Output arguments, separated by commas. In the case of functions that returns a function value, then the returned quantity is preceded by an equals (=) sign.

Quantities returned by canonical functions

- 1. Precession angles γ , ϕ , ψ , which include frame bias.
- 2. Bias, precession, and bias-precession matrices, **B**, **P**, **PB**.
- 3. Mean obliquity of date, ε_{A} .
- 4. Nutation in longitude and obliquity, $\Delta \psi$, $\Delta \varepsilon$.
- 5. Earth rotation angle, θ .
- 6. Greenwich mean sidereal time, GMST.
- 7. Locators of the CIO (s) and TIO (s').
- 8. Series evaluations for (X, Y) of the CIP.
- 9. Fundamental arguments, $l, l', F, D, \Omega, \lambda_{Me}, \lambda_V, \lambda_E, \lambda_{Ma}, \lambda_{Ju}, \lambda_{Sa}, \lambda_{Ur}, \lambda_{Ne}$, and p_A from IERS Conventions 2003. None of these functions appear in the charts.
- 10. Equinox based precession angles; ε_{0} , ψ_{A} , ω_{A} , P_{A} , Q_{A} , π_{A} , Π_{A} , χ_{A} , z_{A} , ζ_{A} , θ_{A} , p_{A} , γ_{J} , φ_{J} , ψ_{J} . Angles are relative to the J2000.0 dynamical system and thus are without frame bias.

Other quantities returned

- 11. (X, Y) of the CIP is calculated using bias, precession and nutation angles, SOFA's chosen method, with the sole exception of iauXy06.
- 12. Nutation matrix N.
- 13. GCRS to equinox and equator of date: bias, precession and nutation matrix NPB.
- 14. GCRS to Celestial Intermediate Reference System: matrix C.
- 15. Polar motion matrix, including s' W.
- 16. GCRS to ITRS matrix Q^{-1} .
- 17. Greenwich apparent sidereal time, GAST.
- 18. Equation of the equinoxes, EE.
- 19. Equation of the origins, EO.
- 20. Equinox precession angles, $\zeta_{\rm B}$, $z_{\rm B}$, $\theta_{\rm B}$, including frame bias.

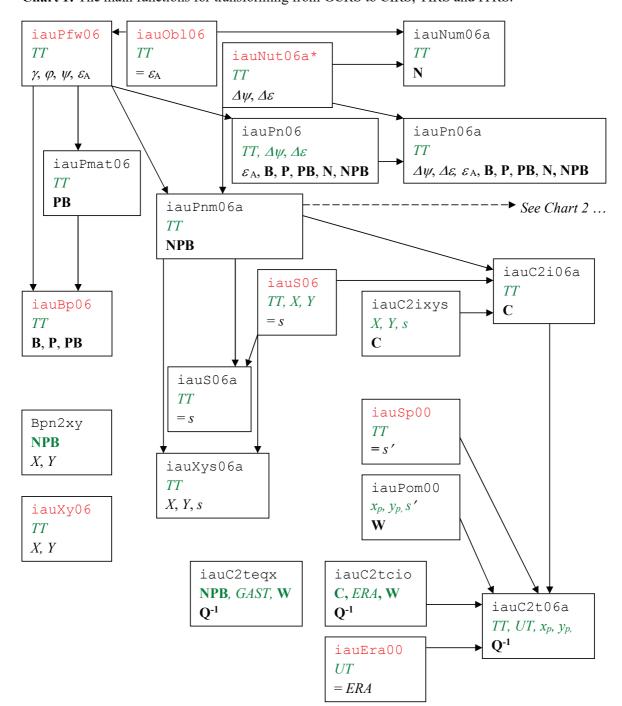


Chart 1: The main functions for transforming from GCRS to CIRS, TIRS and ITRS.

IAU 2006/2000A SOFA ANSI C FUNCTIONS

* Note: iauNut06A calls iauNut00A.

IAU 2006/2000A SOFA ANSI C FUNCTIONS

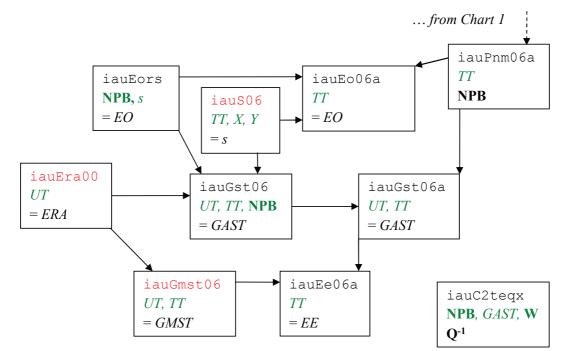
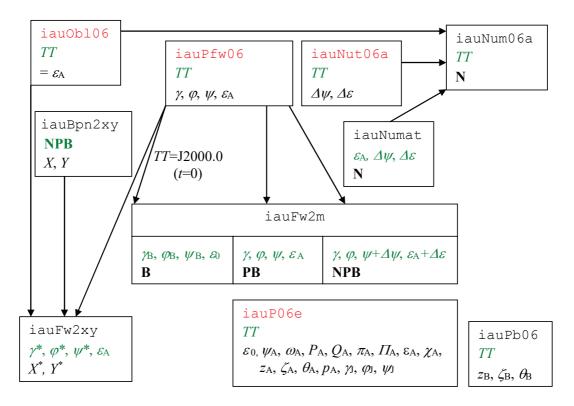


Chart 2: Equinox based functions for calculating GAST and related quantities.

Chart 3: Functions for bias, precession and nutation; not all are shown in Chart 1.



* The arguments supplied by the user may be any of the three sets given for iauFw2m.

IAU 2006/2000A SOFA ANSI C FUNCTIONS

NOTES

Equinox based

 $[ITRS] = W R_3(GAST) NPB [GCRS]$

CIO based

 $[ITRS] = \mathbf{W} \mathbf{R}_3(\theta) \mathbf{C} [GCRS]$ $= \mathbf{Q}^{-1}[GCRS]$

Symbol	Quantity	Rotation from / to		
Equinox b	ased			
В	Bias	ICRS to mean equator and equinox of J2000.0.	$GCRS \rightarrow J2000$	
Р	Precession	J2000.0 to mean equator and equinox of date.	$J2000 \rightarrow mean of date$	
N	Nutation	Mean equator of date to true equator and equinox of date.	mean of date \rightarrow true of date (EES)	
R ₃ (GAST)	Greenwich apparent sidereal time	True equator and equinox of date to the Terrestrial Intermediate Reference System.	EES (true of date) \rightarrow TIRS	
NPB			$GCRS \rightarrow true of date$	
CIO based				
С	Bias, precession- nutation	GCRS to Celestial Intermediate Reference System (true equator of date).	$GCRS \rightarrow CIRS$	
R ₃ (<i>θ</i>)	Earth rotation angle	CIRS to the Terrestrial Intermediate Reference System.	$CIRS \rightarrow TIRS$	
Q-1 Q		GCRS to the International Terrestrial Reference System.	$\begin{array}{c} \text{GCRS} \rightarrow \text{ITRS} \\ \text{ITRS} \rightarrow \text{GCRS} \end{array}$	
Terrestrial				
W	Polar motion:	TIRS to the International Terrestrial Reference System; includes $R_3(s')$.	$TIRS \rightarrow ITRS$	